CCH/CCDPH COVID-19 Vaccination Program & Contact Tracing Update

Cook County Health & Hospitals Committee Meeting July 23, 2021

Presenters:

- Israel Rocha, Jr., CEO Cook County Health
- Kiran Joshi, MD, MPH, Senior Medical Officer & Co-Lead, Cook County Department of Public Health
- Rachel Rubin, MD, MPH, Senior Medical Officer & Co-Lead, Cook County Department of Public Health





CCH Community Vaccination Program





Mass Vaccination and Priority Site Important Updates

- Cook County Health is evolving its strategy to redeploy resources to support hyperlocal, community-based vaccination initiatives.
- Specific focus will continue to be placed on the municipalities where vaccine uptake remains low. These communities, primarily in the south and west suburbs, are receiving additional resources through a variety of tactics to address vaccine hesitancy and increase vaccine access.
- Mobile and pop-up events, in-home vaccinations, and collaboration with community-based organizations, faith-based organizations and schools will continue, as well as additional efforts like door-to-door outreach with FEMA volunteers, incentives and transportation assistance.
- As demand for vaccinations wanes locally and across the country, CCH has sunset our three remaining mass vaccination sites this week.
- Clap-out events were held on Wednesday, July 21 at Forest Park and Des Plaines and on Thursday, July 22 at Matteson to celebrate the mass sites' achievements and to thank all of the staff, including CCH and Illinois National Guard, who supported the sites.
- Cook County Health continues to offer COVID-19 vaccinations at all of its community health centers and hospitals to any individual age 12 and older. There is no cost to be vaccinated. Walk-ins are welcome at all locations between 8:30 am 4:00 pm Monday through Friday. For complete details or to make an appointment call 833-308-1988 or visit MyShotCookCounty.com.





Community Vaccination Program *Important Updates*

COVID-19 Case Counts

CCDPH continues to monitor cases closely in suburban Cook County. Suburban Cook County has seen a increase in case counts, week over week, with a 94 rolling 7-day average, an increase from 62 the previous week and 36 two weeks prior.
 CCDPH is in regular contact with CDPH and IDPH to discuss cases and potential mitigation strategies should the trends indicate the need.

Date	Cases Reported
7/12	68
7/13	79
7/14	79
7/15	78
7/16	141
7/17	123
7/18	89
7-Day Average	94
Prev 7-Day Avg.	62





CCH Vaccine Strategy Points of Distribution (PODs)

CCH has developed a multi-pronged approach to vaccine administration to expand capacity, ensure an equitable distribution of vaccine in vulnerable communities and to help safely restore critical public services to the community.

POD Type	Definitions	Location(s)
CCH Mega PODs	Open to the general public who meet current eligibility criteria. By appointment or walk-in. Scheduling done through vaccine.cookcountyil.gov or 1-833-308-1988 M-F 7AM – 7PM	Des PlainesForest ParkMatteson
CCH PODs	As previously indicated, CCH has transitioned its community health centers to a pre-COVID state to ensure CCH patients are able to see their physicians in a timely fashion. Vaccines are being provided to CCH patients daily. Those sites indicated with an * remain open to CCH patients and the general public who meet current eligibility. Morton East is serving as both a targeted POD as well as a CCH POD. By appointment and/or walk-in depending on site. Scheduling for these sites is done through vaccine.cookcountyil.gov or 1-833-308-1988 M-F 7AM – 10PM and Saturdays 8AM-10PM.	 Suburban Locations: Arlington Heights Health Center Blue Island Health Center Cottage Grove Health Center Morton East High School – Cicero * North Riverside Health Center* Robbins Health Center Chicago Locations: Austin Health Center Dr. Jorge Prieto Health Center Englewood Health Center Logan Square Health Center Provident Hospital Ruth M. Rothstein CORE Center Stroger Hospital





CCH Vaccine Strategy Points of Distribution (PODs) – continued

POD Type	Definitions	Location(s)
Targeted PODs	Open initially to a specific eligible population (i.e. educators, police, etc.) within a geographic region. May have capacity to expand to other priority populations or eligible community members in same geographic area. Scheduling handled by each facility.	 Thornton Fractional South – Lansing Morton East High School – Cicero West Leyden High School - Northlake Thornton Township High School - Harvey
Partner PODs	CCDPH has distributed vaccine* to more than 150 partner locations consisting of Jewel-Osco, Walgreens, Marianos, FQHCs, hospitals. Scheduling is done by each partner organization. *Since December, 2020. Distribution can be one-time events or ongoing	 New Trier H.S. – Northfield Jewel-Osco (20 locations) Walgreens (40 locations) Mariano's (15 locations) FQHCs (15 locations) Hospitals – includes LTACs (19) Others (65)
Pop-Up PODs/Mobile Efforts	Short-term, hyper-targeted efforts to reach vulnerable communities	 Sites/Events to date: 276 (includes group homes, senior centers, long term care facilities, homeless shelters, workplaces)





Shots in Arms – as of 7/16/21

Vaccine Administered (1st & 2nd doses) at Mega & Targeted PODs

CCH Chicago PODs*	Total	CCH Suburban PODs**	Total
Austin Health Center	5,172	Arlington Heights Health Center	36,928
Dr. Jorge Prieto Health Center	3,936	Blue Island Health Center	13,799
Englewood Health Center	5,135	Cottage Grove Health Center	9,654
Logan Square Health Center	4,839	North Riverside Health Center	30,460
Sengstacke Health Center	14,286	Robbins Health Center	10,284
Ruth M. Rothstein CORE Center	9,927		
Stroger Hospital	16,662		
TOTAL	59,957	TOTAL	101,125

^{*} Vaccine Distributed to CCH by the Chicago Department of Public Health. City sites began later than suburban sites thus the lag in shots administered.





^{**} Vaccine Distributed to CCH by the Cook County Department of Public Health

Shots in Arms – as of 7/16/21

Vaccine Administered (1st & 2nd doses) at Mega & Targeted PODs

Mega PODs	Total	Targeted PODs	Total
Tinley Park Convention Center (consolidated effective 5/28)	135,829	Thornton Fractional South HS	23,982
Triton College (consolidated effective 5/28)	60,477	Morton East Health Center	21,164
South Suburban College (consolidated effective 5/28)	71,828	West Leyden	5,568
Des Plaines	184,111	Thornton Township HS (opened 5/25)	716
Forest Park	137,468	Summit Priority POD (opened 5/25)	7,449
Matteson (opened 4/14)	34,558		
TOTAL	624,271	TOTAL	58,879





Shots in Arms – as of 7/16/21

Vaccine Administered (1st & 2nd doses) to Specific Populations

Population	Total Doses (1 st & 2nd)	Unique Individuals
Cook County Health Employees & Contractors	11,705	5,997
Dept. of Corrections and JTDC Employees & Contractors	4,497	2,322
Cermak Health Services Patients	7,860	4,659
Cook County Government Employees* (excluding CCH)	734	502
TOTAL	24,796	13,480





CCDPH Vaccine Initiatives





Vaccination Data –

CCDPH Suburban Cook County Jurisdiction

As of July 19, 2021:



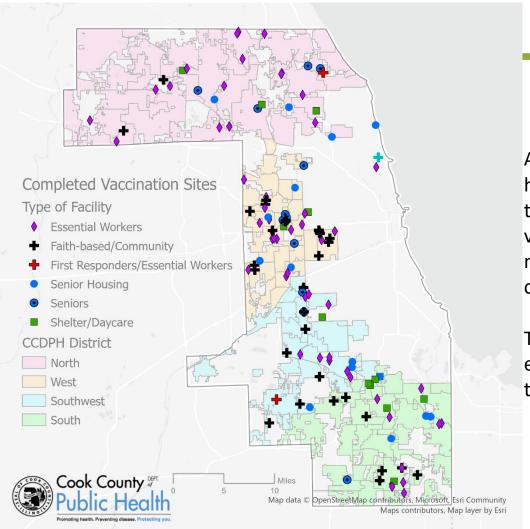








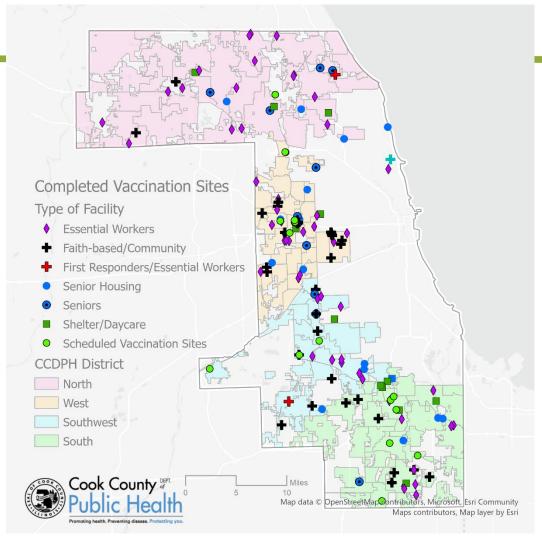
Completed CCDPH Mobile Vaccination Events as of 7/16/21



As of 7/16/21, CCDPH has provided more than 40,800 doses of vaccine through 336 mobile vaccination clinic events.

There are 20 additional events scheduled through August.

CCDPH Mobile Vaccination Events with Upcoming Events as of 7/16/21





Concentrating effortsCommunities with lowest rates

- CCDPH Hyperlocal Strategy Team
 - Multi-disciplinary clinical, community engagement, communications, etc.
 - CCDPH and CCH working in collaboration
 - Outreach to bring vaccines to where people are – community events, faith-based, schools, workplaces, etc.

Municipality \$	COVID- 19 Cases	Rate per 100,000	Recent Percent Change in Cases	Percent of Population with at Least One COVID- 19 Vaccine Dose	Percent of Population with Complete COVID- 19 Vaccine Series
Dixmoor	227	6229		17.1	13
Ford Heights	168	6080		19.9	14.8
Riverdale	1136	8384		26.9	20.4
Burnham	510	12126		27.6	21.4
Sauk Village	871	8291		29.6	22.6
Harvey	2575	10185	62	32.4	24.2
Phoenix	162	8248		36.1	27
Markham	1239	9906		36.8	28





Addressing hesitancy *Information and incentives*







Incentives:

- Great America Tickets
- Food Basket Vouchers
- School backpack giveaways
- Lottery ticket giveaways







YouTube channel Video Testimonials





https://www.youtube.com/channel/UCNHPX8-075RHJkdg9DtuGdw





Delta Variant

- "Variant of Concern" evidence that the variant may be more transmissible, more severe, or less responsive to vaccine or treatments. (CDC)
 - Current evidence more transmissible, potentially more severe
- The Delta variant made up about 20% of all infections in the US at the end of June.
- As of week of July 12, Delta has become the dominant variant in the US 52% of all cases
- 99% of COVID deaths in the US are in unvaccinated people
- In IL and SCC still a small number of cases
 - approximately 2% of the variants identified in the state.
 - Growing, particularly downstate
- Vaccination remains key to fighting COVID-19 including all variants





CCDPH Response Activities Data as of 6/30/21

•	171,880	Binax tests allocated
•	38,800+	Doses provided at 294 mobile clinics throughout SCC
•	31,777	inquiries from the public responded to
•	2,042	Homebound vaccinations completed
•	661	food establishment and workplace complaints responded to
•	437	schools and childcare facilities provided with ongoing technical assistance & support
•	297	order violation investigations completed
•	220+	congregate settings provided with ongoing technical assistance & support



CCDPH Contact Tracing Initiative





Contact Tracing Initiative Update Data

Staffing

- The Contact Tracing Initiative (CTI) includes 170 contact tracers and 53 case investigators
- CTI includes more than 50 bilingual staff speaking eight different languages.

COVID-19 Positive Case Outreach Metrics

- 1,753 cases
 - Outreach to 1,576or ~90%
 - Interviewed 994 or ~57%

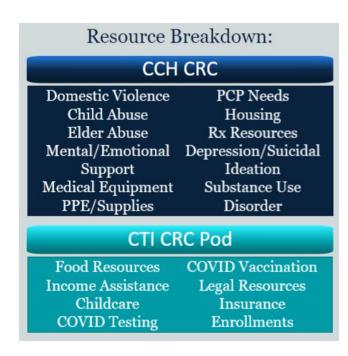
Close Contact Outreach

- 870 actionable close contacts
 - Outreach to 829 or 95%
 - Interviewed 700 or 81%

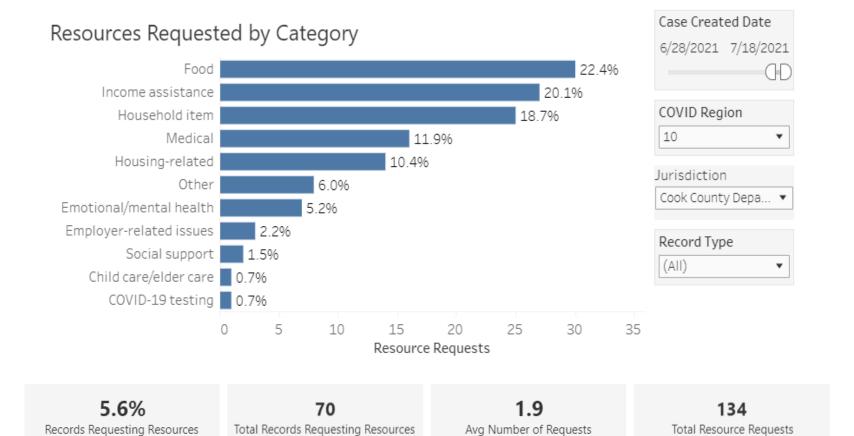


Data: June 2021

CTI Care Resource Coordination



 CTI CRC pod launched 6/28 is handling ~60% of referrals with needs often met and case closed the same day

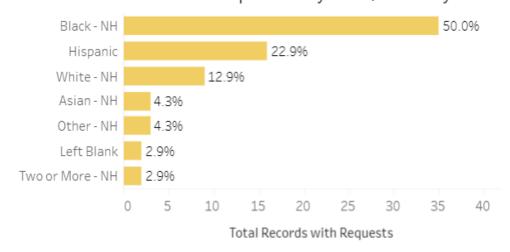




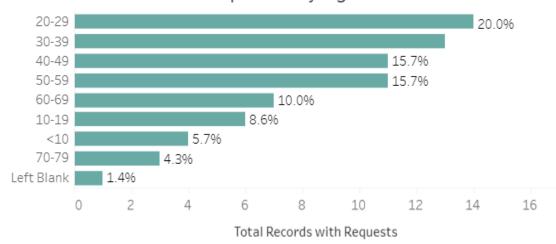


Care Resource Coordination: Demographic Data

Records with Resources Requested by Race/Ethnicity



Records with Resources Requested by Age



Records with Resources Requested by Sex





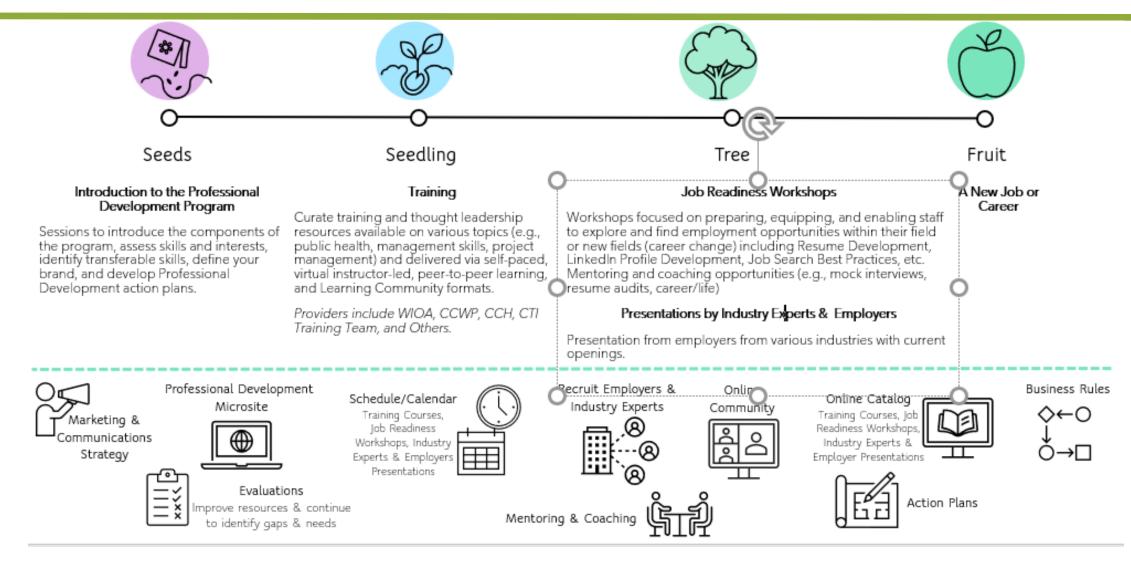


Care Resource Coordination: *Next Steps*

- 1. Increase number of resources handled by the CTI CRC Pod
 - a) Move resources over from the CCH Care Coordination Team
 - b) Ex. Mental/Emotional resources
 - i. Why? To address more expeditiously through CTI's streamlined process
- 2. In partnership with Slalom, continue efforts to capture the most accurate CRC data through frequent updates to Salesforce and Tableau
- 3. Continue to build out resource database and strengthen CTI relationships with CBOs



CTI Professional Development: Prepare, Equip, & Empower



Thank you



