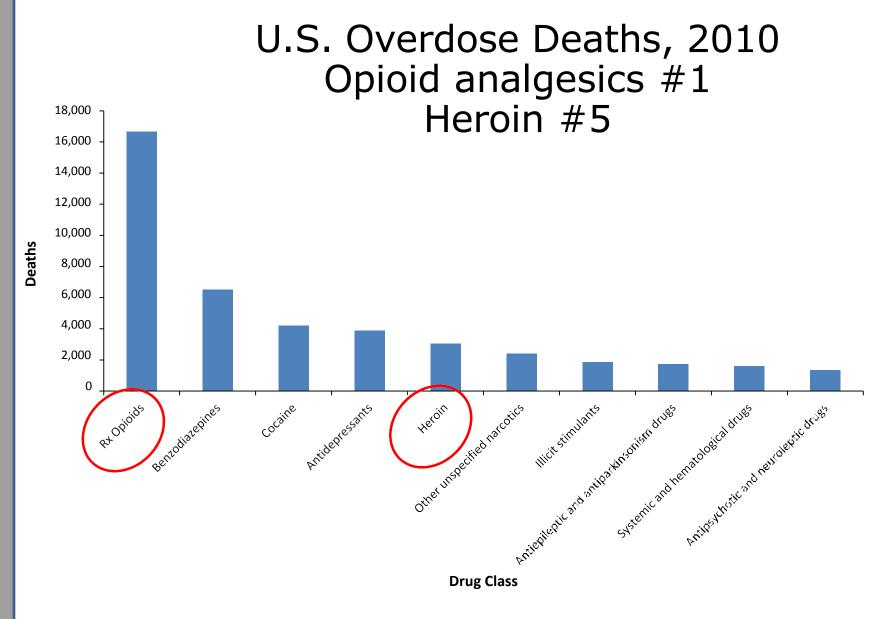
Patterns of Heroin and Other Substance Use in Youth and Young Adults in Suburban Cook County

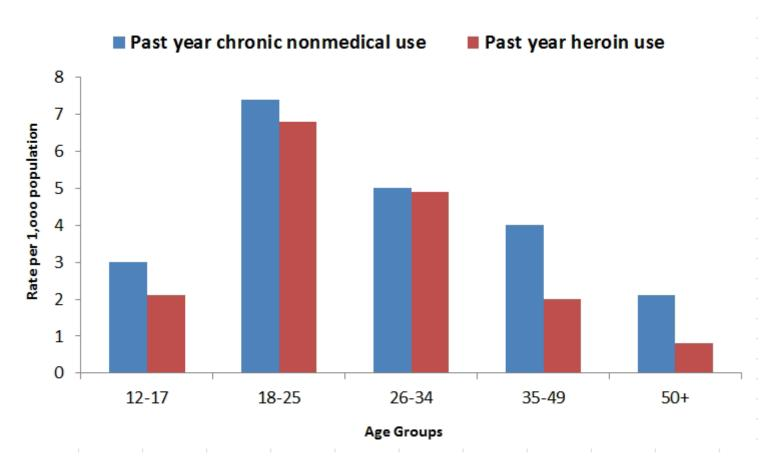
Cook County Board Of Commissioners
April 2015





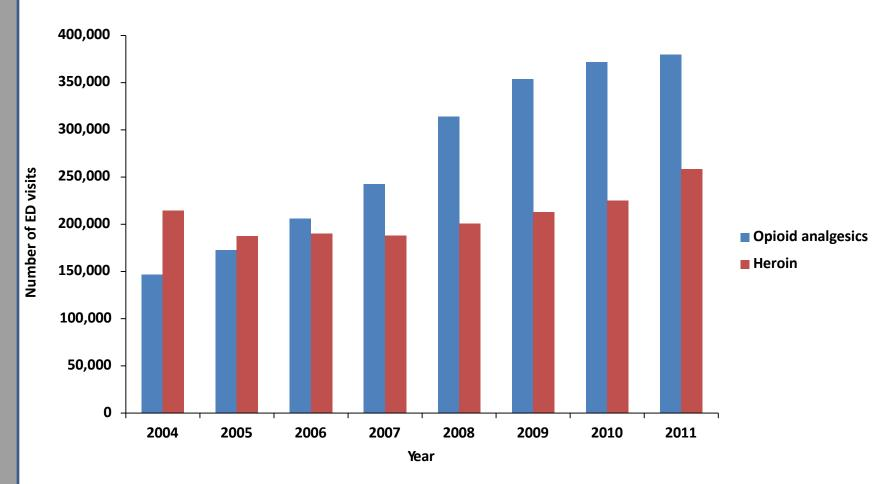
Jones CM et al Pharmaceutical overdose deaths, United States, 2010. JAMA 2013 and CDC/NCHS NVSS MCOD 2010

US:18-25 year olds have highest rates of chronic nonmedical use of opioid analgesics and heroin use



Jones CM. Frequency of prescription pain releiver nonmedical use, 2002-2003 and 2009-2010. Arch Intern Med. 2012 Sep 10;172(16):1265-7; SAMHSA NSDUH Public Use File 2011

U.S: Increasing number of Emergency Department (ED) visits due to nonmedical use of opioid analgesics and use of heroin



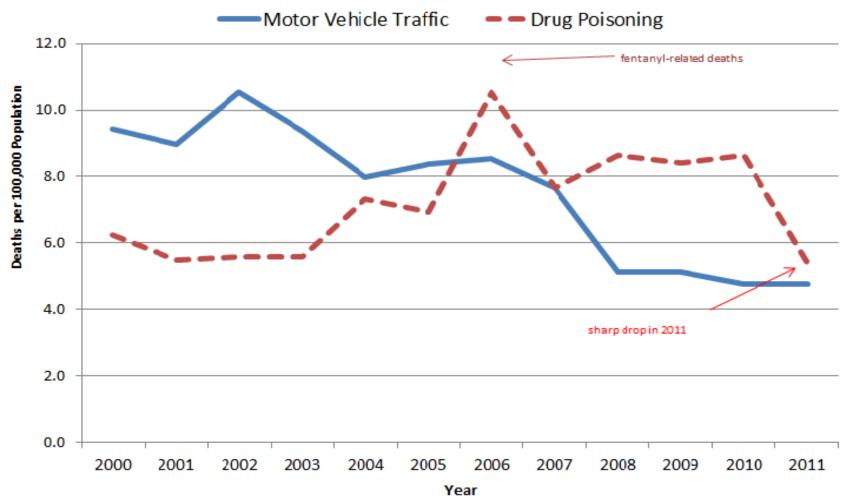
SAMHSA DAWN ED Public Use Files 2004-2011

Cook County Department of Public Health

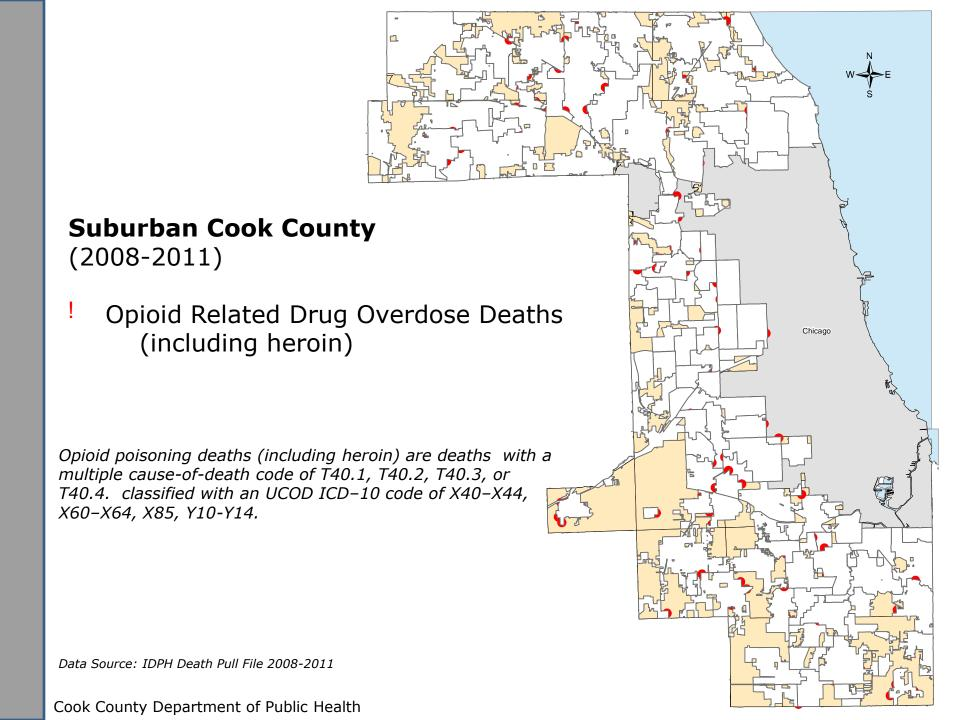
SUBURBAN COOK COUNTY HEROIN AND SUBSTANCE USE PATTERNS AND TRENDS

(All) Drug poisoning is the leading cause of injury death in suburban Cook County.

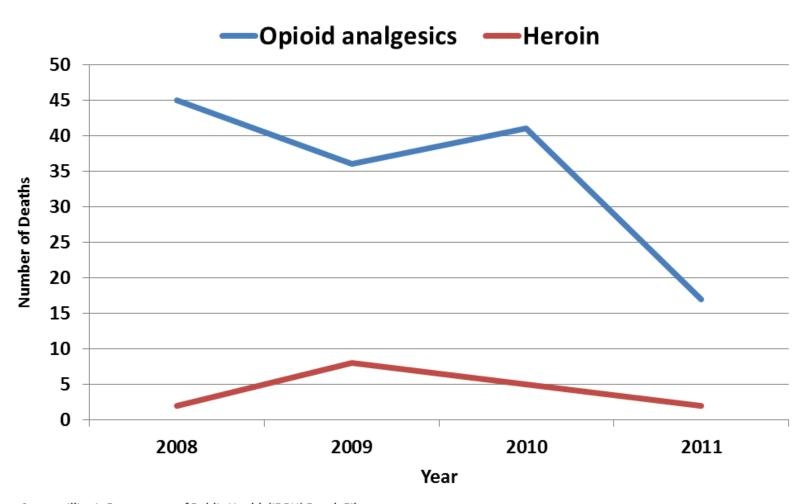
SCC: Trends in Mortality: Drug Overdose vs. Motor Vehicle



Source: Illinois Department of Public Health (IDPH) Death File



SCC TREND IN OVERDOSE DEATHS: Opioid and Heroin Deaths: 2008-2011



Source: Illinois Department of Public Health (IDPH) Death File

Suburban Cook County Opiate and Heroin Mortality

	20082011			
Cause of Death	2008	2009	2010	2011
Drug Poisoning/Overdose	216	210	216	135
Opiate Related (including Heroin)		44	46	19
Heroin Related	<5	8	5	<5

2008-2011 Data Combined

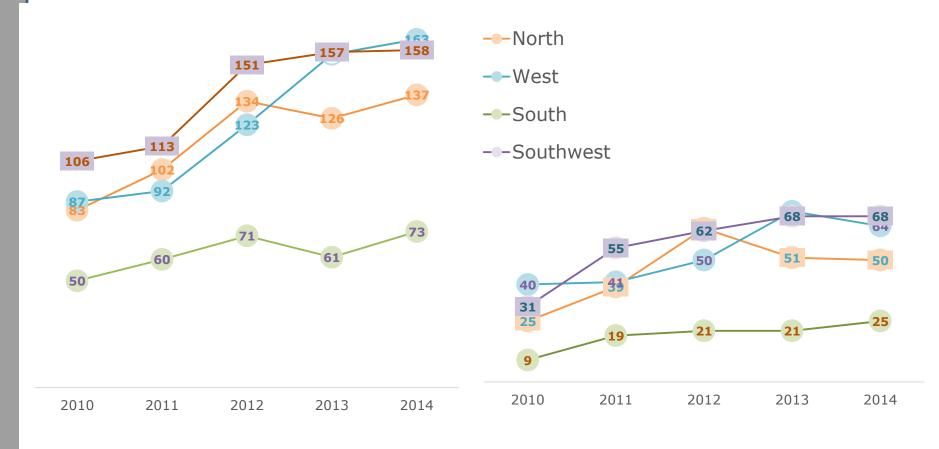
District	NORTH	41	Gender	Female	49
	SOUTH	27		Male	99
	SWEST	31			
	WEST	38	Age Groups	15-19 yrs	5
	OTHER	11		20-29 yrs	23
				30-39 yrs	43
Data Source: IDPH Death Pull File 2008-2011				40-49 yrs	38
				50-59 yrs	36

Cook County Department of Public Health

Suburban Cook County Trend in Heroin-related ER Visit Chief Complaint by Region: 2010-2014

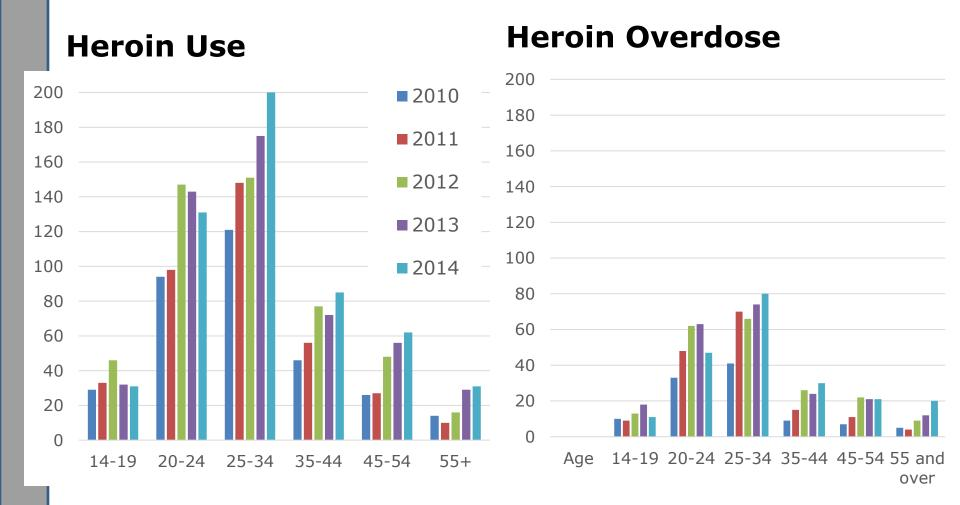
Heroin Use

Heroin Overdose



Emergency Room Chief Complaint

Visits by Age Group and Year 2010-2014

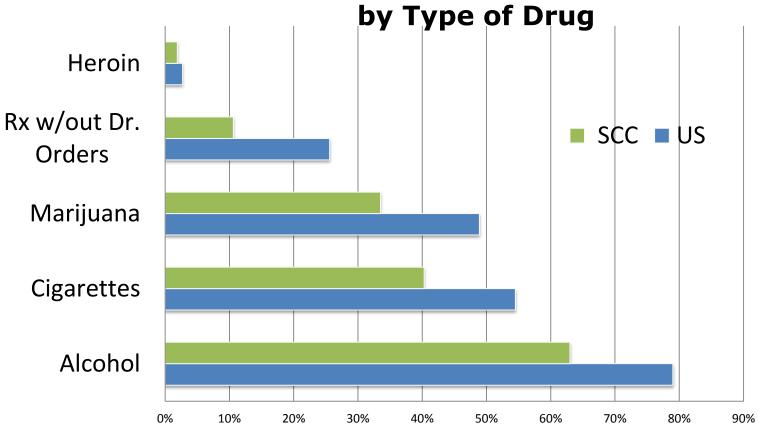


Source: CCDPH Syndromic Surveillance System (ESSENCE)

Cook County Department of Public Health

Suburban Cook County Youth Risk Behavior Survey 2010:





Source: Youth Risk Behavior Survey, SCC-2010, US, 2011

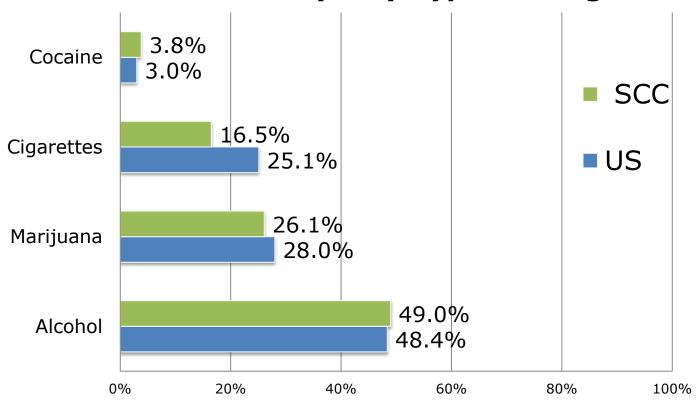
Illinois Youth Survey 2012 Suburban Cook County Schools* Use in Past Year

Substance Used	8th	10th	12th	
	Grade	Grade	Grade	
Alcohol	36%	54%	69%	
Cigarettes	8%	12%	21%	
Marijuana	12%	28%	41%	
Any Illicit Drugs				
(excluding marijuana)	2%	4%	9%	
Heroin	1%	1%	1%	
Any Prescription Drugs	3%	5%	9%	
Prescription Painkillers	1%	3%	5%	
Over-the-Counter Drugs	3%	3%	4%	

Source: Illinois Youth Survey, 2012

*School participating: N=110

Suburban Cook County Youth Risk Behavior Survey 2010: Proportion of 12th Graders Used in Past 30 Days by Type of Drug



Youth Risk Behavior Survey, SCC-2010, US--2011

Summary

- Drug overdose deaths are a leading cause of injury deaths
- Majority of overdose deaths are opioid related including heroin
- Since 2008 increased number of ED visits related to heroin use and overdose
- Youth age 18-25 years, males at highest risk
- Associated risk of heroin use among non-medical users of opioid prescription drugs
- High prevalence of alcohol and other drugs in school aged youth may impact later patterns of illicit drug use including heroin
- Small but consistent pattern of prescription drugs use reported among school aged youth