
#### What Science tells us about addiction

Timothy P. Condon, Ph.D.
Chief Science Advisor, TASC
Research Professor
Center on Alcoholism, Substance Abuse and Addictions University
of New Mexico at Albuquerque

Cook County Board Public Hearing
April 29,2015

## Advances in Science Have Revolutionized Our Way of Life... And Our Fundamental Views of Drug Abuse and Addiction

### Then...

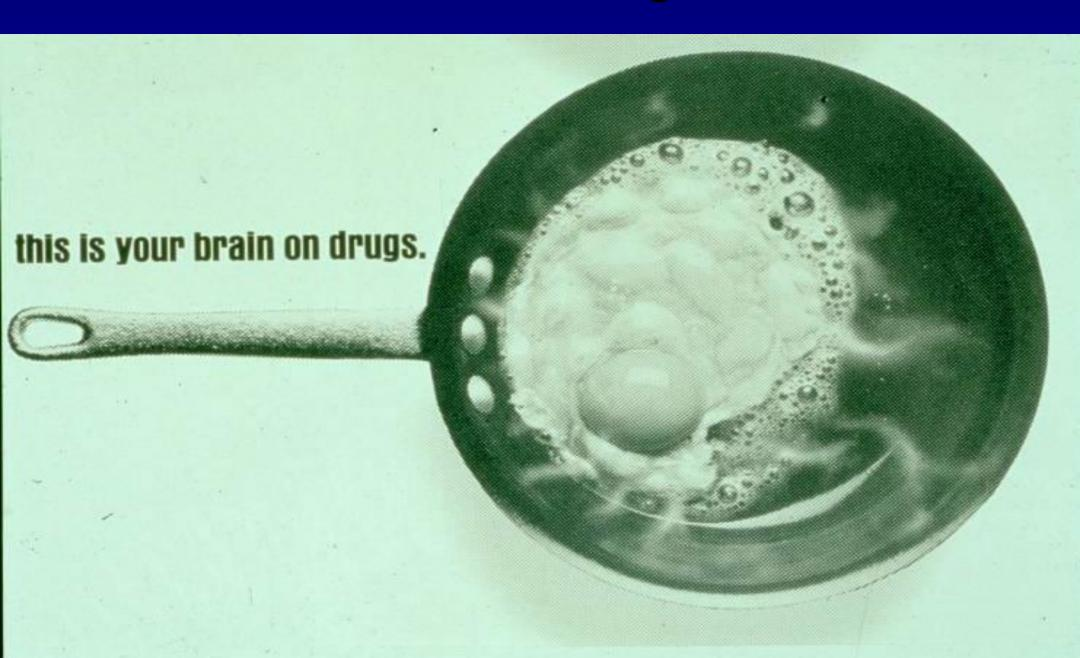


Replacing a bad tube meant checking among ENIAC's 19,000 possibilities.

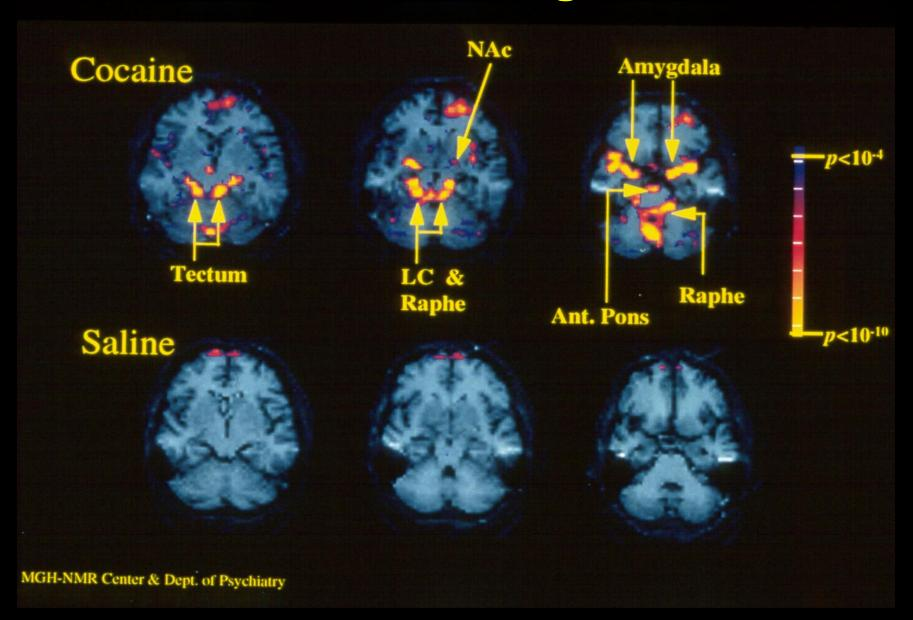
### And Now



### **Your Brain on Drugs - Then**



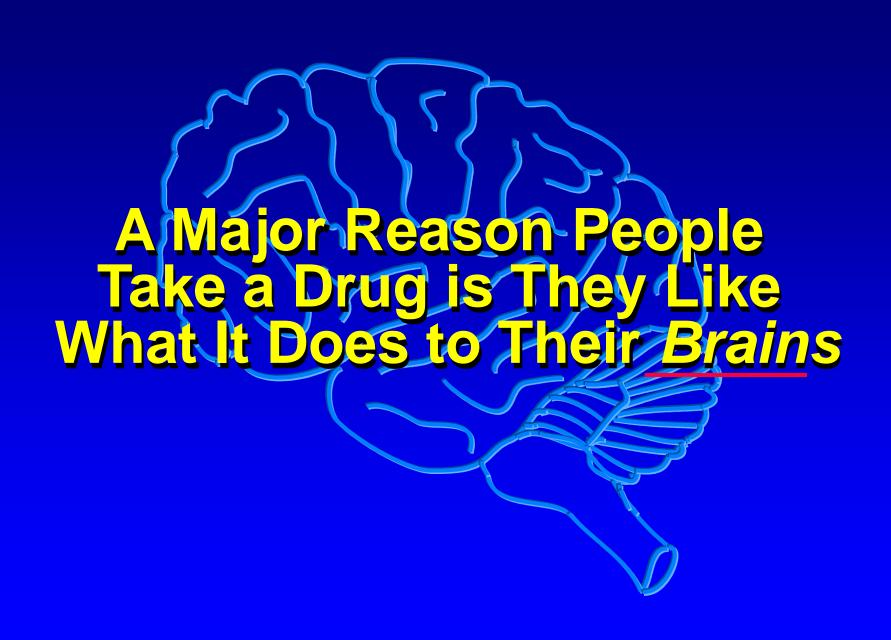
### Your Brain on Drugs – Now



### What have we learned?

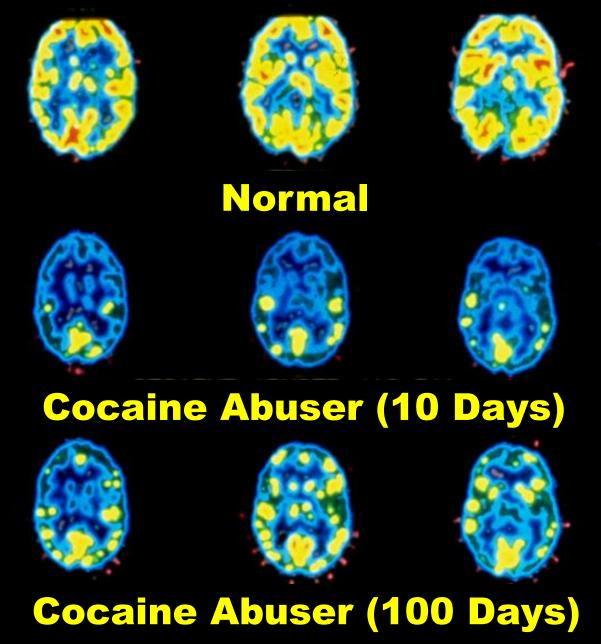
### Drug Abuse Is A Preventable Behavior Drug Addiction Is A Treatable Disease

Partnership for a Drug Free America



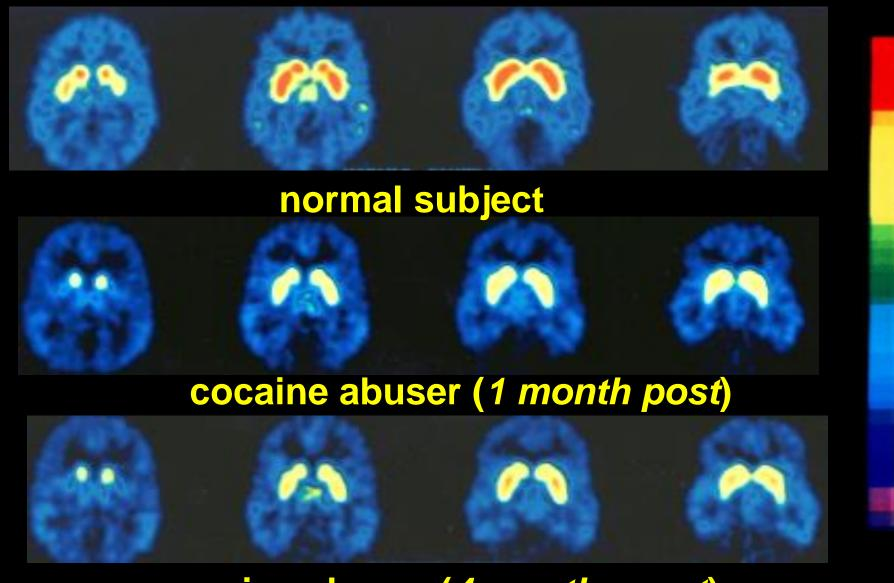
### Science Has Generated A Lot of Evidence Showing That...

Prolonged Drug Use Changes the Brain In Fundamental and Long-Lasting Ways



Sources: Volkow, et al., Synapse, 11:184-190, 1992 & Volkow, et al., Synapse, 14:169-177, 1993

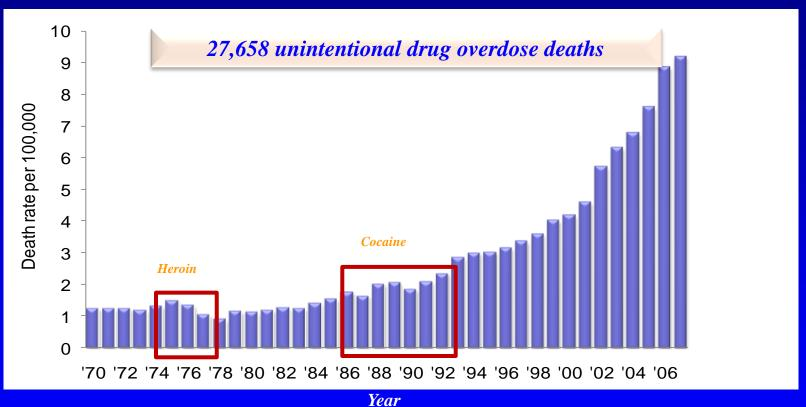
### **Effect of Cocaine Abuse on Dopamine D2 Receptors**



cocaine abuser (4 months post)



#### Unintentional Drug Overdose Deaths United States, 1970–2007



### Rates of Opioid Overdose Deaths and Sales, 1999-2010

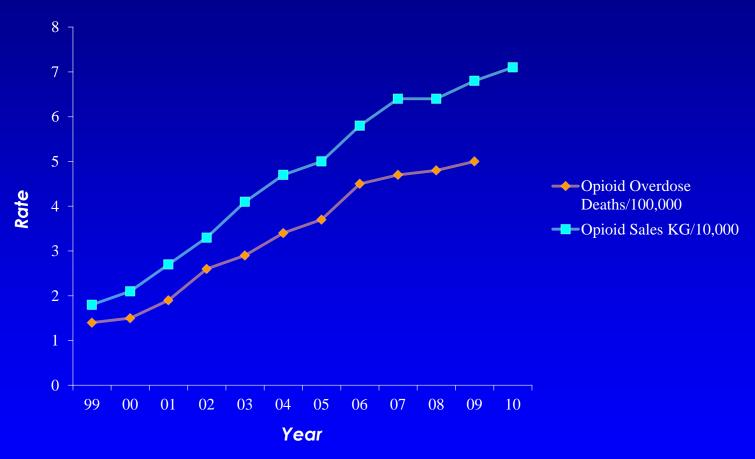
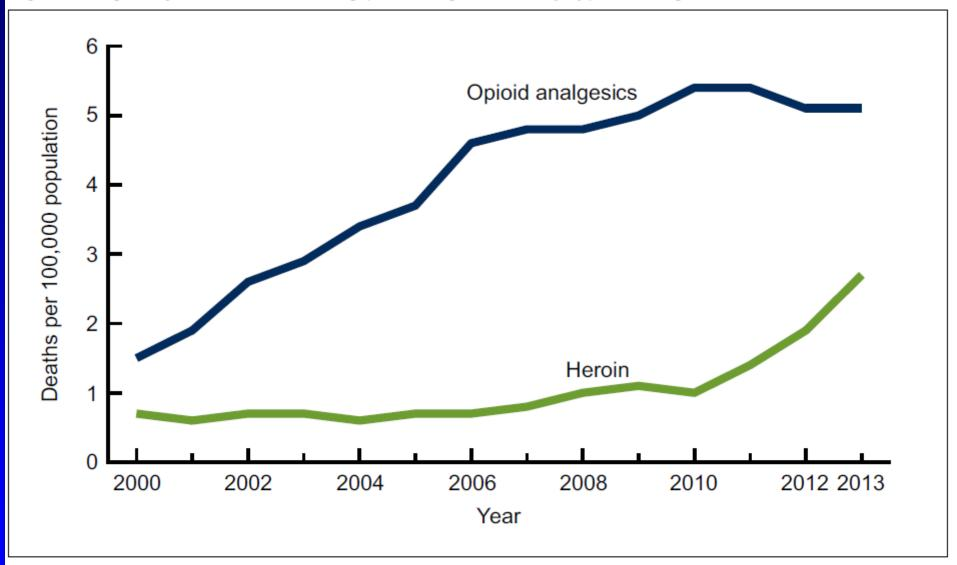
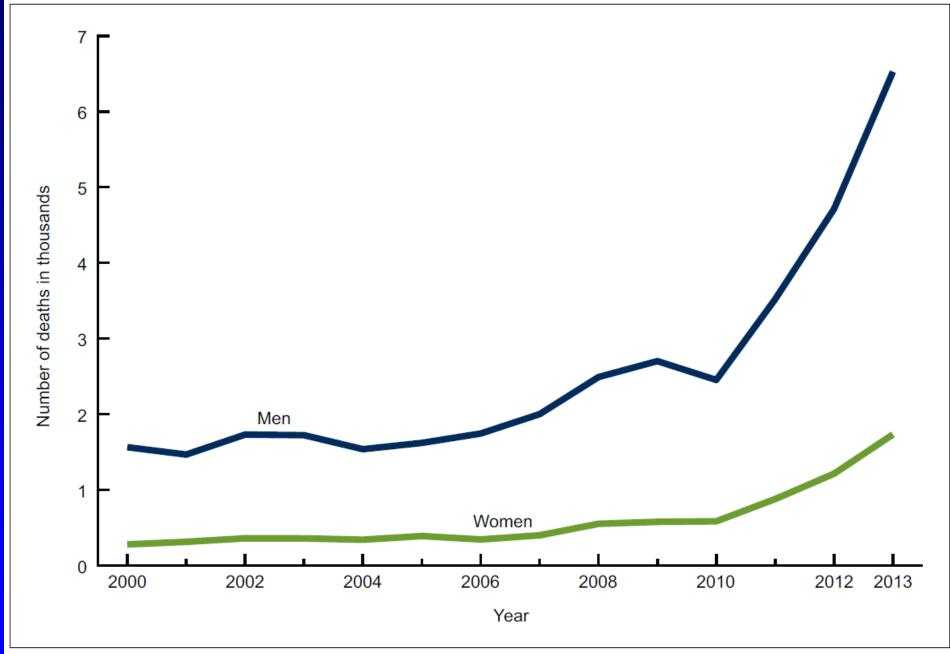


Figure 1. Age-adjusted rates for drug-poisoning deaths, by type of drug: United States, 2000–2013



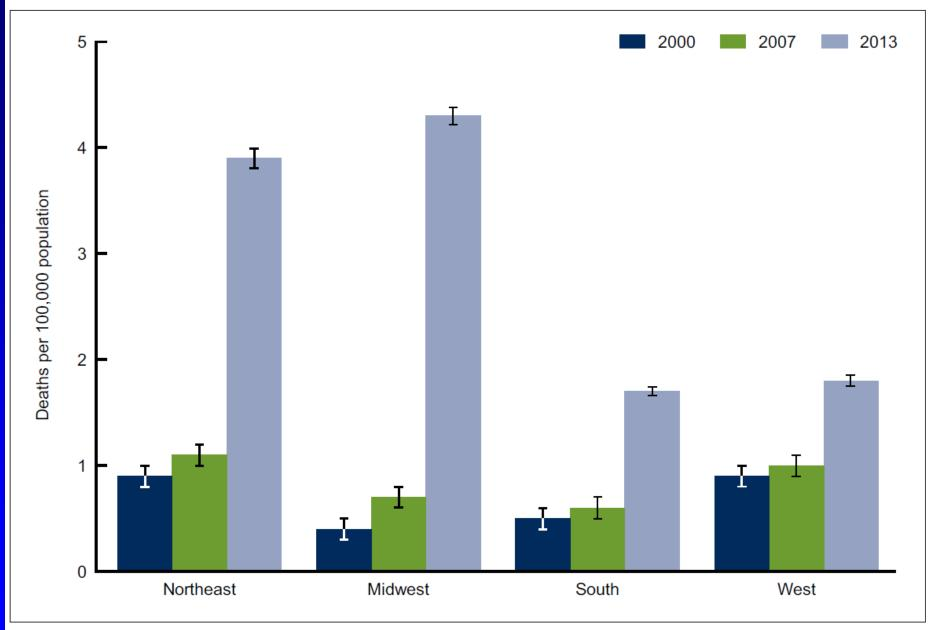
NOTES: The number of drug-poisoning deaths in 2013 was 43,982, the number of drug-poisoning deaths involving opioid analgesics was 16,235, and the number of drug-poisoning deaths involving heroin was 8,257. A small subset of 1,342 deaths involved both opioid analgesics and heroin. Deaths involving both opioid analgesics and heroin are included in both the rate of deaths involving opioid analgesics and the rate of deaths involving heroin. Access data table for Figure 1 at: <a href="http://www.cdc.gov/nchs/data/databriefs/db190\_table.pdf#1">http://www.cdc.gov/nchs/data/databriefs/db190\_table.pdf#1</a>.

Figure 2. Number of drug-poisoning deaths involving heroin, by sex: United States, 2000–2013



NOTE: Access data table for Figure 2 at: <a href="http://www.cdc.gov/nchs/data/databriefs/db190\_table.pdf#2">http://www.cdc.gov/nchs/data/databriefs/db190\_table.pdf#2</a>. SOURCE: CDC/NCHS, National Vital Statistics System, Mortality.

Figure 5. Age-adjusted rates for drug-poisoning deaths involving heroin, by census region: United States, 2000, 2007, and 2013

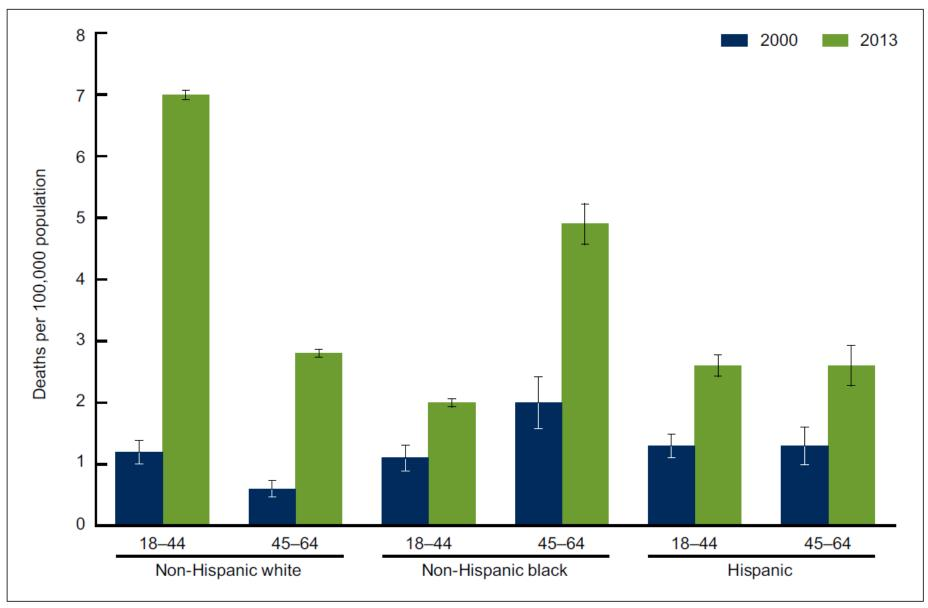


I 95% confidence interval.

NOTE: Access data table for Figure 5 at: http://www.cdc.gov/nchs/data/databriefs/db190\_table.pdf#5.

SOURCE: CDC/NCHS, National Vital Statistics System, Mortality.


Figure 4. Rates for drug-poisoning deaths involving heroin, by selected age and race and ethnicity groups: United States, 2000 and 2013



NOTES: Deaths for Hispanic persons are underreported by about 5%. See "Deaths: Final Data for 2010." Access data table for Figure 4 at: http://www.cdc.gov/nchs/data/databriefs/db190\_table.pdf#4.

SOURCE: CDC/NCHS, National Vital Statistics System, Mortality.

### We Have a Variety of Effective Treatment Options in the Clinical Toolbox



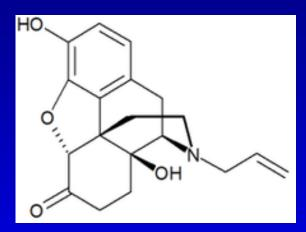
### SAMHSA Opioid Overdose TOOLKIT

Facts for Community Members
Five Essential Steps for First Reponders
Information for Prescribers
Safety Advice for Patients & Family Members
Recovering from Opioid Overdose





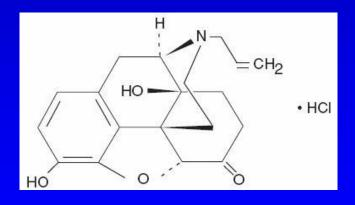
#### **NALOXONE**







#### Naloxone







Narcan rescue is not treatment...
 but it saves lives

Narcan rescue is not treatment...

Detox is not treatment.....

-It is the beginning of treatment...

.....and treatment saves lives

### What is drug treatment?



A Chronic Care Approach to Drug Treatment

Screening and Brief Intervention

Initial Services

"Prescription" for Services

& Manage

Sustain

Clinical Practices

Assessment

Recovery/Chronic Care Management

Therapeutic Interventions

Behavioral Counseling and Medications

### Types of Opioid Treatment Medications

#### **Opioid Agonists**

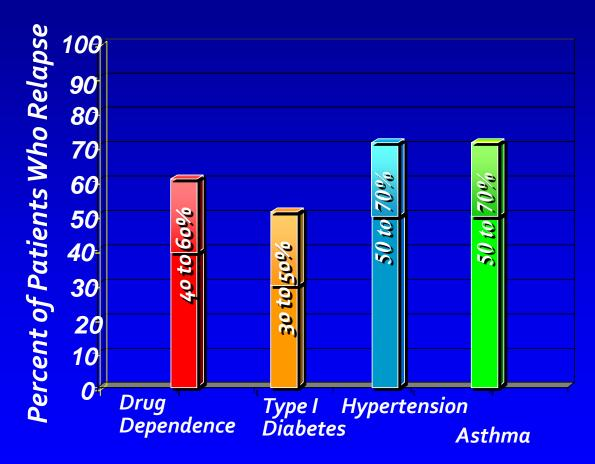
- 1) Full agonist: Methadone (oral)
- 2) Partial agonist: Buprenorphine (sublingual)

#### **Opioid Antagonist**

- 3) Naltrexone (oral)
- 4) Extended-release Naltrexone (injection: Vivitrol)

### What are relapse rates for drug addiction?

Relapse Rates are Similar to Other Chronic Medical Conditions



Source: McLellan, A.T. et al., JAMA, Vol 284(13), October 4, 2000.

### If we treat a diabetic and symptoms don't subside....what do we do?

Would we increase the dose?
Would we change medications?
Would we change treatment approaches?

Would we fail to provide ongoing treatment for a diabetic?

## In Treating Addiction... We Need to Keep Our Eye on the Real Target

Abstinence | Functionality in Family, Work and Community Reduced **Criminal Behavior** 

# So....Advances in Science Have Revolutionized Our Fundamental Views of Substance Abuse and Addiction

### Thank You

Tcondon@unm.edu



Center on Alcoholism, Substance Abuse & Addictions