# Trends and Characteristics of Women Sentenced to Prison from Cook County

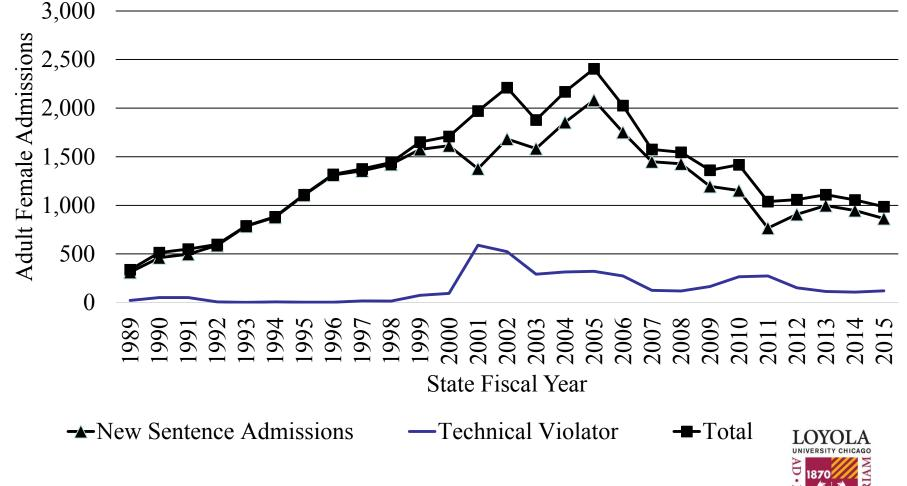
Erin Norwood, Brenna Van Maren, & Megan Larson Loyola University Chicago Graduate Program in Criminal Justice and Criminology & Center for Criminal Justice Research, Policy, and Practice November 5, 2015



## Context of Females Admitted to IDOC from Cook County

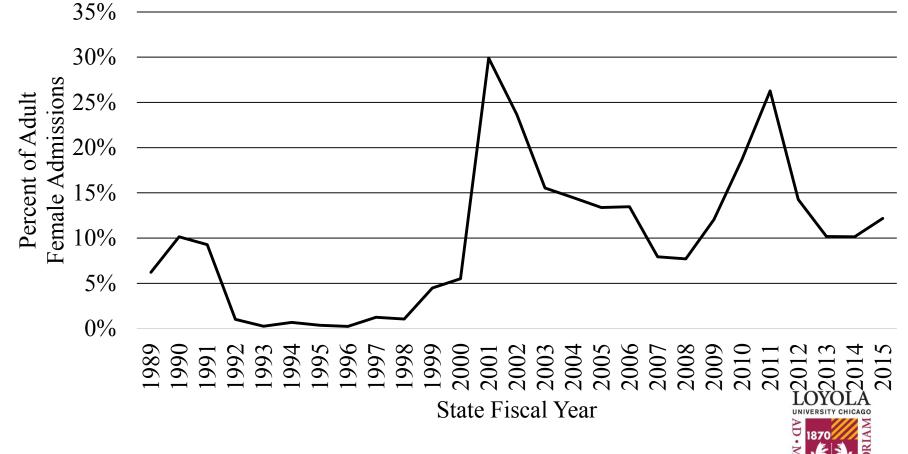
- Females account for 51.5% of Cook County population (Census)
- Females accounted for 14% of all those arrested in Chicago in 2010 (Chicago Police Department Annual Report)
- Females accounted for 18% of all those sentenced to probation in Cook County between 2009-2011 (ICJIA-on-line analysis tool)
- Females accounted for 8% of all those sentenced to prison in Cook County in SFY 2014

## Cook County Female IDOC Admissions, by Admission Type



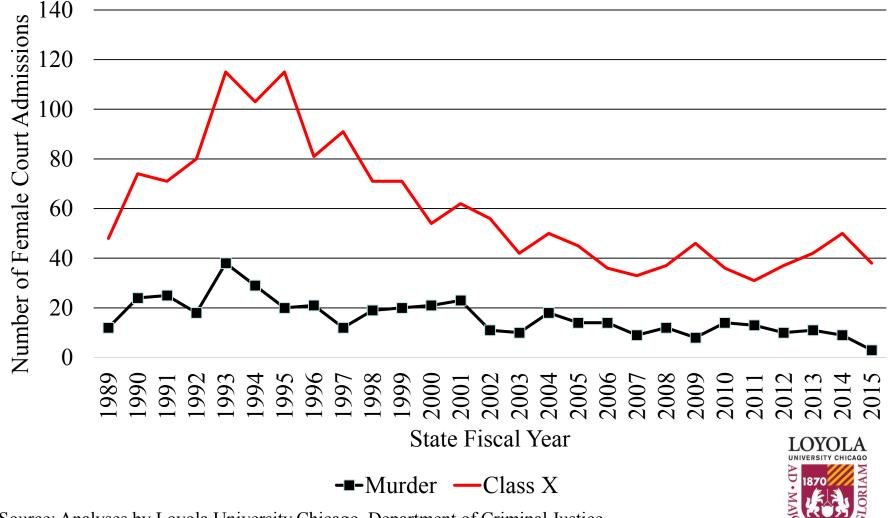
Source: Analyses by Loyola University Chicago, Department of Criminal Justice & Criminology and Loyola's Center for Criminal Justice Research, Policy and Practice of IDOC data provided by IDOC's Planning and Research Unit

#### Percent of Cook County Female IDOC Admissions Accounted for by Technical MSR Violators



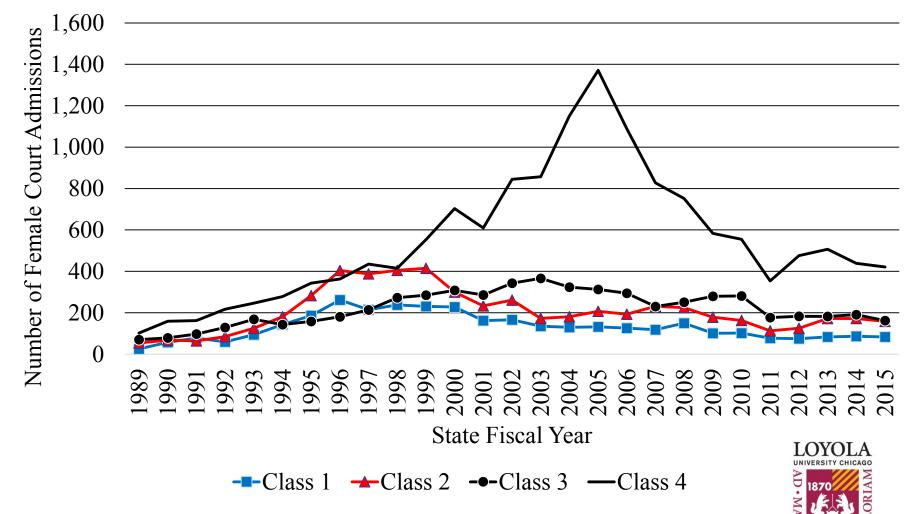
Source: Analyses by Loyola University Chicago, Department of Criminal Justice & Criminology and Loyola's Center for Criminal Justice Research, Policy and Practice of IDOC data provided by IDOC's Planning and Research Unit

#### **Cook County Female Court Admissions to IDOC for Murder and Class X Felonies**



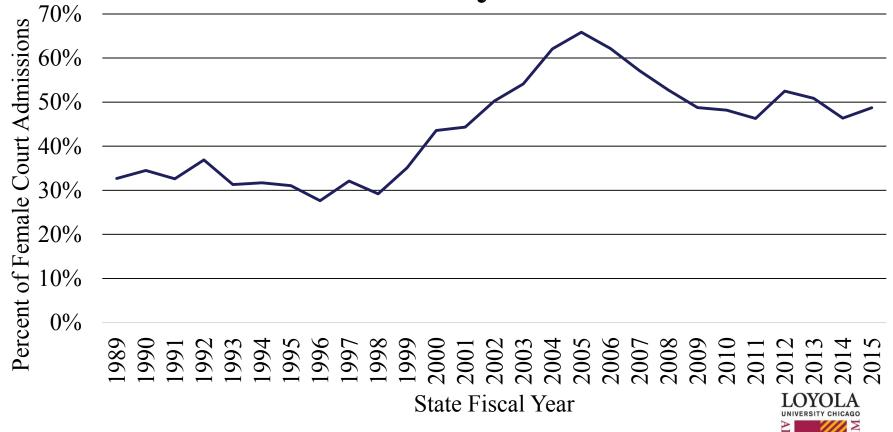
Source: Analyses by Loyola University Chicago, Department of Criminal Justice & Criminology and Loyola's Center for Criminal Justice Research, Policy and Practice of IDOC data provided by IDOC's Planning and Research Unit

## **Cook County Female Court Admissions to IDOC, by Felony Class and Fiscal Year**



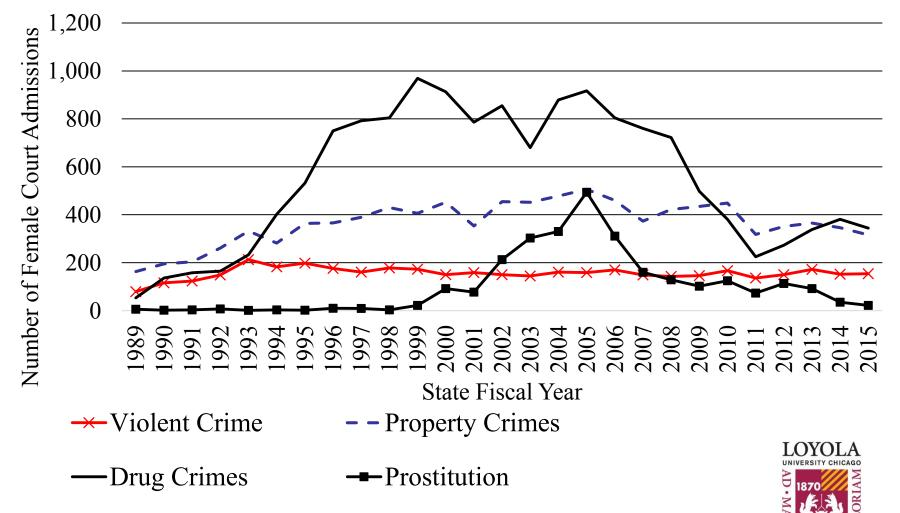
Source: Analyses by Loyola University Chicago, Department of Criminal Justice & Criminology and Loyola's Center for Criminal Justice Research, Policy and Practice of IDOC data provided by IDOC's Planning and Research Unit

#### Percent of Cook County Female Court Admissions to IDOC Accounted for by Class 4 Felony Offenses



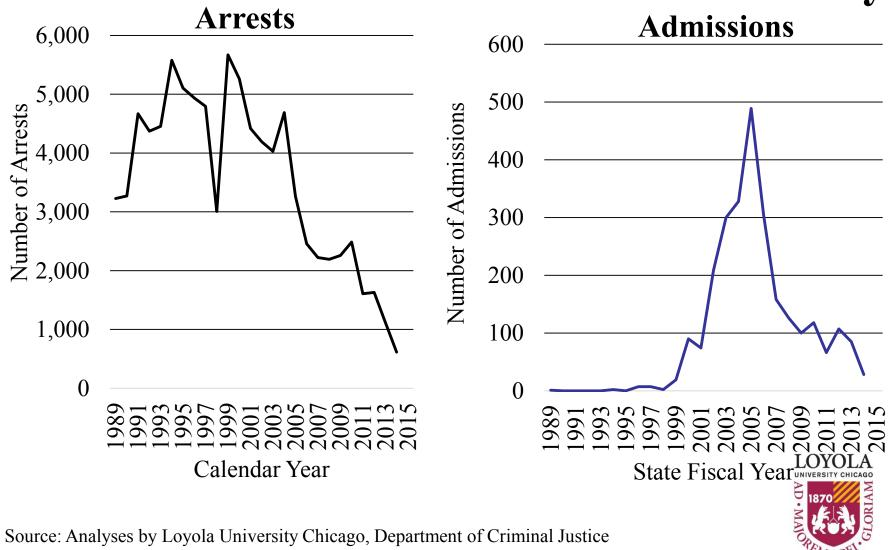
Source: Analyses by Loyola University Chicago, Department of Criminal Justice & Criminology and Loyola's Center for Criminal Justice Research, Policy and Practice of IDOC data provided by IDOC's Planning and Research Unit

## **Cook County Female Court Admissions to IDOC, by Offense Type and Fiscal Year**



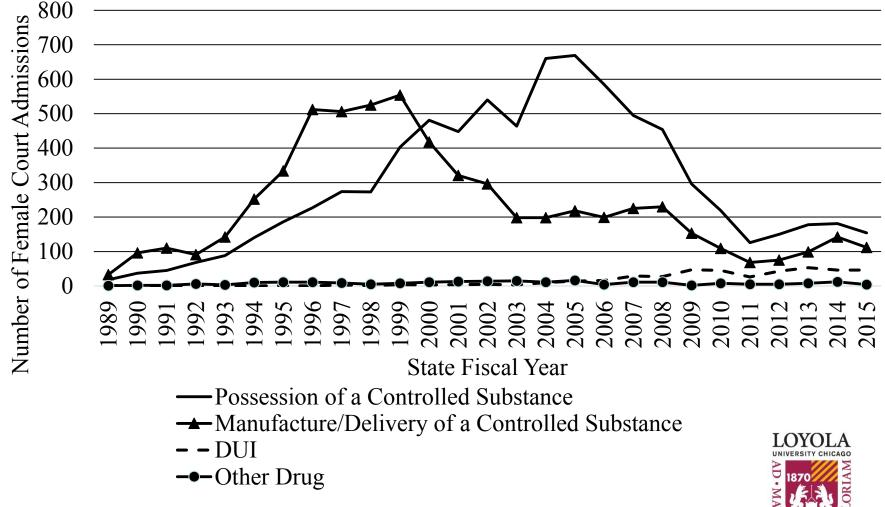
Source: Analyses by Loyola University Chicago, Department of Criminal Justice & Criminology and Loyola's Center for Criminal Justice Research, Policy and Practice of IDOC data provided by IDOC's Planning and Research Unit

## Female Arrests by CPD v. Admissions to IDOC for Prostitution from Cook County

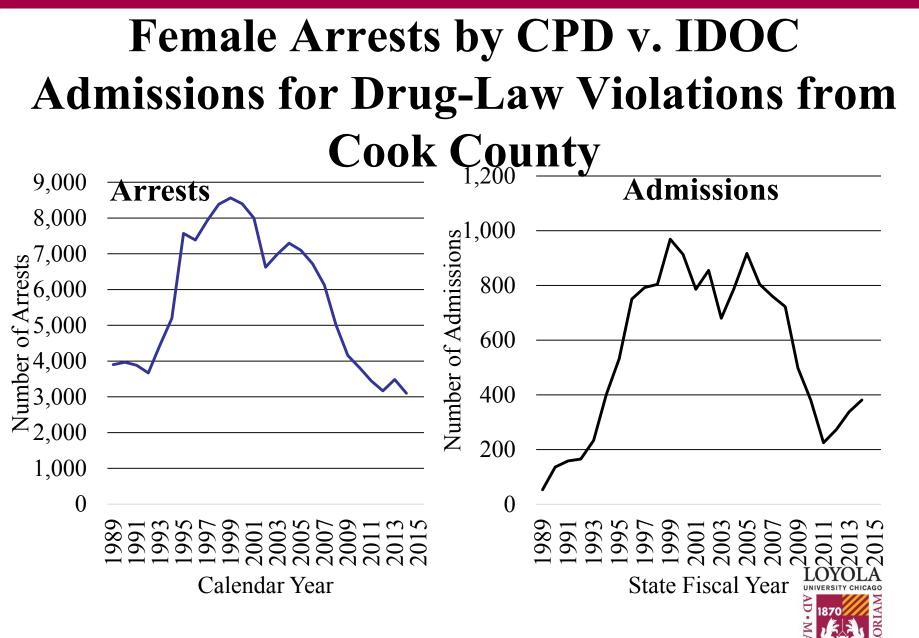


& Criminology and Loyola's Center for Criminal Justice Research, Policy and Practice of IDOC data provided by IDOC's Planning and Research Unit & Chicago Police Department

## Cook County Female Court Admissions to IDOC, by Drug Offenses Type

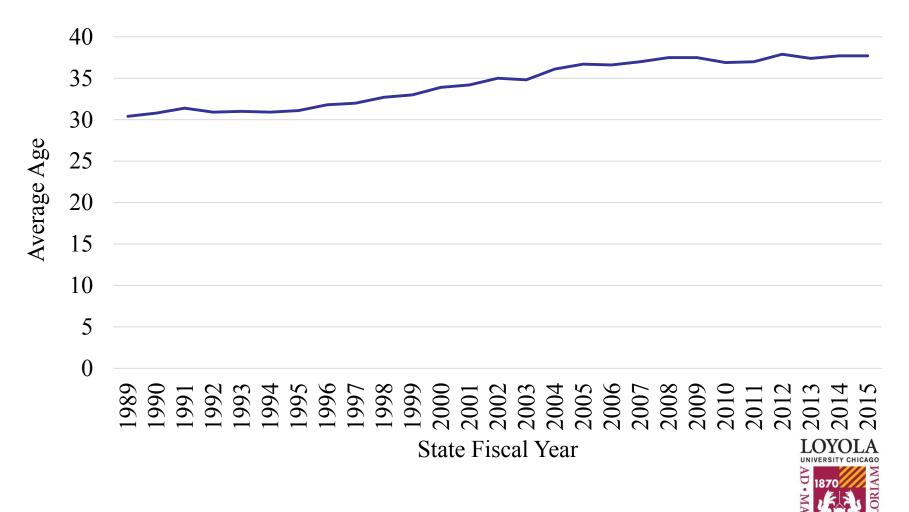


Source: Analyses by Loyola University Chicago, Department of Criminal Justice & Criminology and Loyola's Center for Criminal Justice Research, Policy and Practice of IDOC data provided by IDOC's Planning and Research Unit



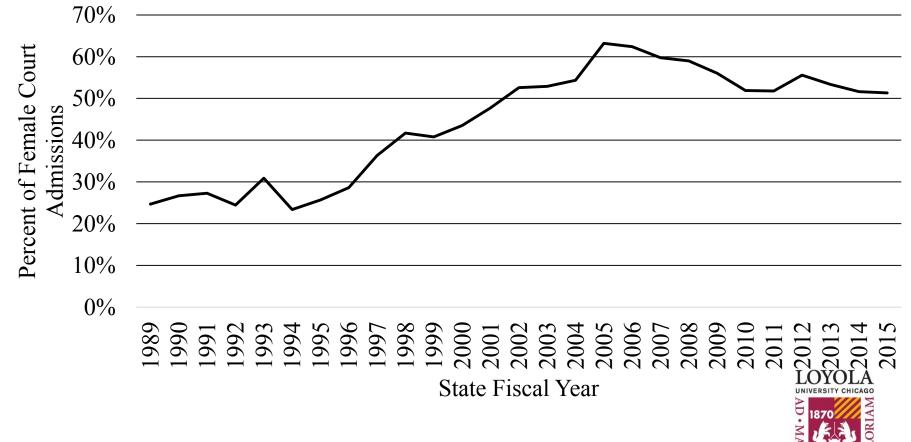
Source: Analyses by Loyola University Chicago, Department of Criminal Justice & Criminology and Loyola's Center for Criminal Justice Research, Policy and Practice of IDOC data provided by IDOC's Planning and Research Unit and Chicago Police Department

#### **Average Age of Female IDOC Admissions from Cook County, by Fiscal Year**



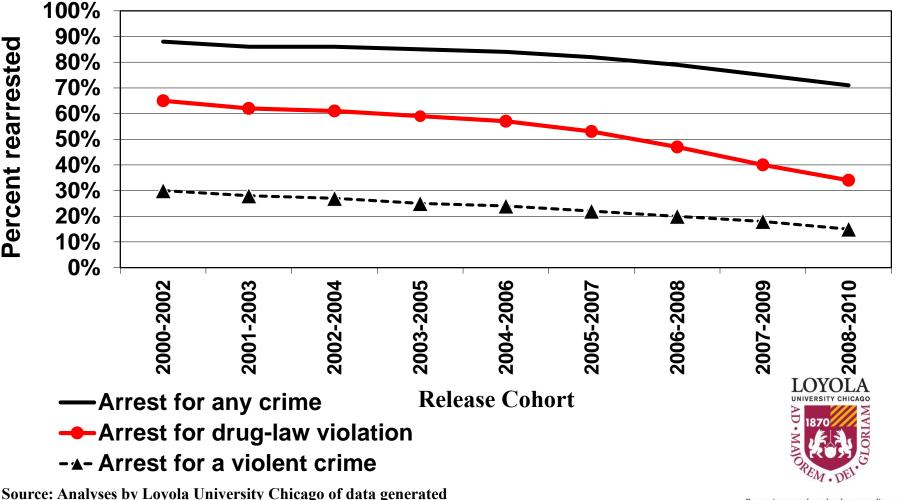
Source: Analyses by Loyola University Chicago, Department of Criminal Justice & Criminology and Loyola's Center for Criminal Justice Research, Policy and Practice of IDOC data provided by IDOC's Planning and Research Unit

#### Percent of Cook County Female Court Admissions to IDOC that have Previously Been in Prison, by Fiscal Year



Source: Analyses by Loyola University Chicago, Department of Criminal Justice & Criminology and Loyola's Center for Criminal Justice Research, Policy and Practice of IDOC data provided by IDOC's Planning and Research Unit

## Recidivism (any new <u>arrest</u> within 3 years) Among Cook County Females Released from IDOC, by Rearrest Crime Type



Preparing people to lead extraordinary lives

from the ICJIA on-line recidivism analysis tool.

## Thank you. Any questions?

