

# **COVID-19 Financial Response**

# **Report to the Board of Commissioners**

January 13, 2022

## Purpose

This report is intended to serve as an update on the County's COVID-19 funding.\*



\* This report covers activity for the period from March 1, 2020 through December 17, 2021.

\*\* The expended amount in the CRF fund may vary from month-to-month as costs originally reimbursed through the CRF fund are transferred to the County's FEMA PA grant.

\*\*\* Amount reflected above is the amount of the current grant budget. During the February 25, 2021 Board meeting, the budget was increased by \$75m to account for anticipated vaccination and labor costs. During the September 23, 2021 Board meeting, the budget was increased by \$16.5m to account for additional labor and non-personnel costs. During the December 16, 2021, the budget was increased by \$49.9m to account for additional vaccination, labor and non-personnel costs. \*\*\*\* Cook County was allocated \$75, 174, 936.50 under ERA 2 including the Base Allocation of \$57, 610, 056.70 and High Need Allocation of \$17, 564, 879.80. Cook

County has received 40% of the award allocation to-date, or \$30,069,974.60.

\*\*\*\*\* Cook County was allocated \$1,000,372,385.00 under SLFRF and has received 50% of the award allocation to-date, or \$500,186,192.50.



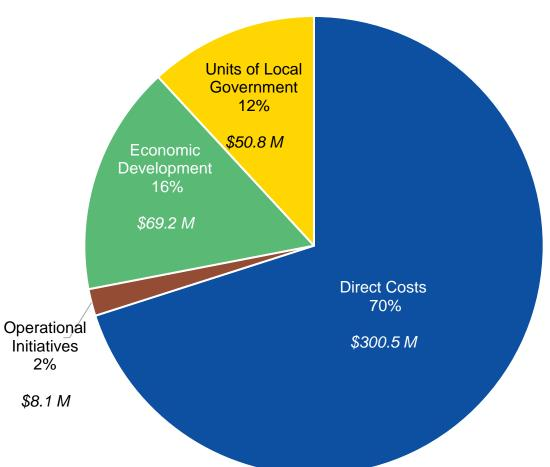
# CARES Act Funding

US Department of Treasury Coronavirus Relief Fund

\$428,597,905.20

# CRF Update | Allocations

Cook County updated its funding allocations in November to address internal and external funding needs



Program	Details	
Direct Costs	<ul> <li>Labor costs</li> <li>Agency cost reimbursement</li> <li>PPE/Cleaning Supplies</li> <li>Technical Assistance</li> <li>Detention Center Costs</li> <li>Facility Cleaning/Security Costs</li> </ul>	
Operational Initiatives	<ul> <li>Workspace redesign</li> <li>Telework capabilities</li> <li>Public Health initiatives</li> </ul>	
Economic Development	<ul> <li>CC Recovery Loan Program</li> <li>Other short-term ED initiatives</li> </ul>	
Units of Local Government	<ul><li>Cost Reimbursements</li><li>Future Expenses</li></ul>	

# CRF Update

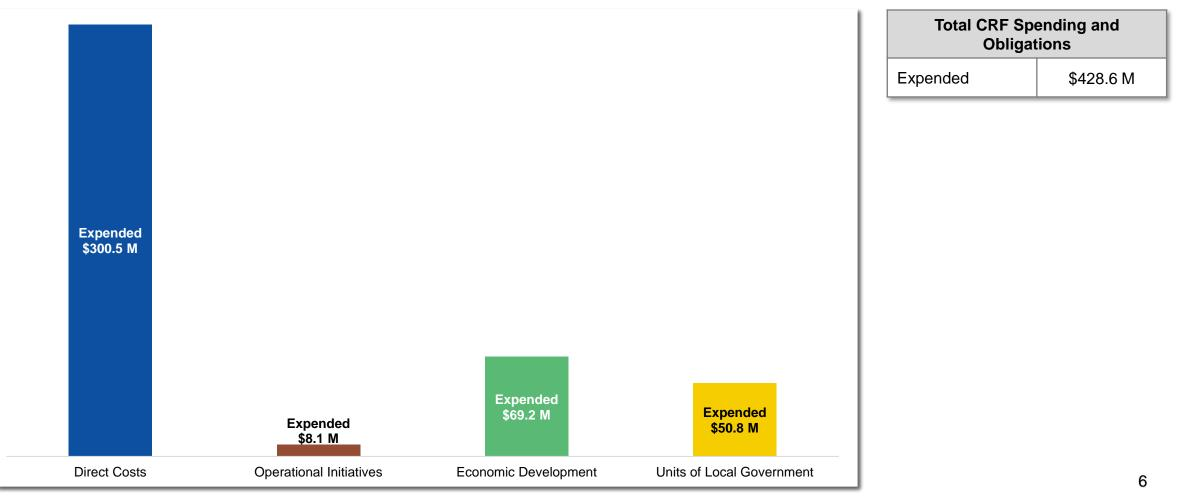
Breakdown of administrative expenses within CRF allocation

Administrative **Expenses** 2.4% \$10.4 M Direct Grant Expenses\* 97.6% \$418.2 M

Incurred Administrative Expenses Summary					
Program Vendor Amount					
Direct Costs	Guidehouse LLP *see p. 9 for more detail	\$8.0 M			
Economic Development	Multiple program administrators *see p. 13 for more detail	\$2.4 M			
Total		\$10.4 M			

# CRF Update

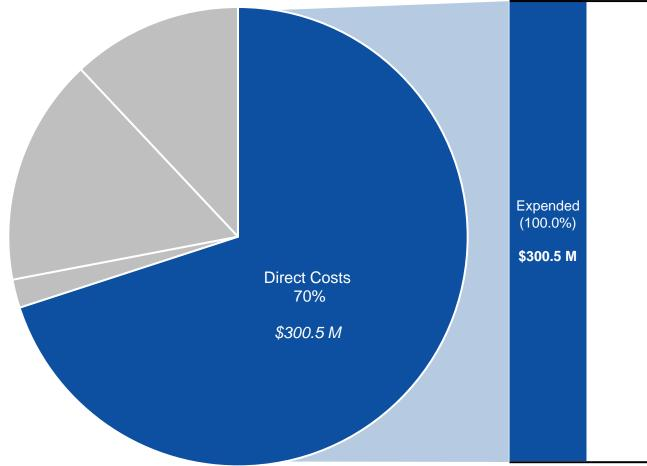
100 percent of the County's Coronavirus Relief Fund allocation has been expended



# CRF Update | Direct Costs

100 percent of funding for Direct Costs has been expended

### \$428.6 M Coronavirus Relief Fund (CRF)



Expended Detail				
Category	Amount			
Labor costs	\$264,960,276			
Institutional supplies, PPE, public health enhancements	\$5,041,049			
Detention center costs	\$7,786,330			
Technical assistance	\$8,247,329			
Supplemental staffing costs	\$9,099,564			
Mailing and publishing costs	\$1,661,522			
Agency cost reimbursement	\$3,619,522			
Total	\$300,415,592			

\* Technical Assistance consists of obligated expenses for Guidehouse who is currently providing technical assistance for each of the County's COVID-19 financial programs reflected in this report, including CARES Act, FEMA 7 PA (COVID-19, Vaccination, and Safe Opening and Operations), and ARPA. An additional extension of the Guidehouse contract was approved by the Board (Item 21-4947) during the September 23, 2021 Board meeting.

# CRF Update | Direct Costs – Department & Vendor Expense Detail

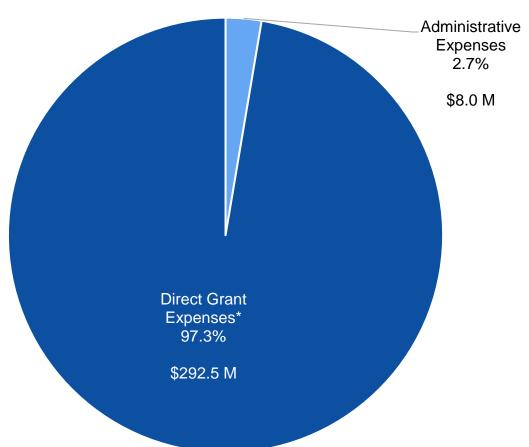
Expenses by Department and the Top 5 Vendors related to this funding are noted below

Expenses by Department: Direct Costs							
	Non-Labor, 8,322,225						
Sheriff's Office			Labor, 222,333,453				
Office of the Chief Judge		Non-Labor, 1,690,746	Labor, 16,255,572				
Department of Facilities Management		Non-Labor, 4,983,177	Labor, 1,237,206				
Cook County Health		Non-Labor, 7,369,655	Labor, -				
Office of Chief Financial Officer		Non-Labor, 8,247,829	Labor, 147,391				
Bureau of Asset Management	I	Non-Labor, 1,650,803	Labor, 54,215				
Cook County Medical Examiner		Non-Labor, 801,705	Labor, 5,805,448				
Cook County Assessor's Office	No	on-Labor, 1,848,681	Labor, 159,076				
Other		Non-Labor, 540,494	Labor, 9,928,753				

Top 5 Vendors					
Vendor	Vendor Expenses Department(s)				
Guidehouse LLP	\$7,980,751	Office of the Chief Financial Officer	COVID-19 financial response consulting services		
CBM Premier Management LLC	\$5,600,461	Sheriff's Office	Meal preparation and socially distant delivery for inmates at the jail		
Sojounurse, LLC	\$2,341,727	Cook County Health	Supplemental nursing costs		
Steiner Security Services, Inc	\$2,250,717	Department of Facilities Management	Guards to conduct thermal screens and enforce elevator capacity limits at County buildings		
Vizient Inc	\$1,697,308	Cook County Health	Supplemental nursing costs		

# CRF Update | Direct Costs

Breakdown of administrative and direct grant expenses within Direct Costs



\$300.5	Μ	Direct	Costs	Breakdown
---------	---	--------	-------	-----------

Incurred Administrative Expenses				
Vendor Amount				
Guidehouse LLP**	\$7,980,751			
Total \$7,980,7				

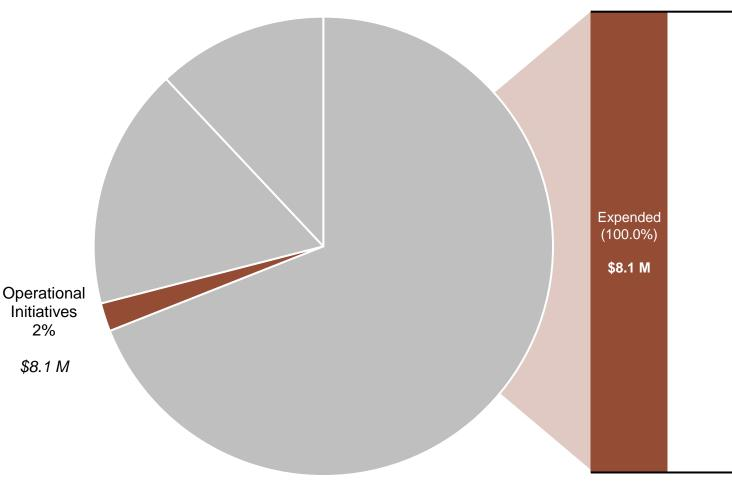
Direct Grant Expenses				
Vendor Amount				
Multiple	\$292,434,841			
Total	\$292,434,841			

\* Direct grant expenses contain a variety of expense types that are directly attributable to COVID-19.

\*\* Guidehouse is currently providing technical assistance for each of the County's COVID-19 financial programs reflected in this report, including CARES Act, FEMA PA (COVID-19, Vaccination, and Safe Opening and Operations), and ARPA. Starting December 21, 2021, Guidehouse contract costs will be paid for via FEMA and ARPA funding.

# CRF Update | Operational Initiatives

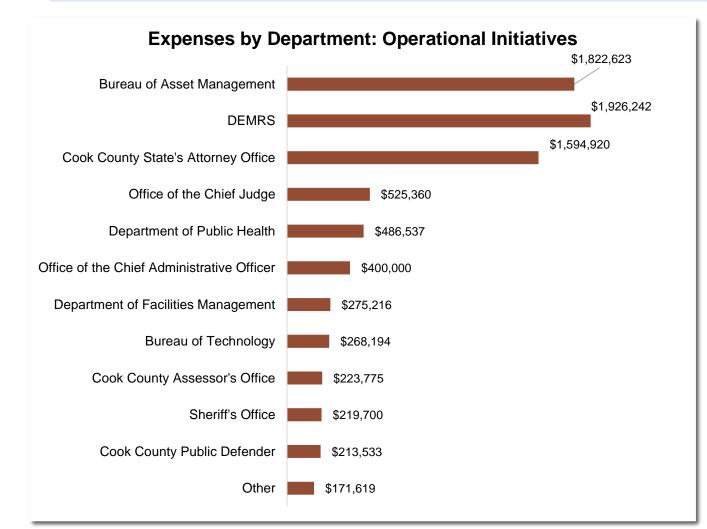
100 percent of funding for Operational Initiatives has been expended



Expended Detail			
Category Amount			
Workspace redesign	\$2,102,989		
Telework capabilities	\$3,191,408		
Public health initiatives	\$2,833,322		
Total	\$8,127,719		

# CRF Update | Operational Initiatives – Department & Project Detail

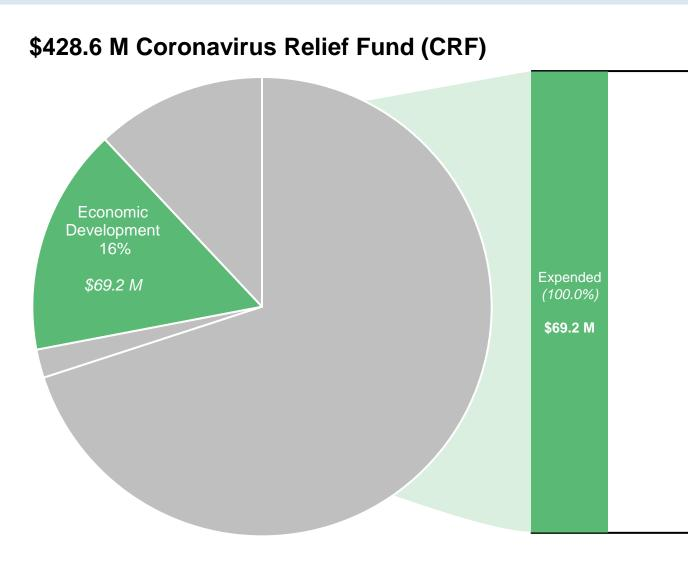
Expenses by Department and the Top 5 Projects related to this funding are noted below



	Top 5 Projects						
Project	Project Expenses Obligation						
Countywide Protective Sneeze Guard Installation	\$1,822,623	\$0	Bureau of Asset Management				
Teleworking Equipment for Staff Remote Work	\$1,593,585	\$0	Cook County State's Attorney Office				
Alternative Housing Initiative	\$781,130	\$0	Department of Emergency Management and Regional Security				
Public Health Consulting Support	\$486,537	\$0	Department of Public Health				
COVID-19 Public Awareness Campaign	\$400,000	\$0	Chief Administrative Officer				

# CRF Update | Economic Development

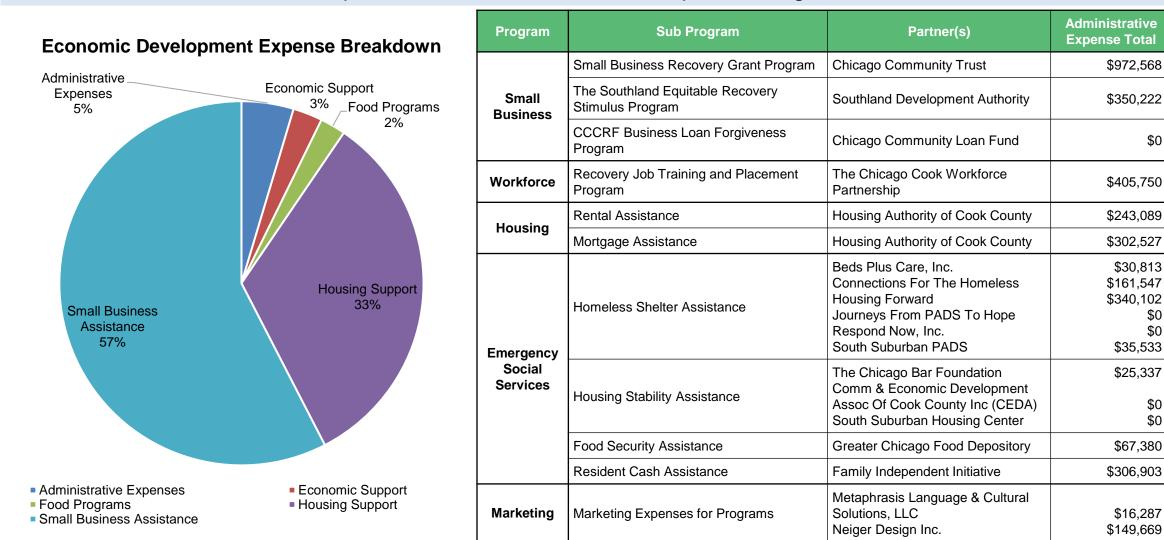
100 percent of funding for Economic Development has been expended



Program	Sub Program	Allocation	Expenditures
	Small Business Recovery Grant Program	\$20,979,910	\$20,979,910
Small Business	The Southland Equitable Recovery Stimulus Program	\$1,375,000	\$1,375,000
	CCCRF Business Loan Forgiveness Program	\$9,000,000	\$9,000,000
Workforce	Recovery Job Training and Placement Program	\$4,000,000	\$4,000,000
Housing	Rental Assistance	\$5,695,611	\$5,695,611
nousing	Mortgage Assistance	\$7,088,242	\$7,088,242
	Homeless Shelter Assistance	\$8,012,032	\$8,012,032
Emergency Social	Housing Stability Assistance	\$2,981,793	\$2,981,793
Services	Food Security Assistance	\$1,040,401	\$1,040,401
	Resident Cash Assistance	\$8,639,103	\$8,639,103
Marketing	Marketing Expenses for Programs	\$164,062	\$164,062
Forest Preserve	Forest Preserve Experience	\$253,290	\$253,290

# CRF Update | Economic Development

#### Breakdown of administrative expenses within Economic Development Programs



TOTAL

\$0

\$0

\$0

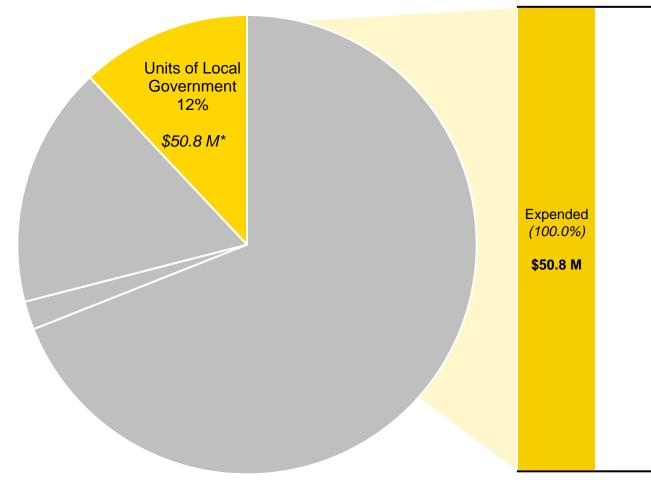
\$0

\$0

13

# CRF Update | Units of Local Government

100 percent of funding for Units of Local Government has been expended

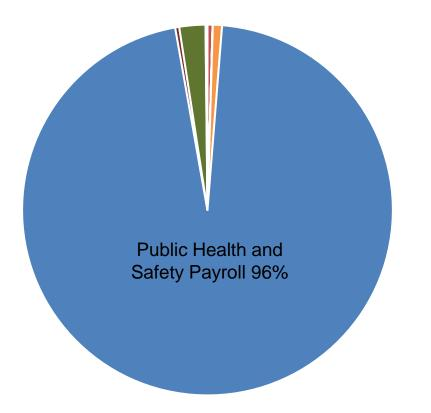


Application Status						
Unit of Government	Approved	Incomplete	Ineligible	Pending	Total	
Suburban Municipalities	257	0	4	0	261	
Townships	17	0	1	0	18	
Fire Protection Districts	17	0	4	0	21	
Library Districts	59	0	2	0	61	
Park Districts	63	0	0	0	63	
Water Reclamation, Forest Preserve	2	0	0	0	2	

# CRF Update | Units of Local Government – Expenditures by Category

Expense breakdown of reviewed applications

#### **Total Incurred Expenses**



Expenses Totaling ~4% of Total Incurred Expenses		
Expense Type	Percent of Total Expenses	
Administrative Expenses	<0.01%	
Non-Public Health Payroll	0.45%	
COVID Testing	<0.01%	
Distance Learning	0.01%	
Food Programs	<0.01%	
Telework	0.80%	
PPE	0.35%	
Public Health Expenses	2.29%	
Other Related Expenses	0.11%	



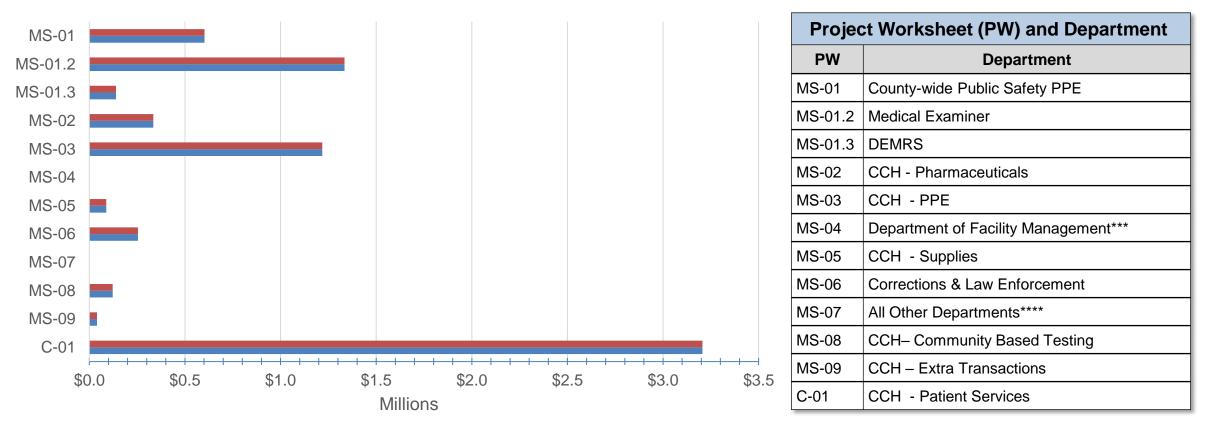
# **FEMA PA Funding**

Federal Emergency Management Agency Public Assistance Grant

\$203,227,546.18

## FEMA Update for FY2020 Non-Personnel Expenditures\*

#### FY2020 non-personnel FEMA submissions and reimbursements through December 17, 2021 total \$7,338,734



Received to Date\*\* Expected Reimbursement (100%)

#### Project Worksheet Categories: MS = Materials & Supplies; C = Contracts

\* Note project worksheets (PW) listed are for reimbursement of non-personnel expenditures incurred in fiscal year 2020. PW value may vary from month-to-month as transactions are added or removed from a PW.

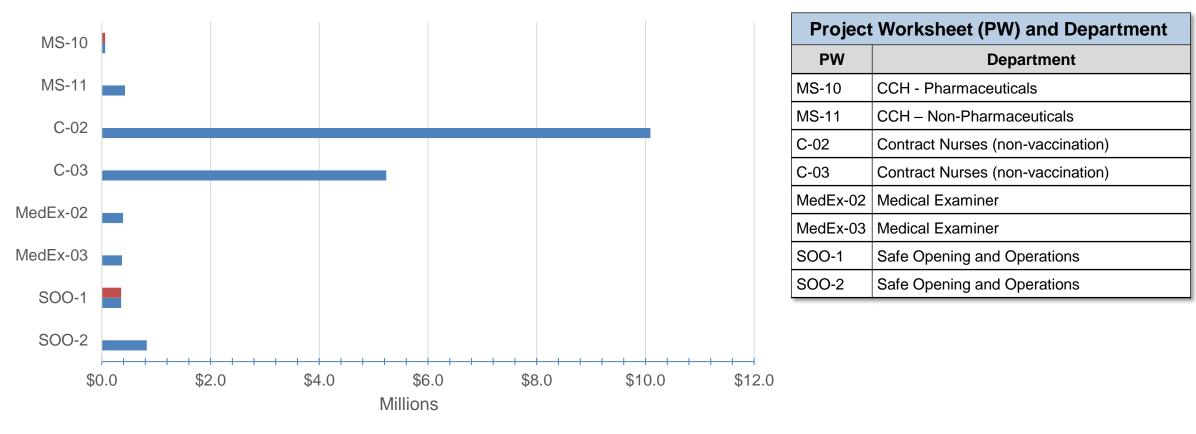
\*\* Per President Biden's Executive Order issued on 2/3/2021, FEMA reimbursement matches were increased to 100%.

\*\*\* Expenses submitted under MS-04 were transferred to the CRF grant due to changes in FEMA guidance and in the interest of maximizing funding sources.

\*\*\*\* FEMA issued a Determination Memo on MS-07- All Other Departments deeming the PW costs ineligible due to FEMA viewing the costs as increased operating costs. The costs contained in this PW are eligible for CRF and were transferred to the CRF grant.

## FEMA Update for FY2021 Non-Personnel Expenditures\*

FY2021 non-personnel FEMA submissions and reimbursements through December 17, 2021 total \$17,759,409 and \$418,334, respectively



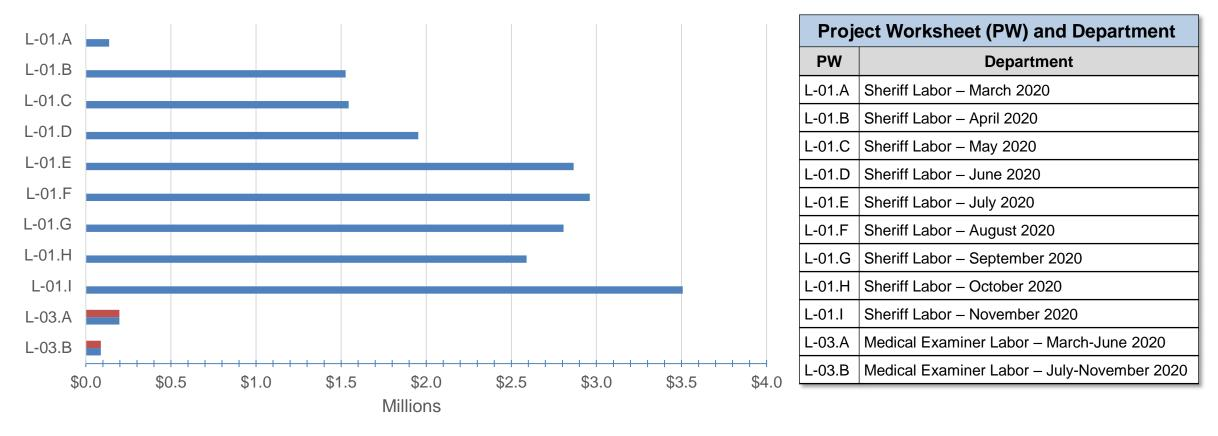
Received to Date\*\* Expected Reimbursement (100%)

Project Worksheet Categories: MS = Materials & Supplies; C = Contracts

\* Note project worksheets (PW) listed are for reimbursement of non-personnel expenditures incurred in fiscal year 2021. PW value may vary from month-to-month as transactions are added or removed from a PW. \*\* Per President Biden's Executive Order issued on 2/3/2021, FEMA reimbursement matches were increased to 100%.

## FEMA Update for FY2020 Public Safety Personnel Expenditures\*

FY2020 Public Safety personnel FEMA submissions and reimbursements through December 17, 2021 total \$20,176,616 and \$285,315, respectively



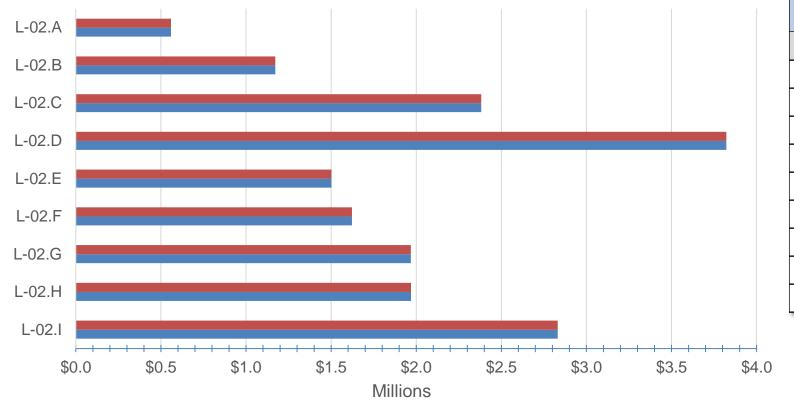
Received to Date\*\* Expected Reimbursement (100%)

Project Worksheet Category: L = Overtime Personnel Costs

\* Note project worksheets (PW) listed are for reimbursement of personnel expenditures incurred in fiscal year 2020. PW value may vary from month-to-month as transactions are added or removed from a PW. \*\* Per President Biden's Executive Order issued on 2/3/2021, FEMA reimbursement matches were increased to 100%.

## FEMA Update for FY2020 Public Health Personnel Expenditures\*

FY2020 Public Health personnel FEMA submissions and reimbursements through December 17, 2021 total \$17,829,276



Project Worksheet (PW) and Department		
PW	Department	
L-02.A	Cook County Health Labor – March 2020	
L-02.B	Cook County Health Labor – April 2020	
L-02.C	Cook County Health Labor – May 2020	
L-02.D	Cook County Health Labor – June 2020	
L-02.E	Cook County Health Labor – July 2020	
L-02.F	Cook County Health Labor – August 2020	
L-02.G	Cook County Health Labor – September 2020	
L-02.H	Cook County Health Labor – October 2020	
L-02.I	Cook County Health Labor – November 2020	

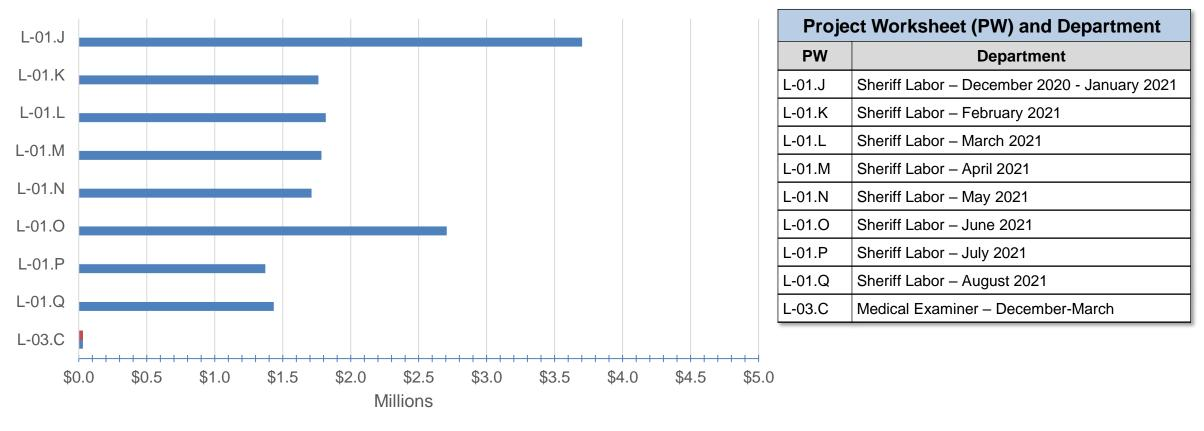
Received to Date\*\* Expected Reimbursement (100%)

Project Worksheet Category: L = Overtime Personnel Costs

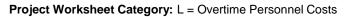
\* Note project worksheets (PW) listed are for reimbursement of personnel expenditures incurred in fiscal year 2020. PW value may vary from month-to-month as transactions are added or removed from a PW. \*\* Per President Biden's Executive Order issued on 2/3/2021, FEMA reimbursement matches were increased to 100%.

## FEMA Update for FY2021 Public Safety Personnel Expenditures\*

FY2021 Public Safety personnel FEMA submissions and reimbursements through December 17, 2021 total \$16,320,879 and \$30,505, respectively



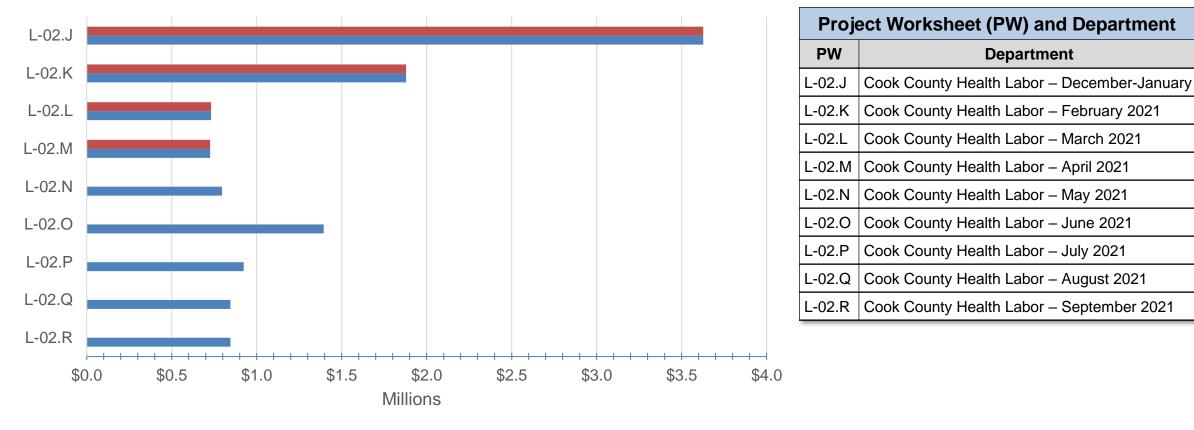
Received to Date\*\* Expected Reimbursement (100%)



\* Note project worksheets (PW) listed are for reimbursement of personnel expenditures incurred in fiscal year 2021. PW value may vary from month-to-month as transactions are added or removed from a PW. \*\* Per President Biden's Executive Order issued on 2/3/2021, FEMA reimbursement matches were increased to 100%.

## FEMA Update for FY2021 Public Health Personnel Expenditures\*

FY2021 Public Health personnel FEMA submissions and reimbursements through December 17, 2021 total \$11,768,052 and \$6,963,984, respectively



Received to Date\*\* Expected Reimbursement (100%)

Project Worksheet Category: L = Overtime Personnel Costs

\* Note project worksheets (PW) listed are for reimbursement of personnel expenditures incurred in fiscal year 2021. PW value may vary from month-to-month as transactions are added or removed from a PW. \*\* Per President Biden's Executive Order issued on 2/3/2021, FEMA reimbursement matches were increased to 100%.

#### FY2021 Expedited Vaccination PW submitted and obligated in February 2021

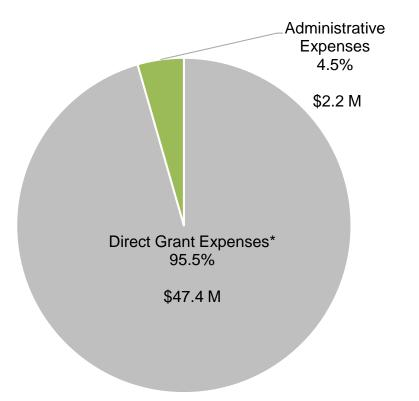
Project Worksheet	Department(s)	Project Value (100%)	Current Obligation (50%)	Submitted to FEMA	Approval Status	YTD Spend
V-01	Vaccination	\$99,259,603	\$49,629,802	Yes	Advanced	\$52,877,687*
		\$99,259,603	\$49,629,802			

\*YTD reflects FEMA eligible expenses beyond the expedited funds and current obligation. Amendment will be submitted on a monthly basis for additional obligation on this grant. November 2021 amendment estimated \$1m.

## FEMA Update for FY2021 Vaccine Expenditures

Breakdown of administrative and direct grant expenses within V-01 current obligation amount of \$49.6 M

#### \$49.6 M V-01 Breakdown



Incurred Administrative Expenses		
Vendor	Amount	
Slalom Consulting LLC	\$2,213,174	
Total	\$2,213,174	

Direct Grant Expenses*		
Vendor Amount		
Multiple	\$47,416,628	
Total	\$47,416,628	

\* Direct grant expenses contain a variety of expense types that are directly attributable to COVID-19 vaccination efforts.



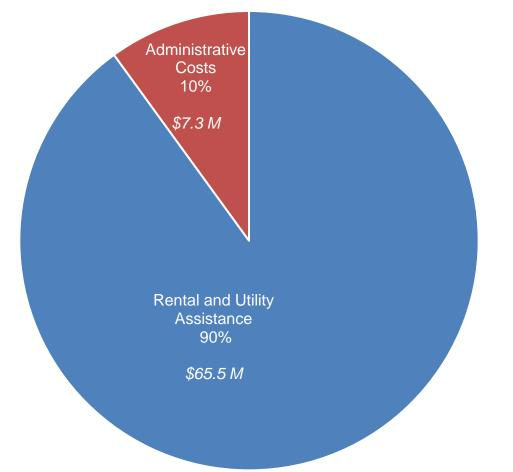
# ERA 1 Funding

US Department of Treasury Emergency Rental Assistance Program

\$72,808,624.10

Cook County received 14,412 complete and reviewable applications being processed by the Housing Authority of Cook County (HACC) for ERA 1

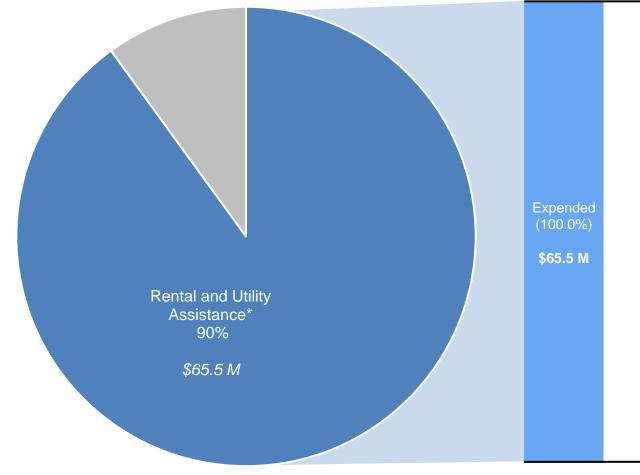
### **\$72.8 M Emergency Rental Assistance Program (ERA)**



 Component	Eligible Expenses
Rental and Utility Assistance	<ul> <li>Rent</li> <li>Rental arrears</li> <li>Utility and home energy costs</li> <li>Utility and home energy arrears</li> </ul>
Administrative Costs	<ul><li>Housing stability services</li><li>Administration of funds</li></ul>

Breakdown of direct rental and utility assistance provided to ERA 1 applicants

### **\$72.8 M Emergency Rental Assistance Program (ERA)**

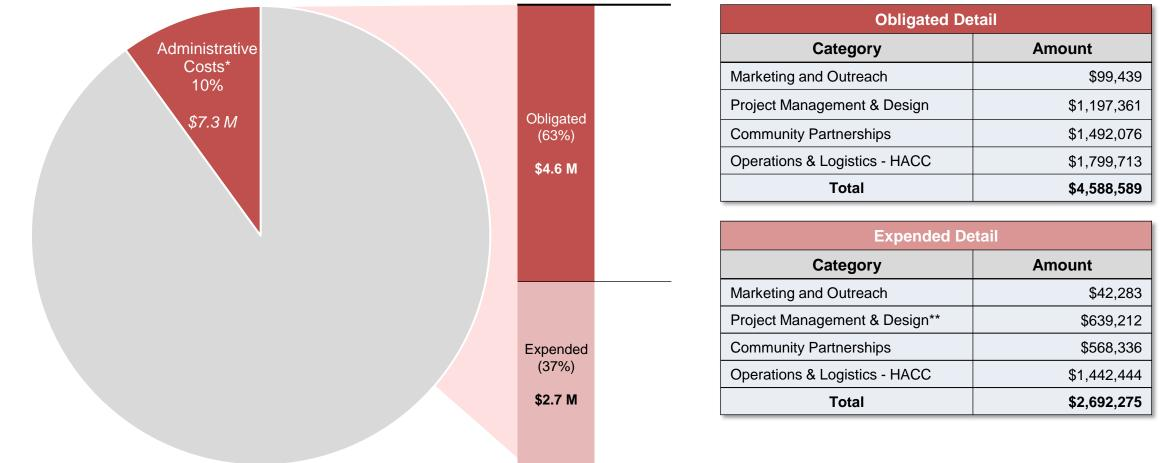


Expended Detail		
Category	Amount	
Total Funded Rent and Utility	\$65,527,761	
Total	\$65,527,761	

\* Treasury requires at least 90% of the total award be used to provide rent and utility financial assistance.

Breakdown of administrative costs and obligated expenses within ERA 1 program

## **\$72.8 M Emergency Rental Assistance Program (ERA)**



\* Treasury requires that no more than 10% of the total award be used for administrative costs and that no more than 10% of the total award be used for housing stability services.

\*\* Project Management & Design consists of incurred expenses for Guidehouse who is currently providing technical assistance for ERA. An additional extension of the Guidehouse contract was approved by the Board (Item 21-4947) during the September 23, 2021 Board meeting.



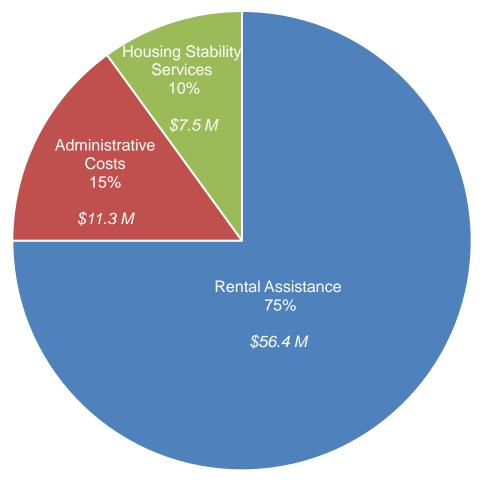
# **ERA 2 Funding**

US Department of Treasury Emergency Rental Assistance 2 Program

Total Allocation: \$75,174,936.50

Cook County received 17,977 applications with 12,498 complete and reviewable applications being processed by the Housing Authority of Cook County (HACC) for ERA 2

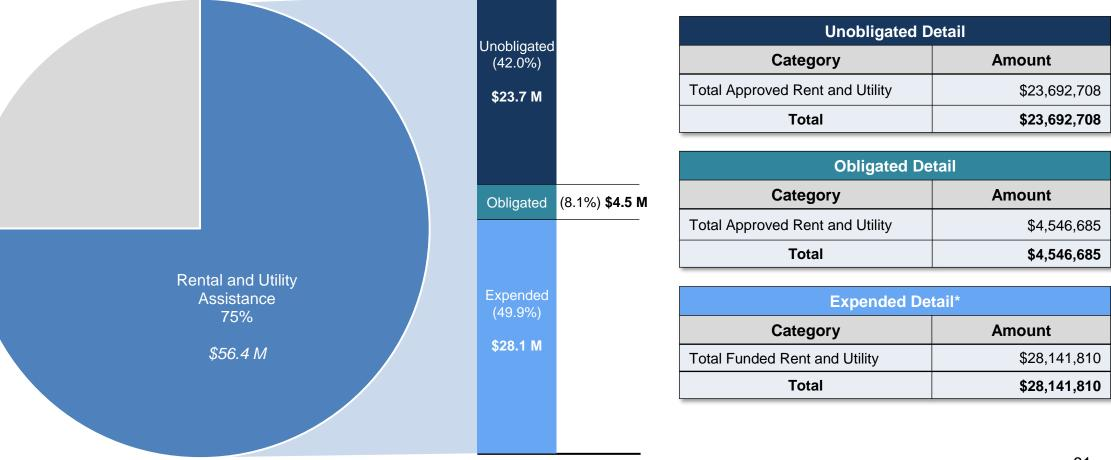
## **\$75.2 M Emergency Rental Assistance 2 (ERA 2)**



	Component	Eligible Expenses	
	Rental Assistance	<ul> <li>Rent</li> <li>Rental arrears</li> <li>Utility and home energy costs</li> <li>Utility and home energy arrears</li> </ul>	
	Administrative Costs	<ul> <li>Administration of funds</li> </ul>	
ł	Housing Stability Services	<ul> <li>Related support services for residents</li> </ul>	

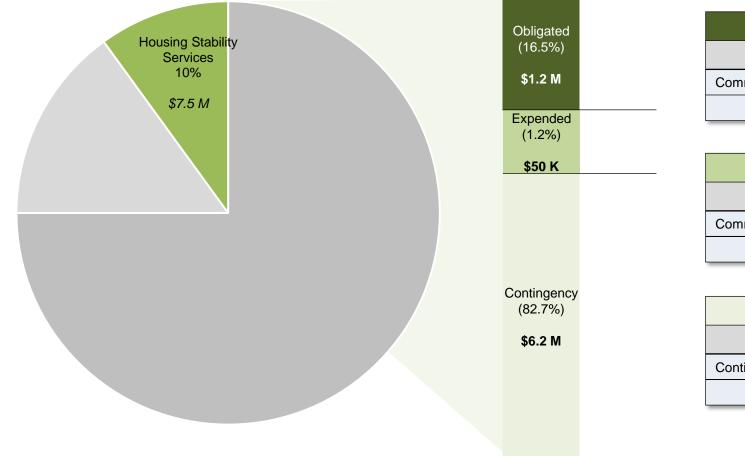
Breakdown of direct rental and utility assistance provided to ERA 2 applicants

**\$75.2 M Emergency Rental Assistance 2 (ERA 2)** 



Breakdown of Housing Stability Services costs and obligated expenses within ERA 1 program

## **\$75.2 M Emergency Rental Assistance 2 (ERA 2)**

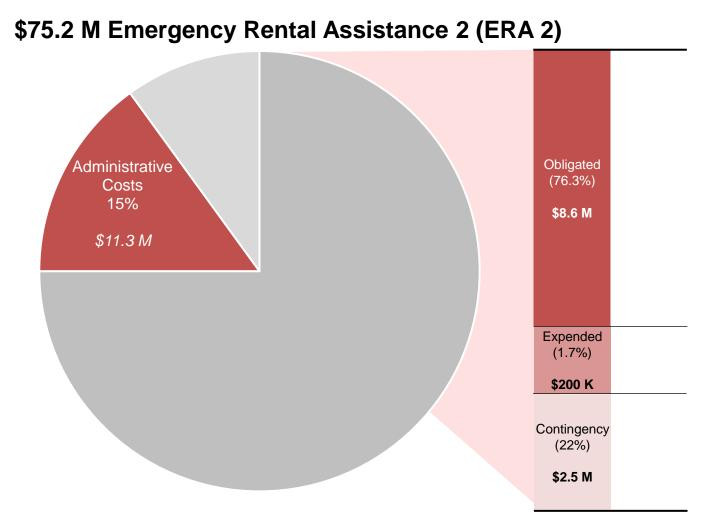


Obligated Detail		
Category	Amount	
Community Partnerships	\$1,237,681	
Total	\$1,237,681	

Expended Detail		
Category	Amount	
Community Partnerships	\$47,843	
Total	\$47,843	

Contingency Detail		
Category	Amount	
Contingency (Directed to Rent Assistance)	\$6,184,127	
Total	\$6,184,127	

Breakdown of administrative costs and obligated expenses within ERA 1 program



Obligated Detail		
Category	Amount	
Marketing and Outreach	\$269,020	
Project Management & Design	\$1,864,232	
Community Partnerships	\$2,415,621	
Operations & Logistics - HACC	\$4,056,376	
Total	\$8,605,249	

Expended Detail	
Category	Amount
Marketing and Outreach	\$80,980
Project Management & Design	\$32,030
Community Partnerships	\$79,714
Operations & Logistics - HACC	\$0
Total	\$192,724

Contingency Detail	
Category	Amount
Contingency (Directed to Rent Assistance)*	\$2,478,267
Total	\$2,478,267



# **SLFRF** Funding

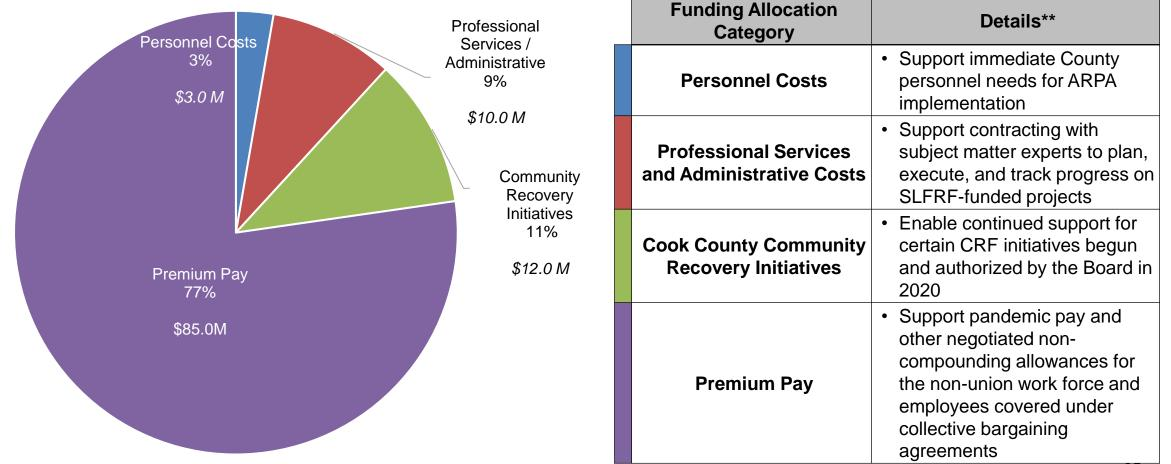
US Department of Treasury State & Local Fiscal Recovery Fund

Total Allocation: \$1,000,372,385.00

# State & Local Fiscal Recovery Fund: FY21 Board Approved Allocations

Breakdown of SLFRF funding allocations approved during July 29, 2021 and September 23, 2021 Board Meetings (Items 21-3657 and 21-4938)

### Up to \$110.0 M Approved SLFRF Funding Allocations

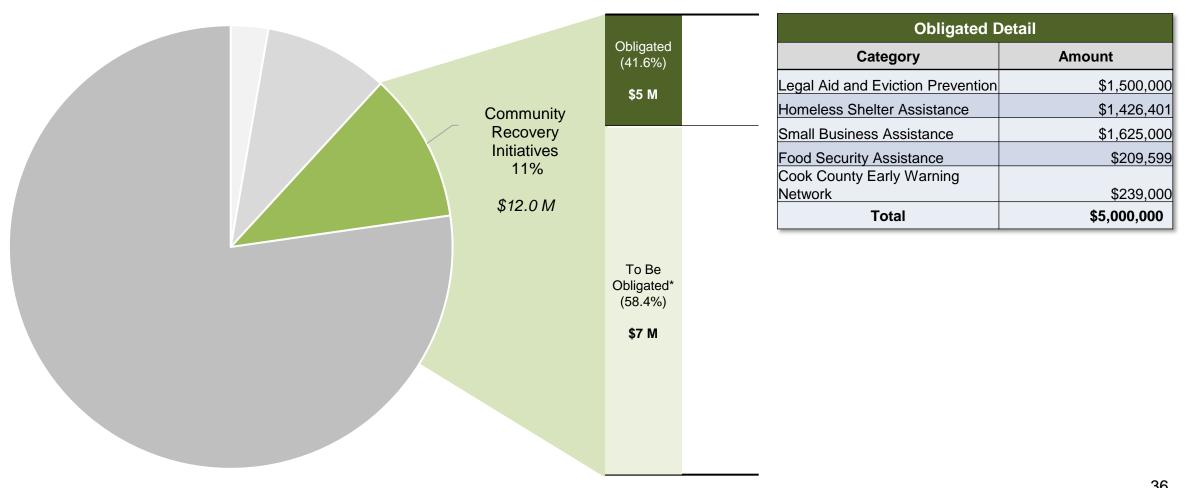


\* Cook County was allocated \$1,000,372,385.00 under SLFRF and has received 50% of the award allocation to-date, or \$500,186,192.50.

\*\* Additional detail regarding Cook County's plans for SLFRF funding was published as part of the Treasury Recovery Plan Performance Report on its website.

# State & Local Fiscal Recovery Fund: FY21 Expenses

#### Breakdown of Community Recovery Initiatives obligations and expenses



\* The remaining \$7M has been allocated to the Bureau of Economic Development for their Community Recovery Programs as part of the FY22 Appropriation Bill and Board Item 22-0691 approved at the December 2021 board meeting.

# State & Local Fiscal Recovery Fund: FY21 Expenses

#### Breakdown of Professional Services/Administrative obligations and expenses

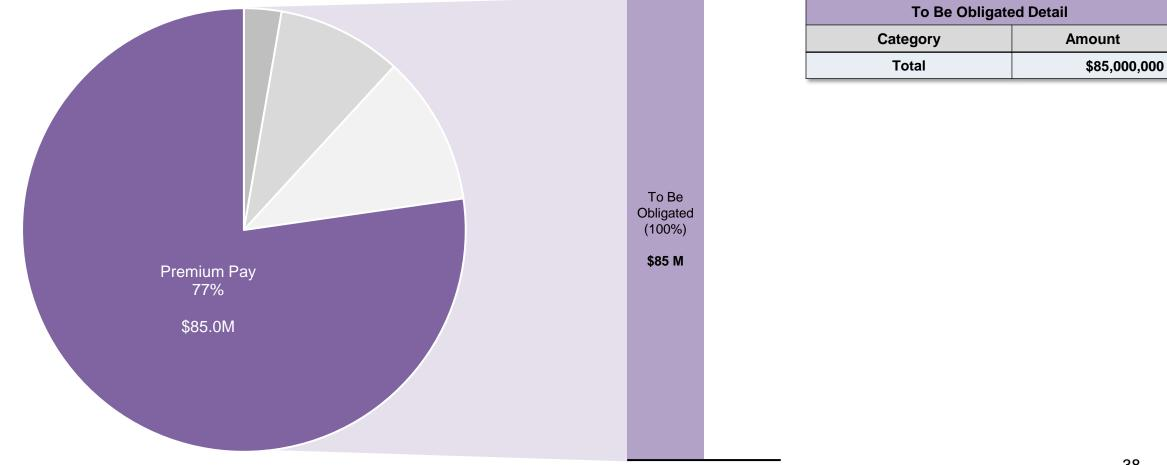
Professional Services / Administrative 9%	Obligated (18%) <b>\$1.8 M</b>	
\$10.0 M		Expended (0.2%) \$219 K
	To Be Obligated (81.8%) <b>\$7.98 M</b>	

Obligated Detail	
Category	Amount
Professional Services	\$1,820,169
Total	\$1,820,169

Expended Detail	
Category	Amount
Deloitte	\$219,015
Total	\$219,015

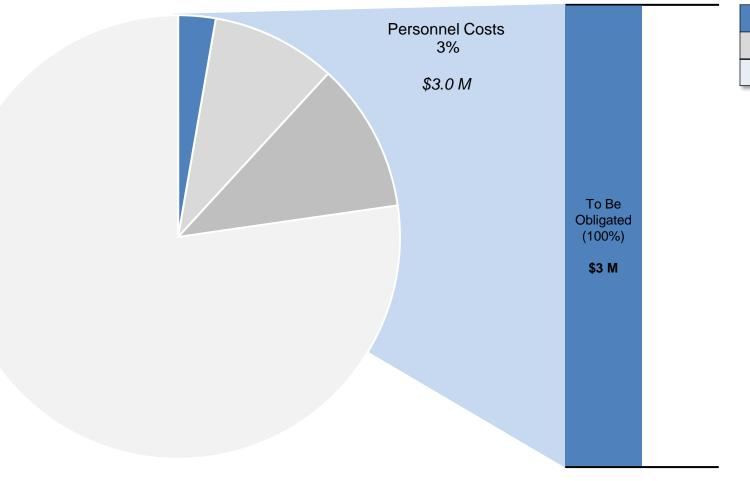
## State & Local Fiscal Recovery Fund: FY21 Expenses

#### Breakdown of Premium Pay obligations and expenses



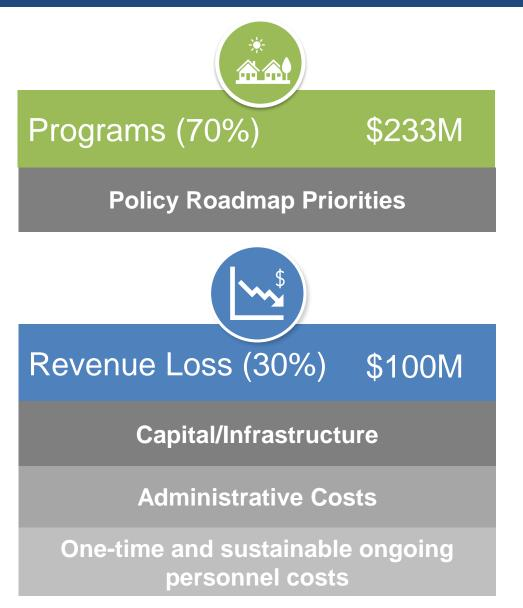
# State & Local Fiscal Recovery Fund: FY21 Expenses

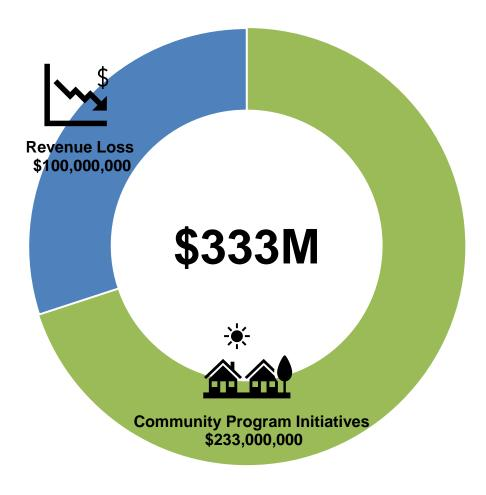
#### Breakdown of Personnel Costs obligations and expenses



To Be Obligated Detail	
Category	Amount
Total	\$3,000,000

### State & Local Fiscal Recovery Fund: FY22 Board Appropriated Allocations



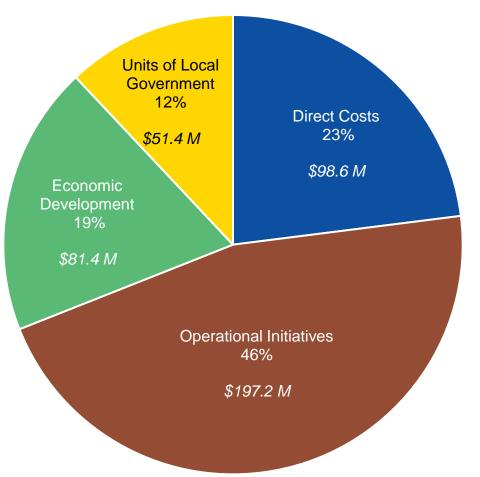




# Appendix

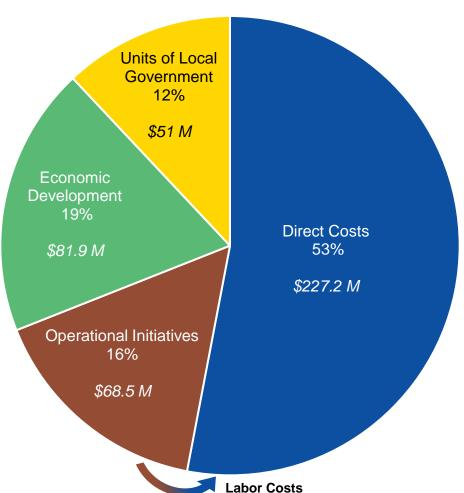
# CRF Allocations | Original

Cook County allocated its CARES Act funding to address several competing priorities



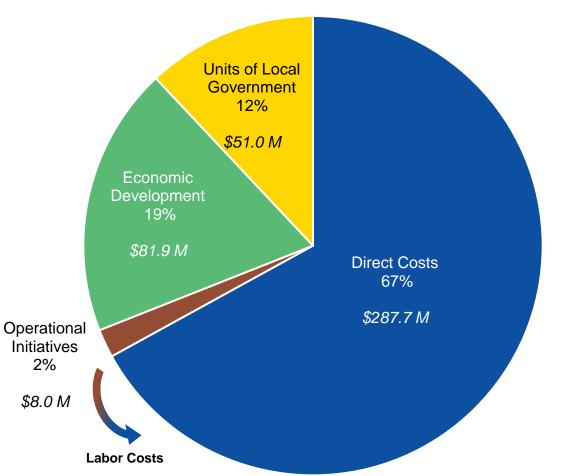
Program	Details
Direct Costs	<ul><li>Agency cost reimbursement</li><li>PPE/Cleaning Supplies</li></ul>
<b>Operational Initiatives</b>	<ul> <li>Labor costs</li> <li>Workspace redesign</li> <li>Telework capabilities</li> <li>Public Health initiatives</li> </ul>
Economic Development	<ul> <li>CC Recovery Loan Program</li> <li>Other short-term ED initiatives</li> </ul>
Units of Local Government	<ul><li>Cost Reimbursements</li><li>Future Expenses</li></ul>

Cook County updated its funding allocations early this fall to better reflect internal funding needs



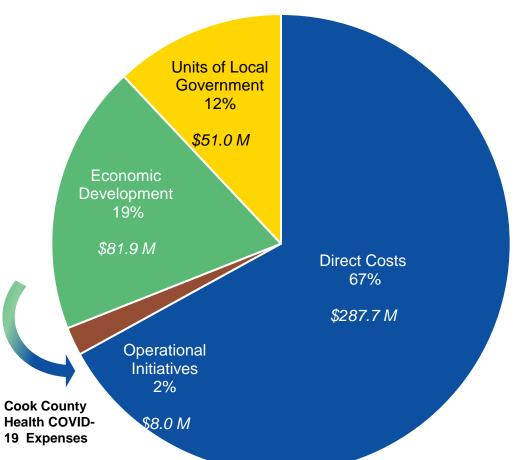
Program	Details
Direct Costs	<ul> <li>Labor costs</li> <li>Agency cost reimbursement</li> <li>PPE/Cleaning Supplies</li> <li>Technical Assistance</li> <li>Detention Center Costs</li> <li>Facility Cleaning/Security Costs</li> </ul>
Operational Initiatives	<ul> <li>Labor costs</li> <li>Workspace redesign</li> <li>Telework capabilities</li> <li>Public Health initiatives</li> </ul>
Economic Development	<ul> <li>CC Recovery Loan Program</li> <li>Other short-term ED initiatives</li> </ul>
Units of Local Government	<ul><li>Cost Reimbursements</li><li>Future Expenses</li></ul>

Cook County updated its funding allocations in November to better reflect internal funding needs



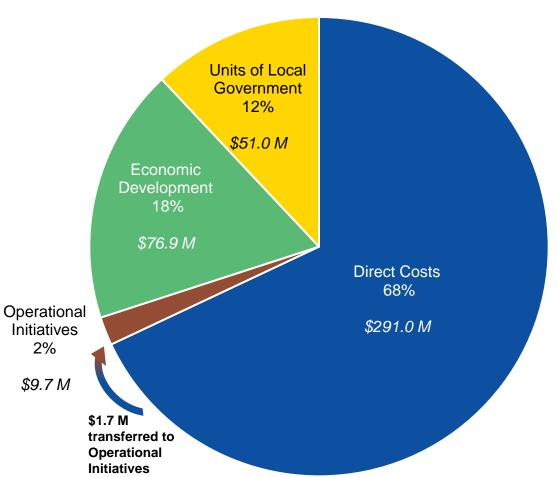
 Program	Details
Direct Costs	<ul> <li>Labor costs</li> <li>Agency cost reimbursement</li> <li>PPE/Cleaning Supplies</li> <li>Technical Assistance</li> <li>Detention Center Costs</li> <li>Facility Cleaning/Security Costs</li> </ul>
<b>Operational Initiatives</b>	<ul> <li>Workspace redesign</li> <li>Telework capabilities</li> <li>Public Health initiatives</li> </ul>
Economic Development	<ul><li>CC Recovery Loan Program</li><li>Other short-term ED initiatives</li></ul>
Units of Local Government	<ul><li>Cost Reimbursements</li><li>Future Expenses</li></ul>

Cook County updated its funding allocations in January to assist in Cook County Health COVID expenses



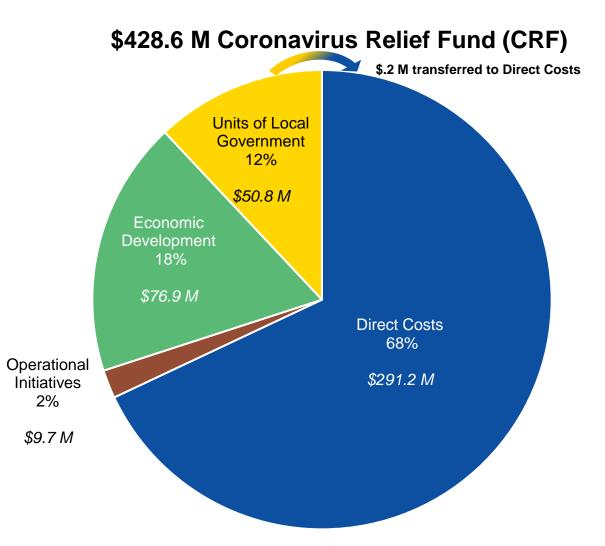
Program	Details
Direct Costs	<ul> <li>Labor costs</li> <li>Agency cost reimbursement</li> <li>PPE/Cleaning Supplies</li> <li>Technical Assistance</li> <li>Detention Center Costs</li> <li>Facility Cleaning/Security Costs</li> </ul>
Operational Initiatives	<ul> <li>Workspace redesign</li> <li>Telework capabilities</li> <li>Public Health initiatives</li> </ul>
Economic Development	<ul> <li>CC Recovery Loan Program</li> <li>Other short-term ED initiatives</li> </ul>
Units of Local Government	<ul><li>Cost Reimbursements</li><li>Future Expenses</li></ul>

Cook County updated its funding allocations in February to better reflect internal funding needs



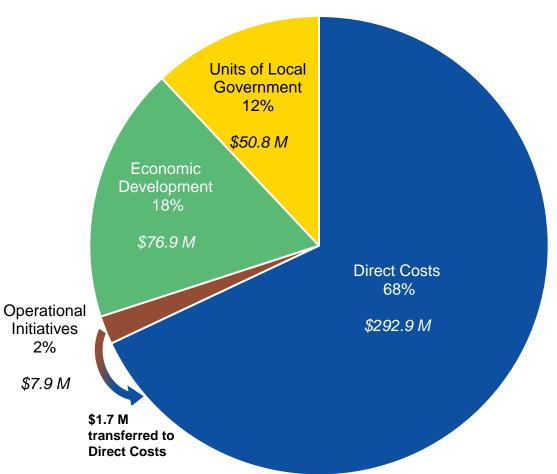
Program	Details
Direct Costs	<ul> <li>Labor costs</li> <li>Agency cost reimbursement</li> <li>PPE/Cleaning Supplies</li> <li>Technical Assistance</li> <li>Detention Center Costs</li> <li>Facility Cleaning/Security Costs</li> </ul>
Operational Initiatives	<ul> <li>Workspace redesign</li> <li>Telework capabilities</li> <li>Public Health initiatives</li> </ul>
Economic Development	<ul> <li>CC Recovery Loan Program</li> <li>Other short-term ED initiatives</li> </ul>
Units of Local Government	<ul><li>Cost Reimbursements</li><li>Future Expenses</li></ul>

Cook County updated its funding allocations in March to address internal and external funding needs



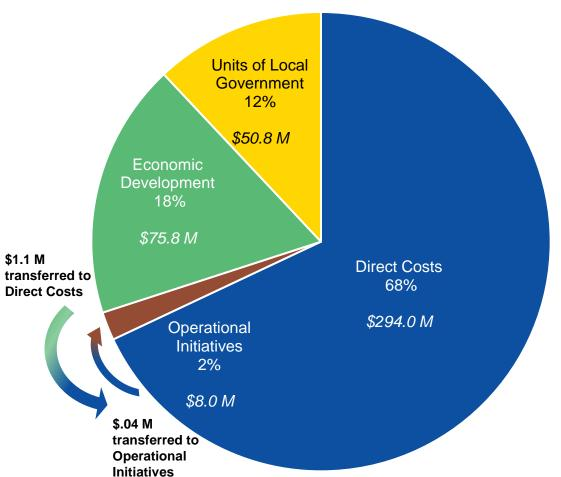
Program	Details
Direct Costs	<ul> <li>Labor costs</li> <li>Agency cost reimbursement</li> <li>PPE/Cleaning Supplies</li> <li>Technical Assistance</li> <li>Detention Center Costs</li> <li>Facility Cleaning/Security Costs</li> </ul>
Operational Initiatives	<ul> <li>Workspace redesign</li> <li>Telework capabilities</li> <li>Public Health initiatives</li> </ul>
Economic Development	<ul> <li>CC Recovery Loan Program</li> <li>Other short-term ED initiatives</li> </ul>
Units of Local Government	<ul><li>Cost Reimbursements</li><li>Future Expenses</li></ul>

Cook County updated its funding allocations in April to address internal funding needs



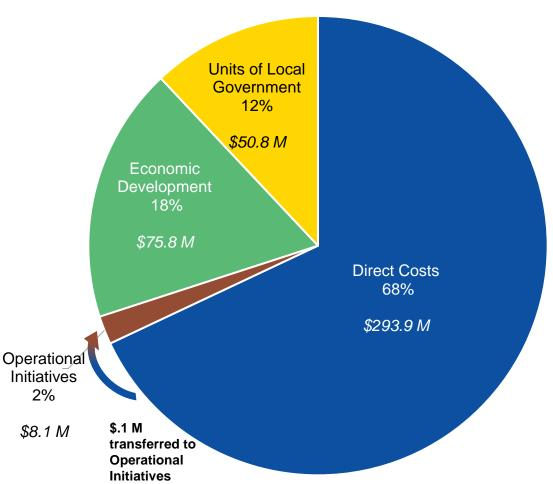
Program	Details
Direct Costs	<ul> <li>Labor costs</li> <li>Agency cost reimbursement</li> <li>PPE/Cleaning Supplies</li> <li>Technical Assistance</li> <li>Detention Center Costs</li> <li>Facility Cleaning/Security Costs</li> </ul>
Operational Initiatives	<ul> <li>Workspace redesign</li> <li>Telework capabilities</li> <li>Public Health initiatives</li> </ul>
Economic Development	<ul> <li>CC Recovery Loan Program</li> <li>Other short-term ED initiatives</li> </ul>
Units of Local Government	<ul><li>Cost Reimbursements</li><li>Future Expenses</li></ul>

Cook County updated its funding allocations in May to address internal and external funding needs



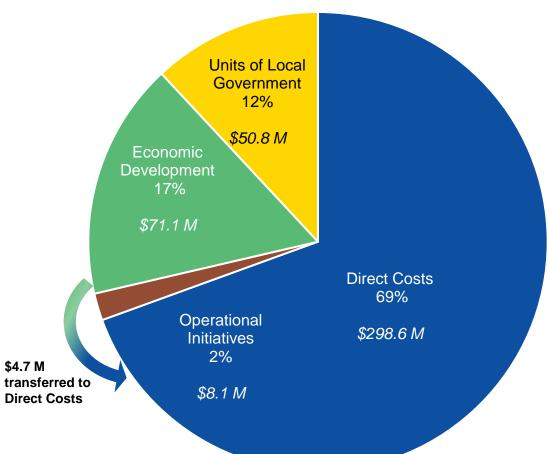
Program	Details
Direct Costs	<ul> <li>Labor costs</li> <li>Agency cost reimbursement</li> <li>PPE/Cleaning Supplies</li> <li>Technical Assistance</li> <li>Detention Center Costs</li> <li>Facility Cleaning/Security Costs</li> </ul>
Operational Initiatives	<ul> <li>Workspace redesign</li> <li>Telework capabilities</li> <li>Public Health initiatives</li> </ul>
Economic Development	<ul> <li>CC Recovery Loan Program</li> <li>Other short-term ED initiatives</li> </ul>
Units of Local Government	<ul><li>Cost Reimbursements</li><li>Future Expenses</li></ul>

Cook County updated its funding allocations in June to address internal funding needs



Program	Details
Direct Costs	<ul> <li>Labor costs</li> <li>Agency cost reimbursement</li> <li>PPE/Cleaning Supplies</li> <li>Technical Assistance</li> <li>Detention Center Costs</li> <li>Facility Cleaning/Security Costs</li> </ul>
Operational Initiatives	<ul> <li>Workspace redesign</li> <li>Telework capabilities</li> <li>Public Health initiatives</li> </ul>
Economic Development	<ul> <li>CC Recovery Loan Program</li> <li>Other short-term ED initiatives</li> </ul>
Units of Local Government	<ul><li>Cost Reimbursements</li><li>Future Expenses</li></ul>

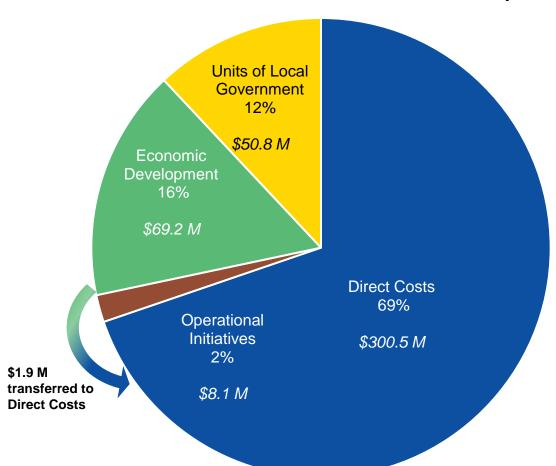
Cook County updated its funding allocations in September to address internal and external funding needs



\$428.6 M Coronavirus	Relief Fund (CRF)
-----------------------	-------------------

Program	Details		
Direct Costs	<ul> <li>Labor costs</li> <li>Agency cost reimbursement</li> <li>PPE/Cleaning Supplies</li> <li>Technical Assistance</li> <li>Detention Center Costs</li> <li>Facility Cleaning/Security Costs</li> </ul>		
Operational Initiatives	<ul> <li>Workspace redesign</li> <li>Telework capabilities</li> <li>Public Health initiatives</li> </ul>		
Economic Development	<ul> <li>CC Recovery Loan Program</li> <li>Other short-term ED initiatives</li> </ul>		
Units of Local Government	<ul><li>Cost Reimbursements</li><li>Future Expenses</li></ul>		

Cook County updated its funding allocations in November to address internal and external funding needs



Program	Details
Direct Costs	<ul> <li>Labor costs</li> <li>Agency cost reimbursement</li> <li>PPE/Cleaning Supplies</li> <li>Technical Assistance</li> <li>Detention Center Costs</li> <li>Facility Cleaning/Security Costs</li> </ul>
Operational Initiatives	<ul> <li>Workspace redesign</li> <li>Telework capabilities</li> <li>Public Health initiatives</li> </ul>
Economic Development	<ul><li>CC Recovery Loan Program</li><li>Other short-term ED initiatives</li></ul>
Units of Local Government	<ul><li>Cost Reimbursements</li><li>Future Expenses</li></ul>

### BED Allocations | Updated

#### BED allocations adjusted to reflect spend projections through November 30, 2021

Program	Sub Program	Allocation as of February 28, 2021	Allocation as of March 31, 2021	Allocation as of April 30, 2021	Allocation as of May 28, 2021	Allocation as of June 28, 2021	Allocation as of August 27, 2021	Allocation as of September 17, 2021	Allocation as of October 14, 2021	Allocation as of November 30, 2021
	Small Business Recovery Grant Program	\$19,110,000	\$20,110,000	\$23,110,000	\$23,110,000	\$23,110,000	\$21,710,000	\$21,710,000	\$20,110,000	\$20,979,910
Small Business	The Southland Equitable Recovery Stimulus Program	\$1,500,000	\$1,500,000	\$1,500,000	\$1,500,000	\$1,500,000	\$1,375,000	\$1,375,000	\$1,375,000	\$1,375,000
	CCCRF Business Loan Forgiveness Program	\$9,000,000	\$9,000,000	\$9,000,000	\$9,000,000	\$9,000,000	\$9,000,000	\$9,000,000	\$9,000,000	\$9,000,000
Workforce	Recovery Job Training and Placement Program	\$4,000,000	\$4,000,000	\$4,000,000	\$4,000,000	\$4,000,000	\$4,000,000	\$4,000,000	\$4,000,000	\$4,000,000
Heusing	Rental Assistance	\$10,000,000	\$10,000,000	\$5,695,611	\$5,695,611	\$5,695,611	\$5,695,611	\$5,695,611	\$5,695,611	\$5,695,611
Housing	Mortgage Assistance	\$15,500,000	\$15,500,000	\$7,088,242	\$7,088,242	\$7,088,242	\$7,088,242	\$7,088,242	\$7,088,242	\$7,088,242
	Homeless Shelter Assistance	\$6,617,500	\$6,767,500	\$6,742,500	\$6,742,500	\$6,742,500	\$8,542,500	\$8,542,500	\$8,510,330	\$8,012,032
Emergency	Housing Stability Assistance	\$1,077,000	\$1,577,000	\$3,077,000	\$3,077,000	\$3,077,000	\$3,427,000	\$3,427,000	\$3,427,000	\$2,981,793
Social Services	Food Security Assistance	\$1,100,000	\$1,250,000	\$1,250,000	\$1,250,000	\$1,250,000	\$1,250,000	\$1,250,000	\$1,250,000	\$1,040,401
	Resident Cash Assistance	\$11,240,500	\$8,639,103	\$8,639,103	\$8,639,103	\$8,639,103	\$8,639,103	\$8,639,103	\$8,639,103	\$8,639,103
Marketing	Program Marketing Expenses	\$163,947	\$165,956	\$164,062	\$164,062	\$164,062	\$164,062	\$164,062	\$164,062	\$164,062
Forest Preserve	Forest Preserve Experience				\$253,290	\$253,290	\$253,290	\$253,290	\$253,290	\$253,290
Unobligated	Unobligated Funds	\$0	\$0	\$5,502,957	\$5,280,193	\$5,280,193	\$4,685,303	\$0	\$0	\$0
Transferred	Transferred to Direct Costs	\$5,000,000	\$5,000,000	\$5,000,000	\$6,059,499	\$6,059,499	\$6,059,499	\$10,744,802	\$10,744,802	\$12,630,056

Expended Detail				
Unit of Government	Funding Awarded			
Acorn Public Library District	\$ 5,000.00			
Alsip Park District	\$ 5,000.00			
Alsip-Merrionette Park Public Library District	\$ 5,000.00			
Arlington Heights Park District	\$ 5,000.00			
Barrington Park District	\$ 5,000.00			
Barrington Township	\$ 5,000.00			
Bartlett Fire Protection District	\$ 44,500.00			
Bartlett Park District	\$ 5,000.00			
Bellwood Public Library	\$ 4,943.99			
Berkeley Public Library	\$ 5,000.00			
Berwyn Park District	\$ 5,000.00			
Blue Island Public Library	\$ 5,000.00			
Bridgeview Public Library	\$ 5,000.00			
Broadview Park District	\$ 5,000.00			
Broadview Public Library District	\$ 4,513.23			
Brookfield Public Library	\$ 4,841.06			

Expended Detail				
Unit of Government	Fun	ding Awarded		
Buffalo Grove Park District	\$	5,000.00		
Burbank Park District	\$	5,000.00		
Burr Ridge Park District	\$	5,000.00		
Central Stickney Fire Protection District	\$	5,900.00		
Central Stickney Park District	\$	3,075.71		
Chicago Ridge Park District	\$	5,000.00		
Chicago Ridge Public Library	\$	5,000.00		
Cicero Public Library	\$	5,000.00		
City of Berwyn	\$	800,351.45		
City of Blue Island	\$	710,816.33		
City of Burbank	\$	609,154.42		
City of Calumet City	\$	723,745.03		
City of Chicago Heights	\$	741,324.54		
City of Countryside	\$	180,517.75		
City of Des Plaines	\$	626,738.44		
City of Evanston	\$	631,214.31		

Expended Detail				
Unit of Government	Fun	ding Awarded		
City of Harvey	\$	779,053.57		
City of Hickory Hills	\$	345,091.40		
City of Hometown	\$	607,689.57		
City of Markham	\$	692,813.56		
City of Northlake	\$	380,441.03		
City of Oak Forest	\$	320,759.65		
City of Palos Heights	\$	300,985.47		
City of Palos Hills	\$	468,694.28		
City of Park Ridge	\$	385,903.17		
City of Prospect Heights	\$	343,113.47		
City of Rolling Meadows	\$	328,925.36		
Community Park District of La Grange Park	\$	5,000.00		
Country Club Hills	\$	532,024.91		
Deerfield Park District	\$	5,000.00		
Des Plaines Park District	\$	5,000.00		
Dolton Park District	\$	5,000.00		

Expended Detail				
Unit of Government	Fund	ding Awarded		
Dolton Public Library District	\$	5,000.00		
East Dundee & Countryside Fire Protection District	\$	5,000.00		
Eisenhower Public Library District	\$	5,000.00		
Elk Grove Village	\$	12,000.00		
Elk Grove Village Public Library	\$	5,000.00		
Elmhurst Park District	\$	5,000.00		
Elmwood Park Public Library	\$	4,481.04		
Evergreen Park Public Library	\$	5,000.00		
Forest Park Public Library	\$	4,266.32		
Forest Preserves of Cook County	\$	500,000.00		
Frankfort Square Park District	\$	5,000.00		
Franklin Park Public Library District	\$	5,000.00		
Glencoe Park District	\$	5,000.00		
Glencoe Public Library	\$	5,000.00		
Glenview Park District	\$	5,000.00		
Glenwood-Lynwood Public Library District	\$	4,761.13		

Expended Detail				
Unit of Government	Fun	ding Awarded		
Golf Maine Park District	\$	5,000.00		
Grande Prairie Public Library	\$	5,000.00		
Green Hills Public Library District	\$	5,000.00		
Hanover Park Park District	\$	5,000.00		
Hanover Township	\$	46,000.00		
Harvey Park District	\$	5,000.00		
Harvey Public Library District	\$	5,000.00		
Hickory Hills Park District	\$	5,000.00		
Hodgkins Park District	\$	5,000.00		
Hoffman Estates Park District	\$	5,000.00		
Homewood Flossmoor Park District	\$	5,000.00		
Homewood Public Library District	\$	5,000.00		
Indian Trails Public Library District	\$	5,000.00		
Inverness Park District	\$	5,000.00		
Justice Park District	\$	5,000.00		
Justice Public Library District	\$	5,000.00		

Expended Detail				
Unit of Government	Fund	ding Awarded		
Kenilworth Park District	\$	5,000.00		
La Grange Park Public Library District	\$	4,990.65		
La Grange Public Library	\$	5,000.00		
Lemont Park District	\$	5,000.00		
Lemont Township	\$	4,124.82		
Leyden Fire Protection District	\$	19,100.00		
Leyden Township	\$	5,000.00		
Lincolnwood Public Library District	\$	5,000.00		
Long Grove Fire Protection District	\$	5,000.00		
Maine Township	\$	5,000.00		
Markham Public Library	\$	5,000.00		
Maywood Park District	\$	5,000.00		
Maywood Public Library District	\$	5,000.00		
McCook Park District	\$	1,039.44		
McCook Public Library	\$	5,000.00		
Memorial Park District	\$	5,000.00		

Expended Detail				
Unit of Government	Fun	ding Awarded		
Metropolitan Water Reclamation District	\$	212,000.00		
Midlothian Park District	\$	5,000.00		
Midlothian Public Library	\$	5,000.00		
Mokena Fire Protection District	\$	5,000.00		
Morton Grove Park District	\$	5,000.00		
Mount Prospect Park District	\$	5,000.00		
Mount Prospect Public Library	\$	5,000.00		
Niles Park District	\$	5,000.00		
Niles-Maine District Library	\$	5,000.00		
North Berwyn Park District	\$	5,000.00		
North Maine Fire Protection District	\$	37,400.00		
North Palos Fire Protection District	\$	36,000.00		
North Riverside Public Library District	\$	5,000.00		
Northbrook Park District	\$	5,000.00		
Northbrook Public Library	\$	5,000.00		
Northfield Park District	\$	5,000.00		

Expended Detail				
Unit of Government	Fun	ding Awarded		
NorthLake Fire Protection District	\$ 19,600.00			
Northlake Public Library District	\$	5,000.00		
Oak Forest Park District	\$	5,000.00		
Oak Park Public Library	\$	5,000.00		
Oak Park Township	\$	38,000.00		
Orland Fire District	\$	136,200.00		
Orland Park Public Library	\$	5,000.00		
Orland Township	\$	22,592.02		
Palatine Park District	\$	5,000.00		
Palatine Rural Fire Protection District	\$	30,100.00		
Palatine Township	\$	5,000.00		
Palos Fire Protection District	\$	24,200.00		
Palos Heights Fire Protection District	\$	23,900.00		
Palos Heights Public Library	\$	5,000.00		
Palos Park Public Library	\$	3,305.75		
Palos Township	\$	11,000.00		

Expended Detail				
Unit of Government	Fun	ding Awarded		
Park District of Forest Park	\$	5,000.00		
Park District of Franklin Park	\$	5,000.00		
Park District of La Grange	\$	5,000.00		
Park District of Oak Park	\$	5,000.00		
Park Forest Public Library	\$	5,000.00		
Park Ridge Park District	\$	5,000.00		
Park Ridge Public Library	\$	5,000.00		
Pleasant Dale Park District	\$	5,000.00		
Pleasantview Fire Protection	\$	38,000.00		
Poplar Creek Public Library District	\$	5,000.00		
Prairie Trails Public Library District	\$	5,000.00		
Prospect Heights Fire Protection District	\$	40,500.00		
Prospect Heights Park District	\$	5,000.00		
Proviso Township	\$	5,000.00		
Rich Township	\$	20,000.00		
Richton Park Public Library District	\$	5,000.00		

Expended Detail				
Unit of Government	Fun	ding Awarded		
River Forest Public Library	\$	5,000.00		
River Grove Public Library District	\$	3,623.51		
Riverdale Public Library District	\$	5,000.00		
Riverside Public Library	\$	5,000.00		
Riverside Township	\$	5,000.00		
Robbins Park District	\$	5,000.00		
Roberts Park Fire Protection District	\$	50,200.00		
Rolling Meadows Park District	\$	5,000.00		
Roselle Public Library	\$	5,000.00		
Salt Creek Rural Park District	\$	5,000.00		
Sauk Village	\$	599,027.95		
Schaumburg Township	\$	35,000.00		
Schaumburg Township District Library	\$	5,000.00		
Skokie Park District	\$	5,000.00		
Skokie Public Library	\$	5,000.00		
South Barrington Park District	\$	5,000.00		

Expended Detail				
Unit of Government	nding Awarded			
South Holland Public Library	\$ 5,000.00			
Stickney Township	\$	5,000.00		
Stickney-Forest View Public Library	\$	4,464.78		
Streamwood Park District	\$	5,000.00		
Summit Park District	\$	4,595.00		
Summit Public Library District	\$	3,253.35		
Thornton Public Library	\$	3,613.31		
Thornton Township	\$	57,000.00		
Tinley Park-Park District	\$	5,000.00		
Town of Cicero	\$ 1,074,912.77			
Tri-State Fire Protection District	\$	12,300.00		
Veteran Parks District	\$	5,000.00		
Village of Buffalo Grove	\$	120,268.08		
Village of Alsip	\$	300,448.31		
Village of Arlington Heights	\$	601,733.65		
Village of Barrington	\$	65,572.86		

Expended Detail				
Unit of Government Funding Awarde				
Village of Barrington Hills	\$	28,720.85		
Village of Bartlett	\$	156,006.86		
Village of Bedford Park	\$	223,212.37		
Village of Bellwood	\$	611,698.99		
Village of Berkeley	\$	204,956.06		
Village of Bridgeview	\$	440,754.61		
Village of Broadview	\$	501,935.86		
Village of Brookfield	\$	461,242.95		
Village of Burnham	\$	624,827.81		
Village of Burr Ridge	\$	42,876.35		
Village of Calumet Park	\$	464,761.73		
Village of Chicago Ridge	\$	591,104.32		
Village of Crestwood	\$	357,018.22		
Village of Deerfield	\$	13,768.37		
Village of Dixmoor	\$	537,320.86		
Village of Dolton	\$	759,474.52		

Expended Detail				
Unit of Government	Fund	ding Awarded		
Village of East Hazel Crest	\$	347,139.94		
Village of Elk Grove	\$	376,701.76		
Village of Elmwood Park	\$	547,329.30		
Village of Evergreen Park	\$	377,193.77		
Village of Flossmoor	\$	221,789.61		
Village of Ford Heights	\$	606,278.38		
Village of Forest Park	\$	307,976.31		
Village of Forest View	\$	127,171.33		
Village of Franklin Park	\$	316,307.51		
Village of Glencoe	\$	71,528.41		
Village of Glenview	\$	432,229.37		
Village of Glenwood	\$	397,174.03		
Village of Golf	\$	29,742.75		
Village of Hanover Park	\$	263,480.63		
Village of Harwood Heights	\$	276,263.63		
Village of Hazel Crest	\$	588,961.02		

Expended Detail				
Unit of Government	Fun	ding Awarded		
Village of Hillside	\$	259,069.99		
Village of Hinsdale	\$	30,358.09		
Village of Hodgkins	\$	179,372.20		
Village of Hoffman Estates	\$	438,795.15		
Village of Homewood	\$	448,731.52		
Village of Indian Head Park	\$	115,533.82		
Village of Inverness	\$	92,630.72		
Village of Justice	\$	509,151.16		
Village of Kenilworth	\$	34,029.39		
Village of La Grange	\$	221,122.55		
Village of La Grange Park	\$	334,534.31		
Village of Lansing	\$	522,341.94		
Village of Lemont	\$	195,668.71		
Village of Lincolnwood	\$	277,113.95		
Village of Lynwood	\$	540,904.97		
Village of Lyons	\$	466,285.13		

Expended Detail				
Unit of Government Funding Awarde				
Village of Matteson	\$	356,723.20		
Village of Maywood	\$	697,513.71		
Village of McCook	\$	80,042.36		
Village of Melrose Park	\$	669,556.39		
Village of Merrionette Park	\$	267,696.19		
Village of Midlothian	\$	378,510.34		
Village of Morton Grove	\$	354,243.43		
Village of Mount Prospect	\$	514,578.25		
Village of Niles	\$	\$ 531,411.14		
Village of Norridge	\$	\$ 362,533.02		
Village of North Riverside	\$	198,278.21		
Village of Northbrook	\$	317,837.11		
Village of Northfield	\$	58,633.11		
Village of Oak Lawn	\$	692,838.16		
Village of Oak Park	\$	462,182.53		
Village of Olympia Fields	\$	181,184.92		

Expended Detail				
Unit of Government Funding Awa				
Village of Orland Hills	\$	164,705.78		
Village of Orland Park	\$	487,099.25		
Village of Palatine	\$	558,761.23		
Village of Palos Park	\$	180,866.08		
Village of Park Forest	\$	584,910.11		
Village of Phoenix	\$	545,212.76		
Village of Posen	\$	528,665.06		
Village of Richton Park	\$	461,278.26		
Village of River Forest	\$	112,941.95		
Village of River Grove	\$	470,813.79		
Village of Riverdale	\$	667,654.91		
Village of Riverside	\$	136,718.94		
Village of Robbins	\$	667,046.58		
Village of Roselle	\$	47,459.57		
Village of Rosemont	\$	273,317.23		
Village of Schaumburg	\$	568,426.86		

Expended Detail				
Unit of Government	Fun	ding Awarded		
Village of Schiller Park	\$	286,974.29		
Village of Skokie	\$	545,358.12		
Village of South Barrington	\$	8,279.06		
Village of South Chicago Heights	\$	517,671.01		
Village of South Holland	\$	567,599.78		
Village of Steger	\$	172,531.82		
Village of Stickney	\$	555,051.86		
Village of Stone Park	\$	596,689.68		
Village of Streamwood	\$	473,512.78		
Village of Summit	\$	641,244.46		
Village of Thornton	\$	293,150.09		
Village of Tinley Park	\$	395,275.56		
Village of University Park	\$	29,348.33		
Village of Westchester	\$	285,144.03		
Village of Western Springs	\$	127,956.91		
Village of Wheeling	\$	633,226.91		

Expended Detail				
Unit of Government	nent Funding Awarded			
Village of Willow Springs	\$	141,595.91		
Village of Wilmette	\$	201,608.77		
Village of Winnetka	\$	106,966.73		
Village of Worth	\$	274,025.91		
Westchester Park District	\$	5,000.00		
Westchester Public Library	\$ 5,000.0			
Western Springs Park District	\$ 5,000.0			
Wheeling Park District	\$ 5,000.00			
Wheeling Township	\$ 5,000.00			
William Leonard Public Library District	\$-			
Winnetka Park District	\$	5,000.00		
Winnetka-Northfield Public Library District	\$ 5,000.00			
Worth Park District	\$	5,000.00		
Worth Township	\$	23,000.00		

### FEMA Update for FY2020 Non-Personnel\* Expenditures

#### FY2020 non-personnel FEMA submissions and reimbursements through December 17, 2021 total \$7,338,734

Project Worksheet	Department(s)	Project Value	Expected Reimbursement (100%)**	Received to Date	Submitted to FEMA	Approval Status
MS-01	County-wide Public Safety PPE	\$602,104	\$602,104	\$602,104	Yes	Reimbursed
MS-01.2	Medical Examiner	\$1,334,509	\$1,334,509	\$1,334,509	Yes	Reimbursed
MS-01.3	DEMRS	\$462,571	\$139,477****	\$139,477	Yes	Reimbursed
MS-02***	Cook County Health - Pharmaceuticals	\$885,882	\$334,332	\$334,332	Yes	Reimbursed
MS-03	Cook County Health - PPE	\$1,217,719	\$1,217,719	\$1,217,719	Yes	Reimbursed
MS-04	Department of Facility Management	\$1,453,541	\$0	\$0	Yes	Moved to CRF****
MS-05	Cook County Health - Supplies	\$88,433	\$88,433	\$88,433	Yes	Reimbursed
MS-06	Corrections & Law Enforcement	\$254,194	\$254,194	\$254,194	Yes	Reimbursed
MS-07	All Other Departments	\$233,880	\$0	\$0	Yes	Moved to CRF*****
MS-08***	Cook County Health – Community Based Testing	\$348,057	\$122,087	\$122,087	Yes	Reimbursed
MS-09	Cook County Health – Extra Transactions	\$39,486	\$39,486	\$39,486	Yes	Reimbursed
C-01	Cook County Health - Patient Services	\$3,206,393	\$3,206,393	\$3,206,393	Yes	Reimbursed
Project Workshe	et Categories: MS = Materials & Supplies; C = Contracts	\$10,126,769	7,338,734	\$7,338,734		

\* Note project worksheets (PW) listed are for reimbursement of non-personnel expenditures incurred in fiscal year 2020. PW value may vary from month-to-month as transactions are added or removed from a PW. \*\* Per President Biden's Executive Order issued on 2/3/2021, FEMA reimbursement matches were increased to 100%.

\*\*\* For these PWs, to avoid duplication of benefits, as applicable, deductions were applied based on reimbursement ratios from Medicare, Medicaid, insurance programs; or from the US HHS Provider Relief Fund (PRF). For applicable PWs, based on current assessment of charge ratios from the applicable hospitals, it is estimated that approximately 62% of the expense value may be reimbursed by Medicare, Medicaid, or insurance programs and would thus not be covered by FEMA and CRF. PRF information and guidance is in flux and is being closely monitored for possible impact to CCH PWs.

\*\*\*\* Expected reimbursement for MS-01.3 DEMRS PW updated to reflect County proactively removing \$323,094 from FEMA submission to CRF due to changes in FEMA guidance.

\*\*\*\*\* Expenses submitted under MS-04 were transferred to the CRF grant due to changes in FEMA guidance and in the interest of maximizing funding sources.

\*\*\*\*\*\* FEMA issued a Determination Memo on MS-07 – All Other Departments deeming the PW costs ineligible due to FEMA viewing the costs as increased operating costs. The costs contained in this PW are eligible for CRF and were transferred to the CRF grant.

### FEMA Update for FY2021 Non-Personnel\* Expenditures

FY2021 non-personnel FEMA submissions and reimbursements through December 17, 2021 total \$17,759,409 and \$418,334, respectively

Project Worksheet	Department(s)	Project Value	Expected Reimbursement (100%)**	Received to Date	Submitted to FEMA	Approval Status
MedEx-02	Medical Examiner	\$392,085	\$392,085	\$0	Yes	Obligated
MedEx-03	Medical Examiner	\$371,176	\$371,176	\$0	Yes	FEMA Review
C-02	Contract Nurses (non-vaccination)	\$10,091,330	\$10,091,330	\$0	Yes	FEMA Review
C-03	Contract Nurses (non-vaccination)	\$5,232,148	\$5,232,148	\$0	Yes	FEMA Review
MS-10	CCH - Pharmaceuticals	\$62,858	\$62,858	\$62,858	Yes	Reimbursed
MS-11	CCH - Non-Pharmaceuticals	\$426,180	\$426,180	\$0	Yes	FEMA Review
SOO-1	Safe Opening and Operations	\$355,476	\$355,476	\$355,476	Yes	Reimbursed
SOO-2	Safe Opening and Operations	\$828,156	\$828,156	\$0	Yes	FEMA Review
		\$17,759,409	\$17,759,409	\$418,334		

Project Worksheet Categories: MS = Materials & Supplies; C = Contracts

\* Note project worksheets (PW) listed are for reimbursement of non-personnel expenditures incurred in fiscal year 2021. PW value may vary from month-to-month as transactions are added or removed from a PW.

### FEMA Update for FY2020 Public Safety Personnel Expenditures

FY2020 Public Safety personnel FEMA submissions and reimbursements through December 17, 2021 total \$20,176,616 and \$285,315, respectively

Project Worksheet*	Department(s)	Project Value**	Expected Reimbursement (100%)***	Received to Date	Submitted to FEMA	Approval Status
L-01.A	Sheriff Labor – March 2020	\$137,165	\$137,165	\$0	Yes	FEMA Review
L-01.B	Sheriff Labor – April 2020	\$1,526,412	\$1,526,412	\$0	Yes	FEMA Review
L-01.C	Sheriff Labor – May 2020	\$1,544,129	\$1,544,129	\$0	Yes	FEMA Review
L-01.D	Sheriff Labor – June 2020	\$1,953,410	\$1,953,410	\$0	Yes	FEMA Review
L-01.E	Sheriff Labor – July 2020	\$2,865,784	\$2,865,784	\$0	Yes	FEMA Review
L-01.F	Sheriff Labor – August 2020	\$2,961,251	\$2,961,251	\$0	Yes	FEMA Review
L-01.G	Sheriff Labor – September 2020	\$2,806,548	\$2,806,548	\$0	Yes	FEMA Review
L-01.H	Sheriff Labor – October 2020	\$2,589,637	\$2,589,637	\$0	Yes	FEMA Review
L-01.I	Sheriff Labor – November 2020	\$3,506,965	\$3,506,965	\$0	Yes	FEMA Review
L-03.A	Medical Examiner Labor – March-June 2020	\$197,436	\$197,436	\$197,436	Yes	Reimbursed
L-03.B	Medical Examiner Labor – July-November 2020	\$87,879	\$87,879	\$87,879	Yes	Reimbursed
		\$20,176,616	\$20,176,616	\$285,315		

#### Project Worksheet Category: L = Overtime Personnel Costs

\* Project worksheets (PW) listed are for reimbursement of personnel overtime expenditures incurred in fiscal year 2020. Project value is determined through reconciliation between timesheets and payroll for eligible overtime, aligning hours to specific COVID-related activities, and comparing against existing Collective Bargaining Agreements (CBAs) and other personnel policies.

\*\* PW value may vary as reconciliation between timekeeping systems, payroll records, and activity records are completed for a PW.

### FEMA Update for FY2020 Public Health Personnel Expenditures

#### FY2020 Public Health personnel FEMA submissions and reimbursements through December 17, 2021 total \$17,829,276

Project Worksheet*	Department(s)	Project Value**	Expected Reimbursement (100%)***	Received to Date	Submitted to FEMA	Approval Status
L-02.A	Cook County Health Labor – March 2020	\$559,191	\$559,191	\$559,191	Yes	Reimbursed
L-02.B	Cook County Health Labor – April 2020	\$1,172,206	\$1,172,206	\$1,172,206	Yes	Reimbursed
L-02.C	Cook County Health Labor – May 2020	\$2,381,513	\$2,381,513	\$2,381,513	Yes	Reimbursed
L-02.D	Cook County Health Labor – June 2020	\$3,822,608	\$3,822,608	\$3,822,608	Yes	Reimbursed
L-02.E	Cook County Health Labor – July 2020	\$1,502,044	\$1,502,044	\$1,502,044	Yes	Reimbursed
L-02.F	Cook County Health Labor – August 2020	\$1,622,657	\$1,622,657	\$1,622,657	Yes	Reimbursed
L-02.G	Cook County Health Labor – September 2020	\$1,968,571	\$1,968,571	\$1,968,571	Yes	Reimbursed
L-02.H	Cook County Health Labor – October 2020	\$1,969,511	\$1,969,511	\$1,969,511	Yes	Reimbursed
L-02.I	Cook County Health Labor – November 2020	\$2,830,975	\$2,830,975	\$2,830,975	Yes	Reimbursed
		\$17,829,276	\$17,829,276	\$17,829,276		

#### Project Worksheet Category: L = Overtime Personnel Costs

\* Project worksheets (PW) listed are for reimbursement of personnel overtime expenditures incurred in fiscal year 2020. Project value is determined through reconciliation between timesheets and payroll for eligible overtime, aligning hours to specific COVID-related activities, and comparing against existing Collective Bargaining Agreements (CBAs) and other personnel policies.

\*\* PW value may vary as reconciliation between timekeeping systems, payroll records, and activity records are completed for a PW.

### FEMA Update for FY2021 Public Safety Personnel Expenditures

FY2021 Public Safety personnel FEMA submissions and reimbursements through December 17, 2021 total \$16,320,879 and \$30,505, respectively

Project Worksheet*	Department(s)	Project Value**	Expected Reimbursement (100%)***	Received to Date	Submitted to FEMA	Approval Status
L-01.J	Sheriff Labor – December 2020 – January 2021	\$3,701,793	\$4,718,240	\$0	Yes	FEMA Review
L-01.K	Sheriff Labor – February 2021	\$1,762,630	\$2,061,065	\$0	Yes	FEMA Review
L-01.L	Sheriff Labor – March 2021	\$1,816,658	\$2,021,075	\$0	Yes	FEMA Review
L-01.M	Sheriff Labor – April 2021	\$1,785,021	\$1,785,021	\$0	Yes	FEMA Review
L-01.N	Sheriff Labor – May 2021	\$1,711,888	\$1,711,888	\$0	Yes	FEMA Review
L-01.O	Sheriff Labor – June 2021	\$2,706,299	\$2,706,299	\$0	Yes	FEMA Review
L-01.P	Sheriff Labor – July 2021	\$1,371,644	\$1,371,644	\$0	Yes	FEMA Review
L-01.Q	Sheriff Labor – August 2021	\$1,434,441	\$1,434,772	\$0	Yes	FEMA Review
L-03.C	Medical Examiner – December-March	\$30,505	\$30,505	\$30,505	Yes	Reimbursed
	·	\$16,320,879	\$16,320,879	\$30,505		

#### Project Worksheet Category: L = Overtime Personnel Costs

\* Project worksheets (PW) listed are for reimbursement of personnel overtime expenditures incurred in fiscal year 2021. Project value is determined through reconciliation between timesheets and payroll for eligible overtime, aligning hours to specific COVID-related activities, and comparing against existing Collective Bargaining Agreements (CBAs) and other personnel policies.

\*\* PW value may vary as reconciliation between timekeeping systems, payroll records, and activity records are completed for a PW.

### FEMA Update for FY2021 Public Health Personnel Expenditures

FY2021 Public Health personnel FEMA submissions and reimbursements through December 17, 2021 total \$11,768,052 and \$6,963,984, respectively

Project Worksheet*	Department(s)	Project Value**	Expected Reimbursement (100%)***	Received to Date	Submitted to FEMA	Approval Status
L-02.J	Cook County Health Labor – December-January	\$3,627,356	\$3,627,356	\$3,627,356	Yes	Reimbursed
L-02.K	Cook County Health Labor – February 2021	\$1,879,081	\$1,879,081	\$1,879,081	Yes	Reimbursed
L-02.L	Cook County Health Labor – March 2021	\$731,442	\$731,442	\$731,442	Yes	Reimbursed
L-02.M	Cook County Health Labor – April 2021	\$726,105	\$726,105	\$726,105	Yes	Reimbursed
L-02.N	Cook County Health Labor – May 2021	\$795,332	\$795,332	\$0	Yes	Obligated
L-02.0	Cook County Health Labor – June 2021	\$1,394,434	\$1,394,434	\$0	Yes	FEMA Review
L-02.P	Cook County Health Labor – July 2021	\$923,142	\$923,142	\$0	Yes	FEMA Review
L-02.Q	Cook County Health Labor – August 2021	\$845,734	\$845,734	\$0	Yes	FEMA Review
L-02.R	Cook County Health Labor – September 2021	\$845,426	\$845,426	\$0	Yes	FEMA Review
		\$11,768,052	\$11,768,052	\$6,963,984		

#### Project Worksheet Category: L = Overtime Personnel Costs

\* Project worksheets (PW) listed are for reimbursement of personnel overtime expenditures incurred in fiscal year 2021. Project value is determined through reconciliation between timesheets and payroll for eligible overtime, aligning hours to specific COVID-related activities, and comparing against existing Collective Bargaining Agreements (CBAs) and other personnel policies.

\*\* PW value may vary as reconciliation between timekeeping systems, payroll records, and activity records are completed for a PW.