







Pace Suburban Bus 550 West Algonquin Road Arlington Heights, IL 60005

(847) 364-8130

To view the full budget document, visit Pace's website at PaceBus.com



2016 Pace Suburban Service **Budget and Regional ADA Paratransit Budget**

2016 Operating & Capital **Program**

2016-2018 Business Plan for Operations

> 2016-2020 Capital **Business Plan**

Proposed Program October 2015

Budget and Fare Policy Hearings

McHenry County

City of Chicago - North

Public hearings on Pace's 2016 proposed Suburban Services budget and Regional ADA Paratransit budget will be held

DuPage County Monday, October 19, 2015 DuPage County Government Center Auditorium

421 N. County Farm Rd., Wheaton 4:30pm - 6:30pm

Tuesday, October 20, 2015 Crystal Lake Municipal Complex Council Chambers 100 W. Woodstock St., Crystal Lake

4:30pm - 5:30pm Wednesday, October 21, 2015 Sulzer Regional Library 4455 N. Lincoln Ave., Chicago

11:00am - 1:00pm Wednesday, October 21, 2015 Howard Mohr Community Center 7640 Jackson Blvd., Forest Park West Cook County 4:00pm - 6:00pm

Thursday, October 22, 2015 Lake County Waukegan Public Library Main Floor Classroom A/B 128 N. County St., Waukegan 3:00pm - 5:00pm

Thursday, October 22, 2015 Oak Lawn Village Hall Southwest Cook County Board Room (second floor) 9446 S. Raymond Ave., Oak Lawn 4:00pm – 6:00pm

Monday, October 26, 2015 Joliet Public Library Meeting Rm. B (second level) 150 N. Ottawa St., Joliet Will County 4:00pm – 6:00pm

South Cook County Monday, October 26, 2015 Homewood Village Hall, Board Rm. 2020 Chestnut Rd., Homewood 4:00pm - 6:00pm

Tuesday, October 27, 2015Pace Headquarters, Board Room North Cook County 550 W. Algonquin Rd., Arlington Hts. 4:00pm - 6:00pm

Tuesday, October 27, 2015 City of Chicago - South Olive Harvey College, Cafeteria 10001 S. Woodlawn, Chicago 6:00pm – 8:00pm

Wednesday, October 28, 2015 Garfield Park Conservatory City of Chicago - West Community Room 300 N. Central Park Ave., Chicago 2:00pm - 4:00pm

City of Chicago - Southwest Thursday, October 29, 2015 Arturo Velasquez Institute Conference Center 2800 S. Western Ave., Chicago

3:00pm - 5:00pm Thursday, October 29, 2015 Kane County Government Center Auditorium 719 S. Batavia Ave., Geneva

4:00pm - 6:00pm

2016 REGIONAL ADA PARATRANSIT SUMMARY



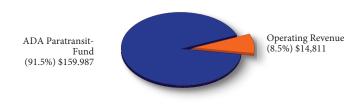
2016 Rudget

Kane County

2016 Regional ADA Paratransit Operating Budget

Sources of Funds (000's)

Total \$174,798

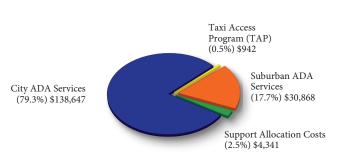


ADA funding is at \$174.798 million for 2016. Pace expects ridership demand to grow by 5.1% in 2016 reaching over 4 million trips.

ADA fares will remain stable in 2016 and service levels will increase to meet demand.

Uses of Funds (000's)

Total \$174,798



The majority (79%) of the ADA budget is spent on services in the City of Chicago. Suburban ADA services comprise 18% of program costs. The Taxi Access Program (TAP) operates only in the City of Chicago.

2016 Regional ADA Paratransit Service Budget - City/Suburban Details (000's)

		2015 Estimate			<u>2016 Budget</u>			
Revenue	<u>City</u>	Suburban	Region <u>Total</u>	<u>City</u>	Suburban	Region Total	Net Change 2015-2016	
Fares—Contract	\$8,375	\$2,306	\$10,681	\$8,793	\$2,444	\$11,237	\$556	
Fares—TAP	180	0	180	180	0	180	0	
RTA Certification	1,273	425	1,698	1,375	440	1,815	117	
Medicaid	1,485	0	1,485	1,485	0	1,485	0	
Investment Income	85	0	85	94	0	94	9	
Total Revenue	\$11,398	\$2,731	\$14,129	\$11,927	\$2,884	\$14,811	\$682	
Expenses								
Contract Services	\$121,185	\$25,487	\$146,672	\$130,826	\$26,404	\$157,230	\$10,558	
TAP Services	942	0	942	942	0	942	0	
Fuel	0	2,672	2,672	0	3,258	3,258	586	
Insurance	282	0	282	272	0	272	(10)	
Administration	5,713	683	6,396	6,216	802	7,018	622	
RTA Certification	1,168	390	1,558	1,261	404	1,665	107	
Other	70	0	70	72	0	72	2	
ADA Support Allocation	0	0	4,457	0	0	4,341	(116)	
Total Expenses	\$129,360	\$29,232	\$163,049	\$139,589	\$30,868	\$174,798	\$11,749	
Funding Requirement	\$117,962	\$26,501	\$148,920	\$127,662	\$27,984	\$159,987	\$11,067	
Public Funding	\$0	\$0	\$148,920	\$0	\$0	\$159,987	\$11,067	
Net Funding Available	0	0	0	0	0	0	0	
Recovery Ratio	10.00%	10.00%	10.00%	10.00%	10.00%	10.00%	0	
Base Ridership—Contract	2,792	825	3,616	2,931	874	3,806	190	
Total Ridership—Contract	3,284	952	4,237	3,448	1,009	4,458	221	
Ridership—TAP	60	0	60	60	0	60	0	
Ridership—Total	3,344	952	4,297	3,508	1,009	4,518	221	

Regional ADA Paratransit Capital Budget - Five Year Plan

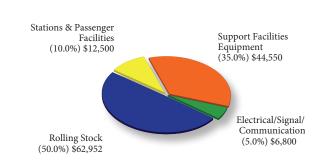
The Five Year Regional ADA Program is an unconstrained budget as it does not have any capital funding to support

The Unconstrained Regional ADA Five Year Capital Program needs a total of \$126.8 million for the five years.

Highlights of the Five Year Regional ADA Program include:

- Replace 1,464 Paratransit buses
- Radio and fare box systems, call recorders and telephone
- · Construct up to four garages and up to three transfer
- · Purchase computers, non-revenue vehicles, and office equipment
- Construct ADA bus stop upgrades

ADA Five Year Capital Needs-Unconstrained \$126,802 (000's)



2016 SUBURBAN SERVICE BUDGET SUMMARY

The Regional ADA Paratransit budget is separate and described on the reverse side of this brochure.

Budget Highlights

The 2016 Pace Suburban Service budget contains a number of noteworthy changes highlighted below:

- New fixed route services launched in 2015 add \$6.6 million to the 2016 budget.
- \$1.0 million of new service for I-90 in late 2016.
- Wi-Fi access on fixed route buses will expand in 2016.

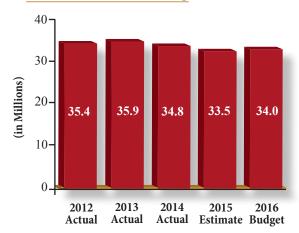
Several fare changes are proposed for 2016:

- Cash fares increase \$1.75 to \$2.00 (adult)/\$0.85 to \$1.00 (reduced) effective January 1, 2016.
- Ventra fares remain flat at \$1.75 (adult)/\$0.85 (reduced).
- Advantage Vanpool fares will be reduced from \$401 to \$250 per month per van (with Agencies providing
- The fare surcharge on Vanpool customers originating in Indiana will decline from \$27/month to \$6/ month.

In all, Pace will spend \$228.0 million in 2016 on suburban services and will carry 34 million passengers.

Pace Suburban Service ridership is projected to grow by 1.6% in 2016.

Pace Suburban Service Ridership



2016 Proposed Suburban Service Operating Budget

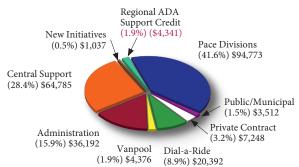
Sources of Funds (000's)

South Cook Job Access Fund (3.3%) \$7,500 Sales Tax/PTF (Part II) (15.0%) \$34,329 Suburban Comm Mobility Sales Tax (Part I) PTF (Part I) (40.8%) \$92,905 (1.9%) \$4,417 RTA Sales Tax (Part I) RTA ICE Funding Operating Revenue (0.5%) \$1,123 (26.8%) \$61,185 Federal CMAQ/JARC/

Operating income generated by fares and local support, ad revenues, and interest comprise nearly 27% of total revenue for Pace. Public funding, primarily from the RTA sales tax and matching state contributions (PTF), provide over 70% of Pace's operating budget.

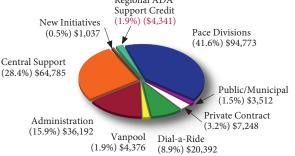
New Freedom (0.8%) \$1,727

Uses of Funds (000's) Total \$227,974



The majority of the budget is spent on the provision of services by Pace operating divisions and their central support services (fuel, insurance, supplies, etc.). Pace also funds municipal fixed route and dial-a-ride services, private sector contracted services, and vanpool services.

Total \$227,974



The 2016 operating budget is balanced to available funding.

The following table summarizes Pace's proposed operating budget for 2016.

2016 Suburban Service Operating Budget (000's)

	2016 <u>Budget</u>
Operating Revenue	
Pace-Owned Services	\$34,488
Public/Municipal Contracted Services	1,426
Private Contracted Services	1,845
Dial-a-Ride Services	13,527
Vanpool Program	3,443
Half-Fare Reimbursement	2,610
Investment/Other Income	1,450
Advertising Revenue	2,666
Total Revenue	\$61,185
Operating Expense	
Pace-Owned Services	\$94,773
Public/Municipal Contracted Services	3,512
Private Contracted Services	7,248
Dial-a-Ride Services	20,392
Vanpool Program	4,376
Centralized Operations	64,785
Administration	36,192
New Initiatives	1,037
Regional ADA Support Credit	(4,341)
Total Expenses	\$227,974
Funding Requirement	\$166,789
Public Funding	
Sales Tax (Part I)	\$92,905
Sales Tax and PTF (Part II)	34,329
Suburban Comm Mobility Funds (SCMF)	24,319
PTF (Part I)	4,417
South Cook Job Access Fund	7,500
RTA Sales Tax (Part I)	469
RTA ICE Funding	1,123
Federal CMAQ/JARC/New Freedom	1,727
Total Public Funding Net Funding Available Recovery Ratio	\$166,789 \$0 30.00%

2016 Capital Program - Suburban Service (000's)

	Funding <u>Source</u>	2016 <u>Budget</u>
Rolling Stock		
75 Fixed Route Buses	Federal 5307/5339	\$34,491
38 Paratransit Vehicles	Federal 5307/5339	2,344
Engine Retrofit	Federal CMAQ	1,613
Subtotal		\$38,448
Electrical/Signal/Communications		
IBS Equipment Replacement	RTA ICE	\$1,581
TSP Equipment - Backhaul Communications	RTA CMAQ	2,500
Subtotal		\$4,081
Support Facilities & Equipment		
Improve Facilities - Systemwide	Pace Funds	\$705
Computer Systems Hardware and Software	Pace Funds	300
Support Equipment/Non-Revenue Vehicles	Pace Funds	1,035
Subtotal		\$2,040
Stations & Passenger Facilities		
Bus Stop Shelters/Signs	Federal CMAQ/Pace Funds	\$2,200
Subtotal		\$2,200
Miscellaneous		
Transit Asset Management Plan	Pace Funds	\$550
Unanticipated Capital	Pace Funds	250
Subtotal		\$800
Total 2016 Suburban Capital Program		\$47,569

Total 2016 Suburban Capital Program



Pace Fleet

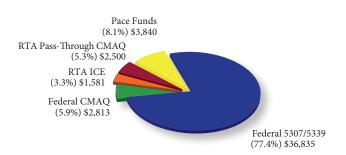
Pace operates a mix of under 35' buses, 35', 40' buses, and over-the-road coaches to meet the market conditions (photo,

In addition, Pace relies on 503 small paratransit vehicles to meet accessible demand response and suburban community service needs (photo, center).

The Pace vanpool program deploys 779 full size and mini vans throughout the service area (photo, left).

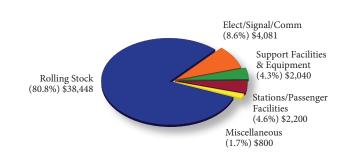
2016 Suburban Service Capital Program





Pace expects to receive \$36.8 million in Federal 5307/5339 formula funding which will be used entirely to purchase new





The majority of capital funds will be used to replace fixed route buses.