

Cook County Annual Business Diversity Report

FY2019



Toni Preckwinkle, President Cook County Board of Commissioners

Commissioner Stanley Moore, Chairman Committee on Contract Compliance

Edward H. Olivieri, Director Office of Contract Compliance



Office of Contract Compliance

Our mission is to ensure the full and equitable participation of minority and women-owned businesses (MBE/WBE) in the procurement process as both prime and sub-contractors for Cook County Government and Cook County Health (CCH).

Certification

Certify Minority-, Women-, Veteran-, Service-Disabled Veteran and Persons with Disability-Owned Business Enterprises

Set contract goals Evaluate waiver requests

Compliance Track and monitor contracts for compliance on the committed level of M/WBE participation

Outreach

Inform the business community about the M/WBE program; Encourage certification; Support County vendors to increase minority and women-owned business inclusion on County contracts

Transparency

Data Analysis

Only municipal government that reports all M/WBE payment numbers annually; All Diversity Reports since 2013 are available on OCC website





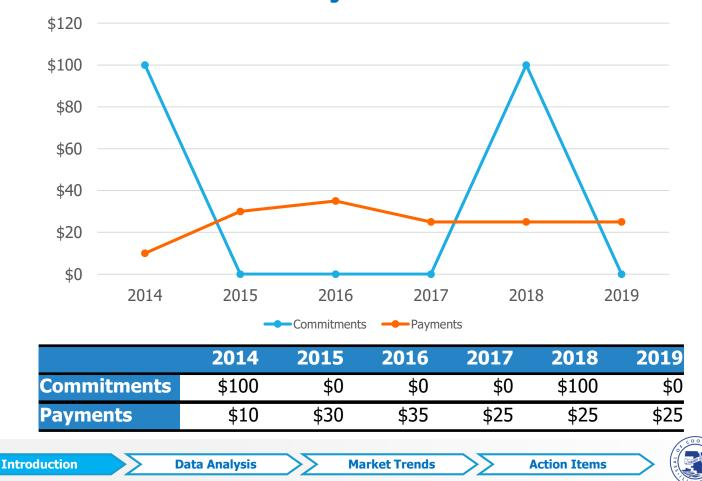
Methodology


From Commitments to Payments



- Payments and commitments track differently each year
- Payments are hard dollars, so they better reflect the M/WBE vendor experience

Hypothetical Commitments vs Payments

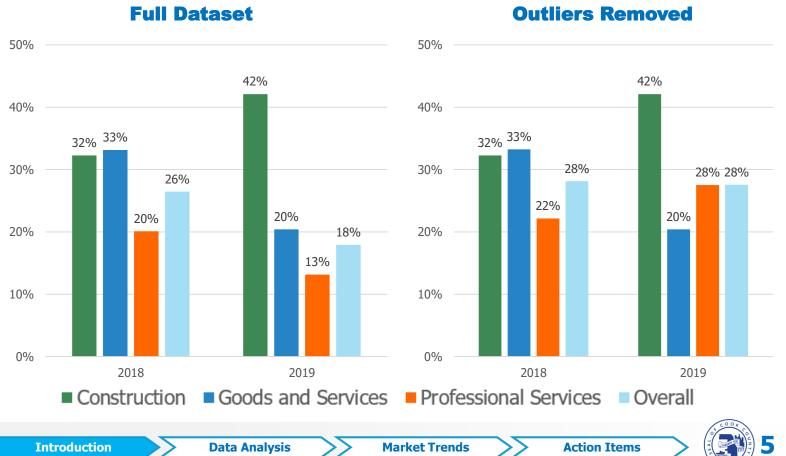






Unusually large contracts require different tactics with regards to M/WBE participation. They have therefore been removed from the analysis. Ex. BCBS contract.

County Government Payments to M/WBEs by Contract Category



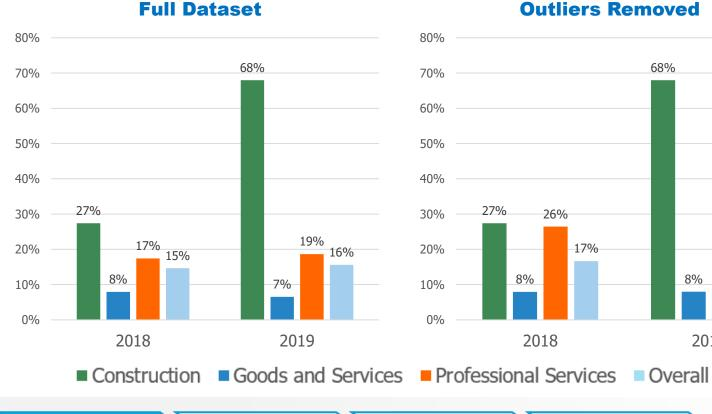


Outliers: Payments > \$12M



Unusually large contracts require different tactics with regards to M/WBE participation. They have therefore been removed from the analysis. Ex. CountyCare TPA contract.

Cook County Health Payments to M/WBEs by Contract Category




Introduction

Data Analysis

Outliers Removed

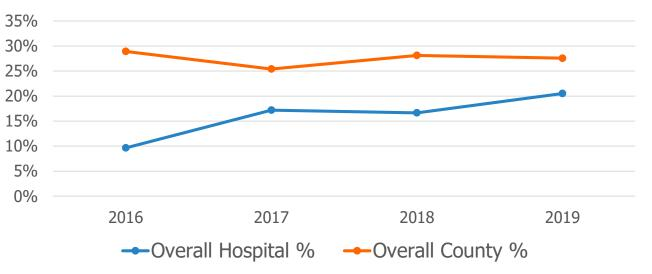




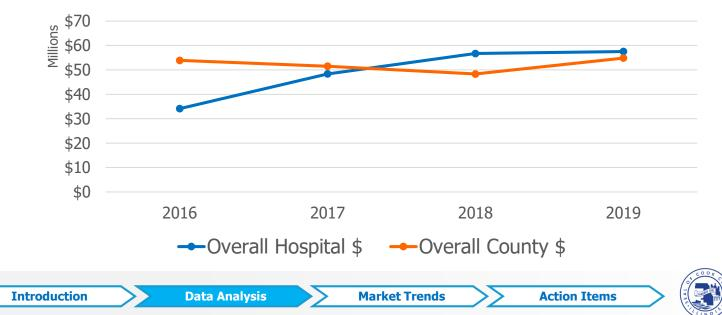
M/WBE Summary


Overall Payments by Percentage and Dollar value to M/WBEs

M/WBE Payment Percentage



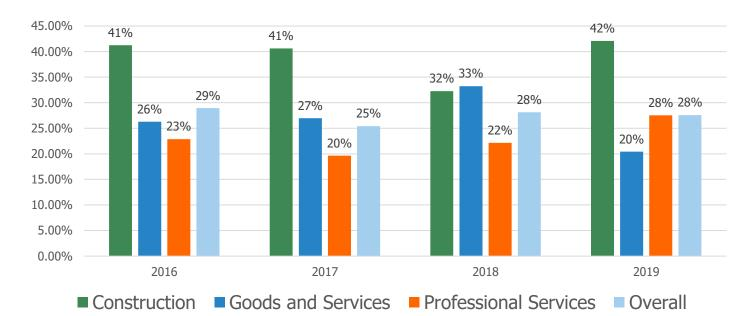
M/WBE Payment Dollars






Contract Categories

Cook County Government Payments to M/WBEs by Contract Category

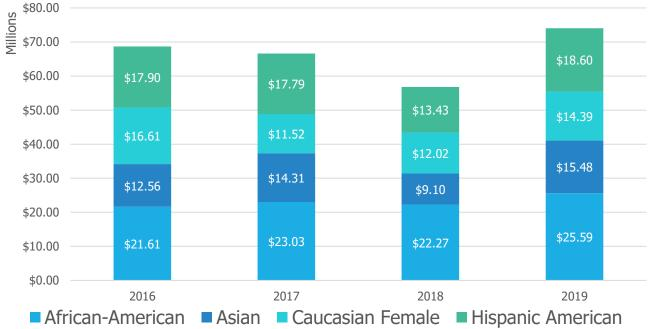


	2016	2017	2018	2019
Construction	41.24%	40.61%	32.26%	42.10%
Goods and Services	26.28%	26.96%	33.24%	20.42%
Professional Services	22.88%	19.63%	22.16%	27.53%
Overall	28.93%	25.41%	28.13%	27.57%
Introduction Data	Analysis	Market Trends	> Action Items	




Certified Spend by Ethnicity

Certified Cook County Government Spend by Ethnicity



	2016	2017	2018	2019
African-American	\$21,605,913	\$23,031,688	\$22,265,041	\$25,588,973
Asian	\$12,557,763	\$14,305,247	\$9,102,278	\$15,475,739
Caucasian Female	\$16,611,092	\$11,517,519	\$12,021,917	\$14,385,043
Hispanic American	\$17,899,381	\$17,786,047	\$13,425,928	\$18,596,328
Overall	\$68,674,148	\$66,640,502	\$56,815,164	\$74,046,083
				C00K





Highlights

Since 2016...



Payments to firms owned by African-American Women

150%

Payments to firms owned by Asian Women




Introduction

Data Analysis

Payments to Hispanic-owned firms in Professional Services

Market Trends



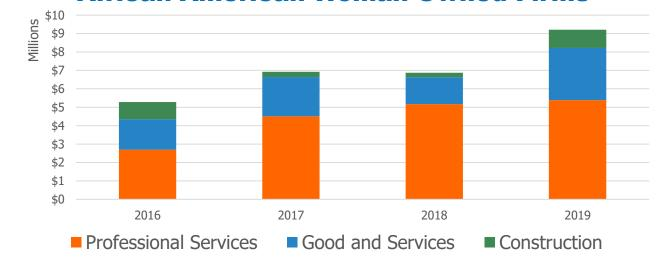


Highlights



Payment to firms owned by African-American Women (since 2016)

Cook County Government Payments to African-American Woman-Owned Firms



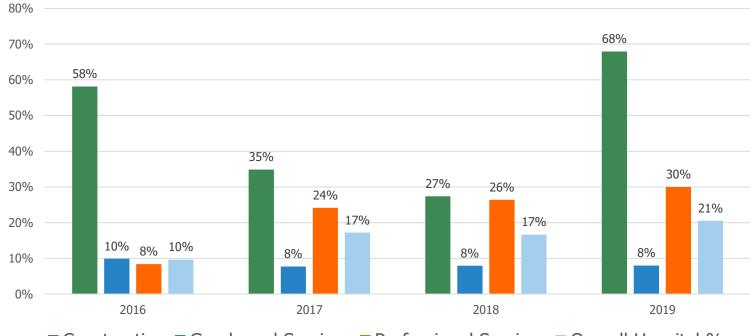
African American Women Payments	2016	2017	2018	2019
Construction	\$927,245	\$292,698	\$240,638	\$990,657
Good and Services	\$1,660,454	\$2,126,612	\$1,462,037	\$2,830,399
Professional Services	\$2,690,992	\$4,506,224	\$5,169,437	\$5,384,510
Total	\$5,278,691	\$6,925,534	\$6,872,112	\$9,205,566



Cook County Health

Contract Categories

M/WBE Spend by Contract Category



■ Construction ■ Goods and Services ■ Professional Services ■ Overall Hospital %

	2016	2017	2018	2019
Construction	58.13%	34.89%	27.39%	67.96%
Goods and Services	9.91%	7.70%	7.94%	7.98%
Professional Services	8.39%	24.18%	26.42%	29.97%
Overall %	9.65%	17.20%	16.66%	20.53%
Introduction Dat	a Analysis	Market Trends	Action Items	



Cook County Health

Certified Payments by Ethnicity

Certified CCH Payments by Ethnicity



African-American (Black) Asian Caucasian Female Hispanic American

	2016	2017	2018	2019
African-American	\$11,081,210	\$21,328,209	\$23,503,111	\$17,813,654
Asian	\$10,534,742	\$8,875,886	\$11,900,143	\$11,428,204
Caucasian Female	\$8,926,536	\$7,719,855	\$13,256,710	\$11,624,231
Hispanic American	\$3,593,122	\$10,426,765	\$8,050,981	\$16,643,608
Total	\$34,135,610	\$48,350,715	\$56,710,945	\$57,509,697





Cook County Health

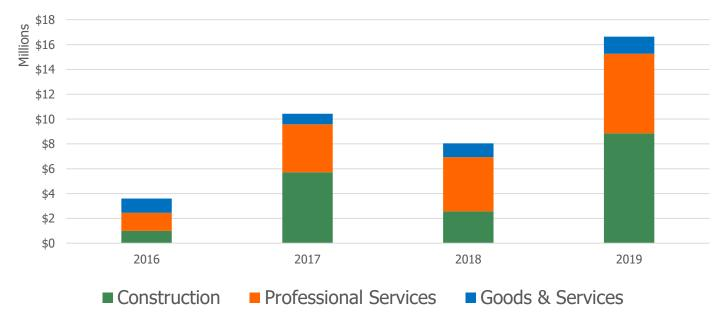
Highlights



Introduction

Payments to Hispanic owned firms at the hospital since 2016

Hispanic M/WBE Payments at CCH




Hispanic Hospital Payments by Contract Category	2016	2017	2018	2019
Construction	\$1,001,151	\$5,715,886	\$2,571,256	\$8,852,352
Goods & Services	\$1,141,459	\$848,872	\$1,110,041	\$1,376,027
Professional Services	\$1,450,513	\$3,862,008	\$4,369,684	\$6,415,229
Total	\$3,593,122	\$10,426,765	\$8,050,981	\$16,643,608
				1 C O O X CO

Market Tends

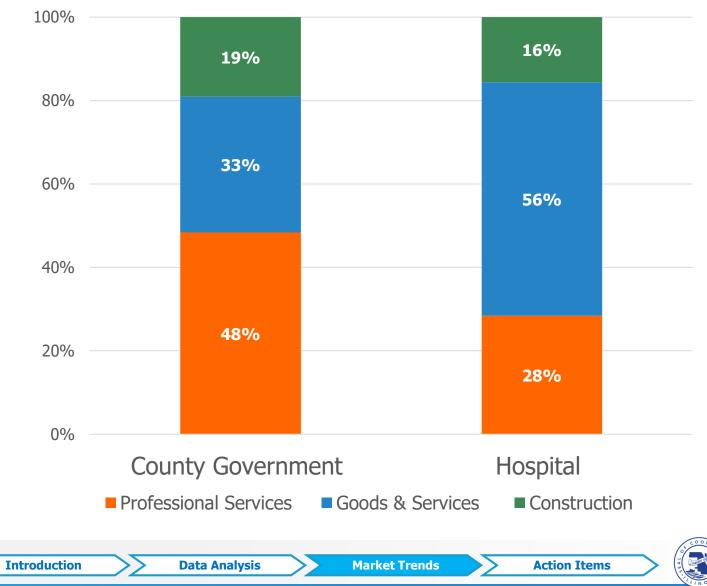
Action Items


Data Analysis



Growing Opportunities in Professional Services

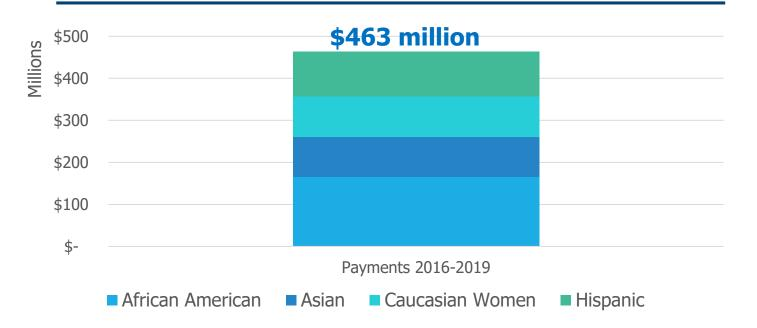
Percent Spend by Contract Category (3 year average)






Cook County continues to invest in M/WBE Businesses

Total Spend with M/WBE firms since 2016



M/WBE Firm Ethnicity	Payments 2016-2019
African American	\$166,217,799
Asian	\$94,180,002
Caucasian Women	\$96,062,903
Hispanic	\$106,422,160
Total	\$462,882,864

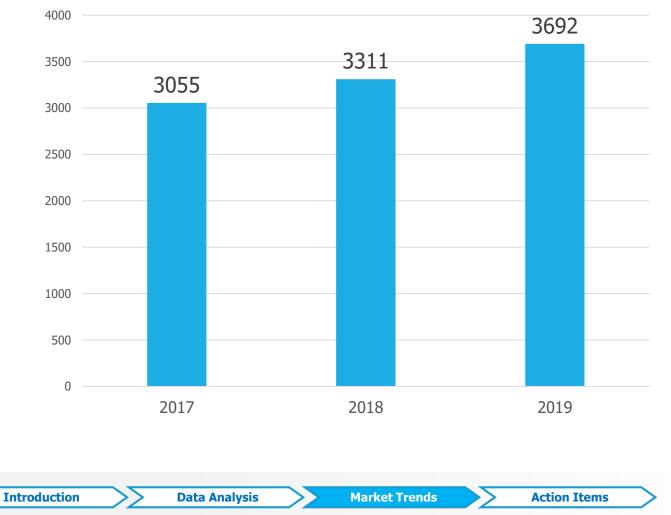
Action Items




Availability

M/WBE Availability

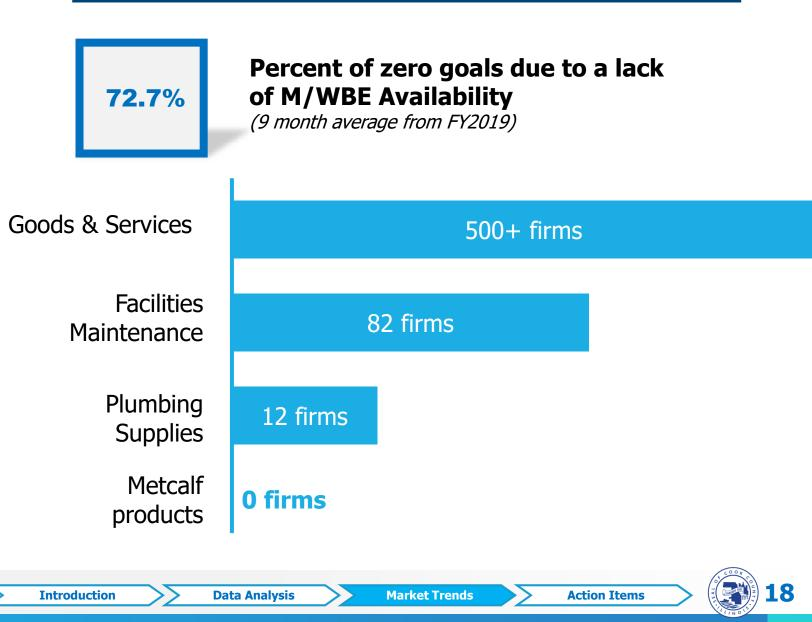
Total Cook County and City of Chicago Certified M/WBEs by Fiscal Year





Availability of firms selling Metcalf plumbing products

Availability





Action Items

Moving Forward

Office of Contract Compliance

Introduction

Data Analysis

- Virtual Technical Assistance
- Develop a Target Market Strategy
- Host an annual Matchmaking Conference

Market Trends

 Conduct internal departmental contract review meetings





Action Items

Moving Forward

Board of Commissioners

Data Analysis

Introduction

- Refer Minority and Women-Owned businesses for certification, particularly in professional services
- Boost signal on M/WBE program through social media and community engagement
- Connect OCC with business organizations and chambers of commerce in your district

Action Items

Market Trends

