

COVID-19 Financial Response

Report to the Board of Commissioners

June 24, 2021

Purpose

This report is intended to serve as an update on the County's COVID-19 funding.*







US Department of Treasury Coronavirus Relief Fund Federal Emergency Management Agency Public Assistance Grant

FEMA PA Funding

US Department of Treasury Emergency Rental Assistance

\$428,597,905.20***

\$136,763,546.18**

\$72,808,624.10

^{*} This report covers activity for the period from March 1, 2020 through May 31,2021.

^{**}Amount reflected above is the amount of the current grant budget. During the February 25, 2021 Board meeting, the budget was increased by \$75m to account for anticipated vaccination and labor costs.

^{***}The expended amount in the CRF fund may vary from month-to-month as costs originally reimbursed through the CRF fund are transferred to the County's FEMA PA grant.



CARES Act Funding

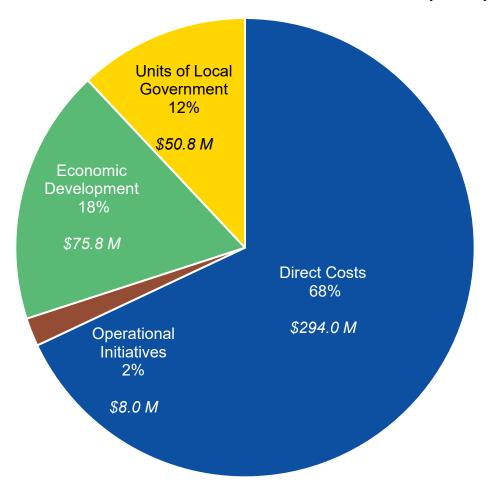
US Department of Treasury Coronavirus Relief Fund

\$428,597,905.20

Updated CRF Allocations

Cook County updated its funding allocations to address internal and external funding needs

\$428.6 M Coronavirus Relief Fund (CRF)

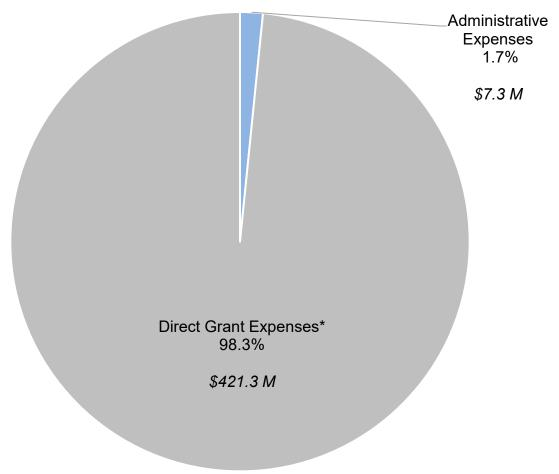


Program	Details
Direct Costs	 Labor costs Agency cost reimbursement PPE/Cleaning Supplies Technical Assistance Detention Center Costs Facility Cleaning/Security Costs
Operational Initiatives	Workspace redesignTelework capabilitiesPublic Health initiatives
Economic Development	CC Recovery Loan ProgramOther short-term ED initiatives
Units of Local Government	Cost ReimbursementsFuture Expenses

CRF Update

Breakdown of administrative expenses within CRF allocation

\$428.6 M Coronavirus Relief Fund (CRF)



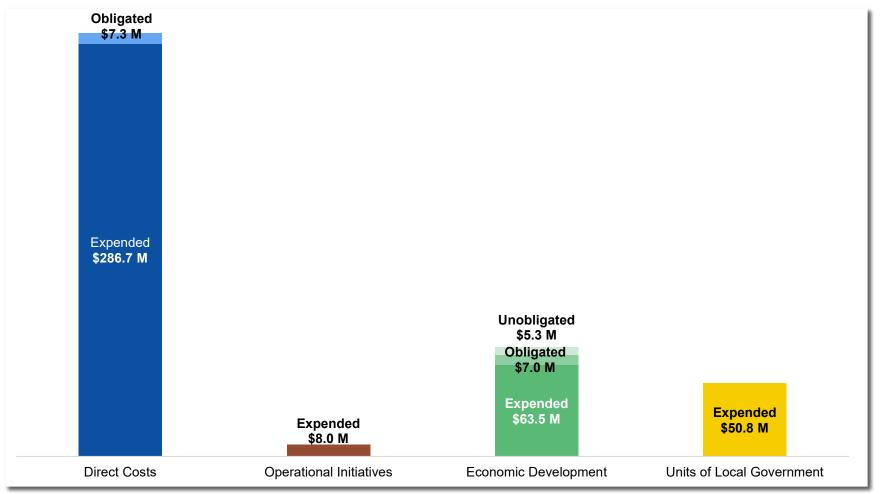
Incurred Administrative Expenses Summary			
Program	Amount		
Direct Costs	Guidehouse LLP *see p. 11 for more detail	\$5.1 M	
Economic Development	Multiple program administrators *see p. 15 for more detail	\$2.2 M	
Total		\$7.3 M	

^{*} Direct grant expenses contain a variety of expense types that are directly attributable to COVID-19.

CRF Update

98.8% percent of the County's Coronavirus Relief Fund allocation has been expended or obligated



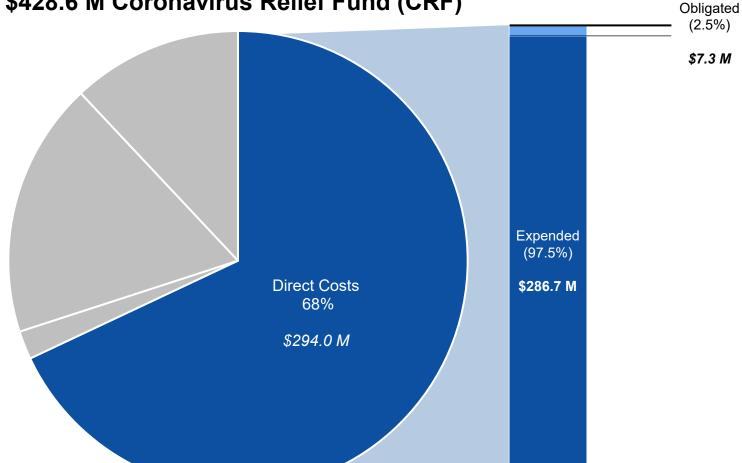


Total CRF Spending and Obligations			
Expended \$409.0 M			
Obligated	\$14.3 M		
Unobligated	\$5.3 M		

CRF Update | Direct Costs

100 percent of funding for Direct Costs has been expended or obligated





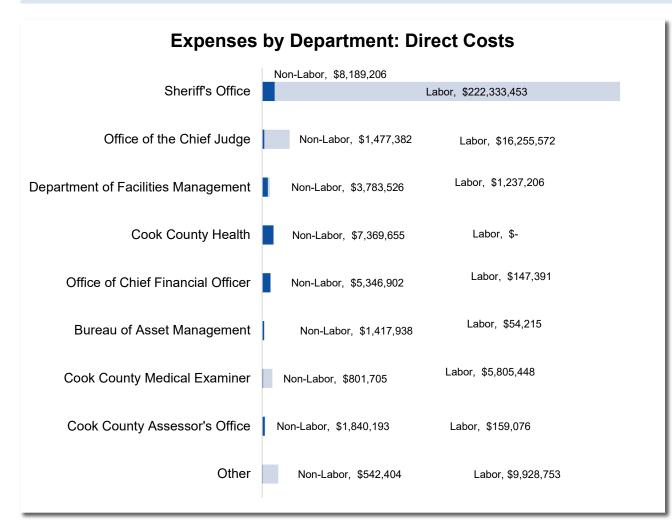
Expended Detail			
Category	Amount		
Labor costs	\$255,921,114		
Institutional supplies, PPE, public health enhancements	\$5,018,206		
Detention center costs \$7,658,8			
Technical assistance	\$5,369,188		
Supplemental staffing costs	\$9,099,563		
Mailing and publishing costs	\$1,661,522		
Agency cost reimbursement	\$1,961,577		
Total	\$286,690,025		

Obligated Detail		
Category	Amount	
Detention Center Costs	\$134,050	
Technical Assistance*	\$3,348,684	
Ongoing contracts and additional PPE / supplies	\$3,813,760	
Total	\$7,296,494	

^{*} Technical Assistance consists of obligated expenses for Guidehouse who is currently providing technical assistance for each of the County's COVID-19 financial programs reflected in this report, including CARES Act, FEMA PA (COVID-19 and Vaccination), and the ERA program. Extension of the Guidehouse contract was approved by the Board (Item 21-2297) during the April 15, 2021 Board meeting.

CRF Update | Direct Costs – Department & Vendor Expense Detail

Expenses by Department and the Top 5 Vendors related to this funding are noted below

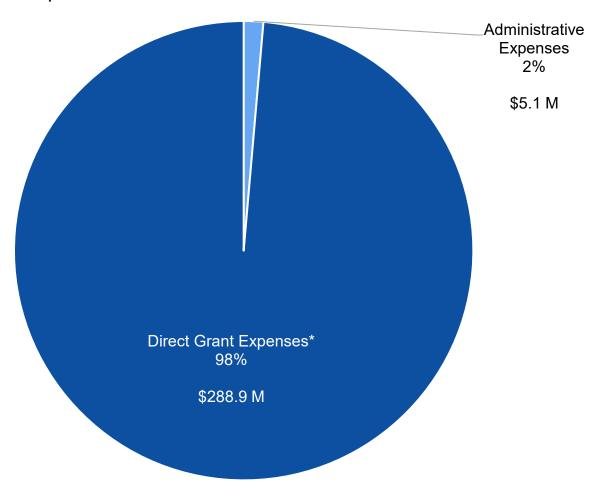


	Top 5 Vendors			
Vendor	Expenses	Department(s)	Expense Summary	
CBM Premier Management LLC	\$5,605,817	Sheriff's Office	Meal preparation and socially distant delivery for inmates at the jail	
Guidehouse LLP	\$5,079,824	Office of the Chief Financial Officer	COVID-19 financial response consulting services	
Steiner Security Services, INC	\$2,155,664	Department of Facilities Management	Guards to conduct thermal screens and enforce elevator capacity limits at County Buildings	
Cross County Healthcare	\$1,727,099	Cook County Health	Supplemental Nursing Costs	
Vizient Inc	\$1,697,308	Cook County Health	Supplemental Nursing Costs	

CRF Update | Direct Costs

Breakdown of administrative and direct grant expenses within Direct Costs

\$294.0 M Direct Costs Breakdown



Incurred Administrative Expenses		
Vendor Amount		
Guidehouse LLP**	\$5,079,824	
Total	\$5,079,824	

Direct Grant Expenses			
Vendor Amount			
Multiple	\$288,906,695		
Total	\$288,906,695		

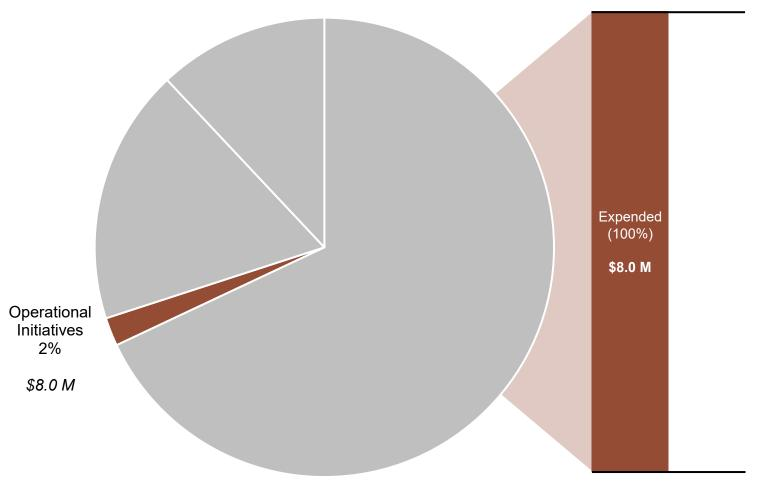
^{*} Direct grant expenses contain a variety of expense types that are directly attributable to COVID-19.

^{**} Guidehouse is currently providing technical assistance for each of the County's COVID-19 financial programs reflected in this report, including CARES Act, FEMA PA (COVID-19 and Vaccination), and the ERA program.

CRF Update | Operational Initiatives

100 percent of funding for Operational Initiatives has been expended

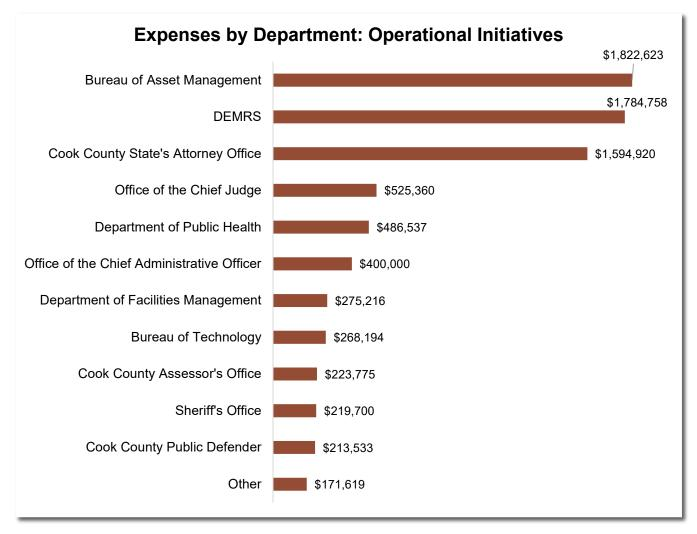
\$428.6 M Coronavirus Relief Fund (CRF)



Expended Detail			
Category	Amount		
Workspace redesign	\$2,102,989		
Telework capabilities	\$3,191,408		
Public health initiatives	\$2,691,838		
Total	\$7,986,235		

CRF Update | Operational Initiatives – Department & Project Detail

Expenses by Department and the Top 5 Projects related to this funding are noted below

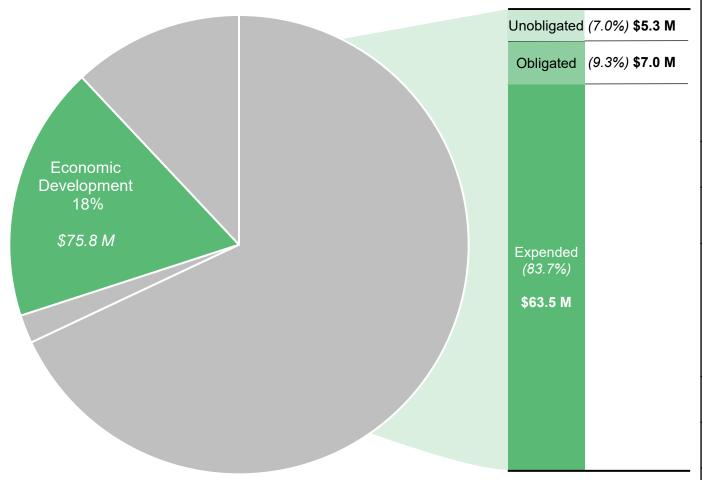


Top 5 Projects			
Project	Expenses	Obligation	Department
Countywide Protective Sneeze Guard Installation	\$1,822,623	\$0	Bureau of Asset Management
Teleworking Equipment for Staff Remote Work	\$1,593,585	\$0	Cook County State's Attorney Office
Alternative Housing Initiative	\$685,532	\$0	Department of Emergency Management and Regional Security
Public Health Consulting Support	\$486,537	\$0	Department of Public Health
COVID-19 Public Awareness Campaign	\$400,000	\$0	Chief Administrative Officer

CRF Update | Economic Development

93 percent of funding for Economic Development has been expended or obligated





Program	Sub Program	Allocation	Expenditures
	Small Business Recovery Grant Program	\$23,110,000	\$20,110,000
Small Business	The Southland Equitable Recovery Stimulus Program	\$1,500,000	\$1,000,000
	CCCRF Business Loan Forgiveness Program	\$9,000,000	\$9,000,000
Workforce	Recovery Job Training and Placement Program	\$4,000,000	\$4,000,000
Housing*	Rental Assistance	\$5,695,611	\$5,695,611
Housing	Mortgage Assistance	\$7,088,242	\$7,088,242
	Homeless Shelter Assistance	\$6,742,500	\$6,053,248
Emergency Social	Housing Stability Assistance	\$3,077,000	\$827,000
Services	Food Security Assistance	\$1,250,000	\$881,141
	Resident Cash Assistance	\$8,639,103	\$8,639,103
Marketing	Marketing Expenses for Programs	\$164,062	\$164,062
Forest Preserve	Forest Preserve Experience	\$253,290	\$0
Unobligated	Unobligated Funds	\$5,280,194	

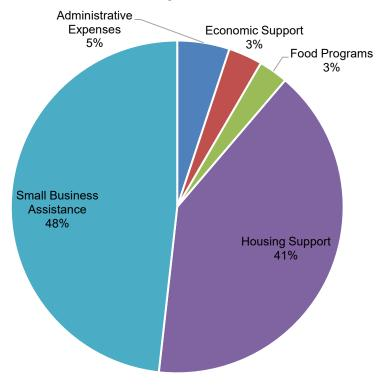
Sub Program

^{*} Additional Housing Programming will be supported through the Emergency Rental Assistance Program as defined in the Consolidated Appropriations Act, 2021.

CRF Update | Economic Development

Breakdown of administrative expenses within Economic Development Programs

Economic Development Breakdown



Administrative Expenses

Economic Support

Food Programs

Small Business Assistance

Program	Sub Program	Partner(s)	Expense Total*
	Small Business Recovery Grant Program	Chicago Community Trust	\$740,455
Small Business	The Southland Equitable Recovery Stimulus Program	Southland Development Authority	\$274,762
	CCCRF Business Loan Forgiveness Program	Chicago Community Loan Fund	\$0
Workforce	Recovery Job Training and Placement Program	The Chicago Cook Workforce Partnership	\$468,958
Housing	Rental Assistance	Housing Authority of Cook County	TBD
Housing	Mortgage Assistance	Housing Authority of Cook County	TBD
Emergency	Homeless Shelter Assistance	Beds Plus Care, Inc. Connections For The Homeless Housing Forward Journeys From PADS To Hope Respond Now, Inc. South Suburban PADS	\$30,813 \$161,547 \$261,846 <i>TBD</i> <i>TBD</i> \$35,533
Social Services	Housing Stability Assistance	The Chicago Bar Foundation Comm & Economic Development Assoc Of Cook County Inc (CEDA) South Suburban Housing Center	TBD TBD TBD
	Food Security Assistance	Greater Chicago Food Depository	\$49,880
	Resident Cash Assistance	Family Independent Initiative	TBD
Marketing	Marketing Expenses for Programs	Metaphrasis Language & Cultural Solutions, LLC	\$16,287
		Neiger Design Inc.	\$149,669

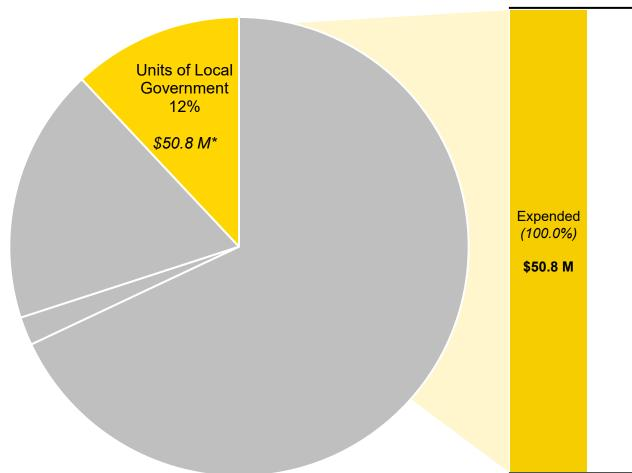
^{*} TBD indicates administrative costs not yet reported in financial reports from the partner.

Administrative

Housing Support

100 percent of funding for Units of Local Government has been expended

\$428.6 M Coronavirus Relief Fund (CRF)

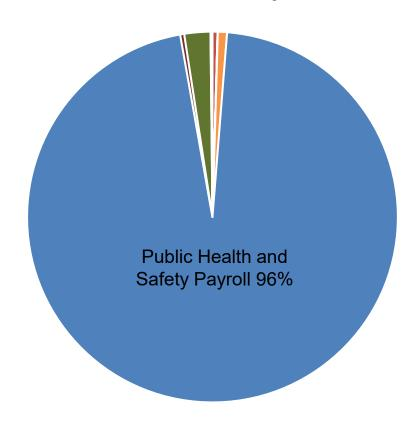


Application Status					
Unit of Government	Approved	Incomplete	Ineligible	Pending	Total
Suburban Municipalities	257	0	4	0	261
Townships	17	0	1	0	18
Fire Protection Districts	17	0	4	0	21
Library Districts	59	0	2	0	61
Park Districts	63	0	0	0	63
Water Reclamation, Forest Preserve	2	0	0	0	2

CRF Update | Units of Local Government – Expenditures by Category

Expense breakdown of reviewed applications

Total Incurred Expenses*



Expenses Totaling ~4% of Total Incurred Expenses			
Expense Type	Percent of Total Expenses		
Administrative Expenses	<0.01%		
Non-Public Health Payroll	0.44%		
COVID Testing	<0.01%		
Distance Learning	0.01%		
Food Programs	<0.01%		
Telework	0.80%		
PPE	0.35%		
Public Health Expenses	2.27%		
Other Related Expenses	0.11%		
FEMA Payroll Match**	0.02%		
FEMA Materials Match**	0.04%		

^{*} All applications reviewed with future spend have provided documentation for their expenditures.

^{**} Applications with FEMA match dollars are under review to accommodate the Executive Order of FEMA match increasing to 100%.



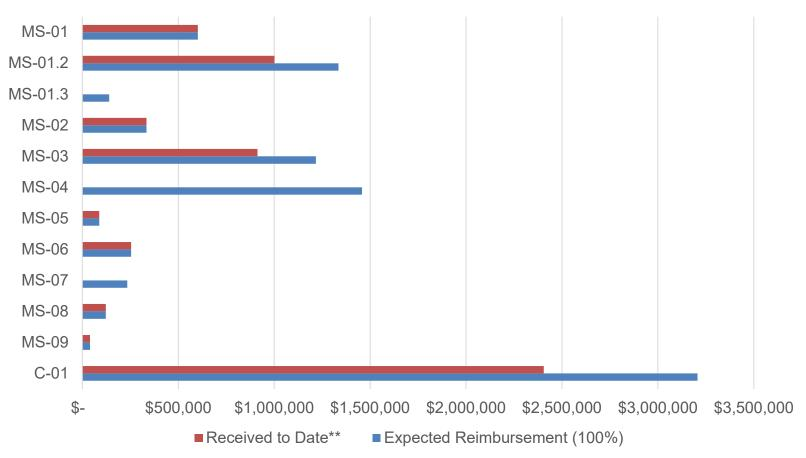
FEMA PA Funding

Federal Emergency Management Agency Public Assistance Grant

\$136,763,546.18

FEMA Update for FY2020 Non-Personnel* Expenditures

FY2020 Non-Personnel reimbursements through May 2021 total \$5,759,602



Project Worksheet (PW) and Department			
PW	Department		
MS-01	County-wide Public Safety PPE		
MS-01.2	Medical Examiner		
MS-01.3	DEMRS		
MS-02	CCH - Pharmaceuticals		
MS-03	CCH - PPE		
MS-04	Department of Facility Management		
MS-05	CCH - Supplies		
MS-06	Corrections & Law Enforcement		
MS-07	All Other Departments		
MS-08	CCH– Community Based Testing		
MS-09	CCH – Extra Transactions		
C-01	CCH - Patient Services		

Project Worksheet Categories: MS = Materials & Supplies; C = Contracts

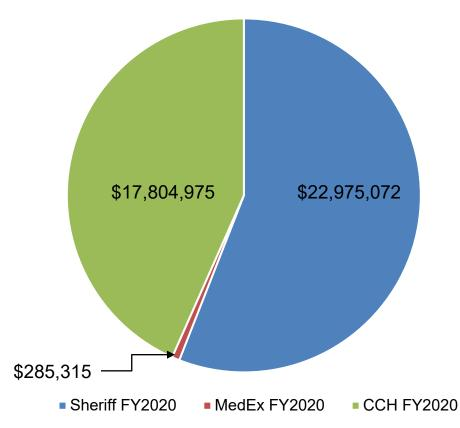
^{*} Note project worksheets (PW) listed are for reimbursement of non-personnel expenditures incurred in fiscal year 2020. PW value may vary from month-to-month as transactions are added or removed from a PW.

^{**} Per President Biden's Executive Order issued on 2/3/2021, FEMA reimbursement matches were increased to 100%. The amounts received to date were for PWs obligated prior to the Executive Order and reimbursed to the County at 75%; FEMA is currently processing the remaining 25% reimbursements.

FEMA Update for FY2020 Public Health and Public Safety Personnel Expenditures

Expected FEMA reimbursements for Cook County Labor in FY2020 total \$41,065,362



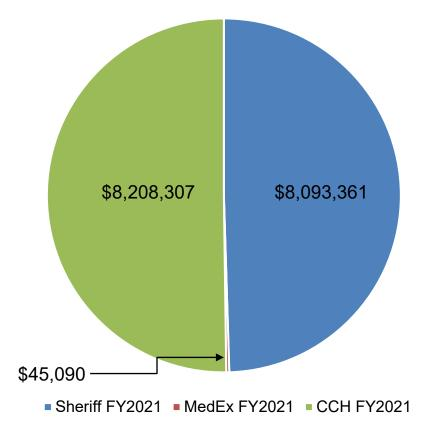


FY2020 Labor PW Expected Reimbursement (100%)			
Department	Expected Reimbursement		
Sheriff – March-November 2020	\$22,975,072		
CCH – March-November 2020	\$17,804,975		
MedEx – March-November 2020	\$285,315		
Total	\$41,065,362		

FEMA Update for FY2021 Public Health and Public Safety Personnel Expenditures

Expected FEMA reimbursements for Cook County Labor in FY2021 (December – March) total \$16,346,758





FY2021 Labor PW Expected Reimbursement (100%)			
Department	Expected Reimbursement		
Sheriff – December - March	\$8,093,361		
CCH - December - March	\$8,208,307		
MedEx - December - March	\$45,090		
Total	\$16,346,758		

FEMA Update for FY2021 Vaccine Expenditures

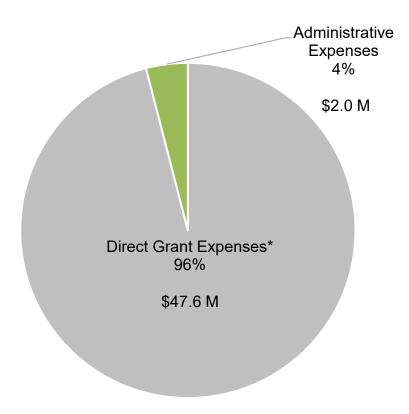
FY2021 Expedited Vaccination PW submitted and obligated in February

Project Worksheet	Department(s)	Project Value	Expected Reimbursement (100%)	Current Obligation (50%)	Submitted to FEMA	Approval Status	YTD Spend
V-01	Vaccination	\$99,259,603	\$99,259,603	\$49,629,802	Yes	Advanced	\$12,458,356
		\$99,259,603	\$99,259,603	\$49,629,802			

FEMA Update for FY2021 Vaccine Expenditures

Breakdown of administrative and direct grant expenses within V-01 current obligation amount of \$49.6 M

\$49.6 M V-01 Breakdown



Obligated Administrative Expenses		
Vendor	Amount	
Slalom Consulting LLC	\$1,997,592	
Total	\$1,997,592	

Direct Grant Expenses		
Vendor Amount		
Multiple	\$47,632,210	
Total	\$47,632,210	

²¹



ERA Funding

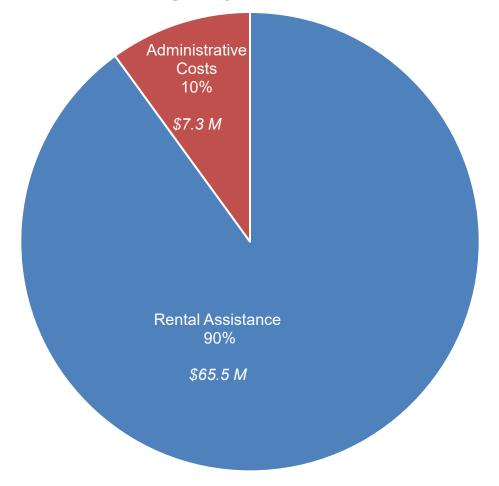
US Department of Treasury
Emergency Rental Assistance Program

\$72,808,624.10

Emergency Rental Assistance Program

Cook County received more than 16,000 applications with 9,012 fully submitted by a tenant and landlord and being processed by the Housing Authority of Cook County (HACC)

\$72.8 M Emergency Rental Assistance Program (ERA)

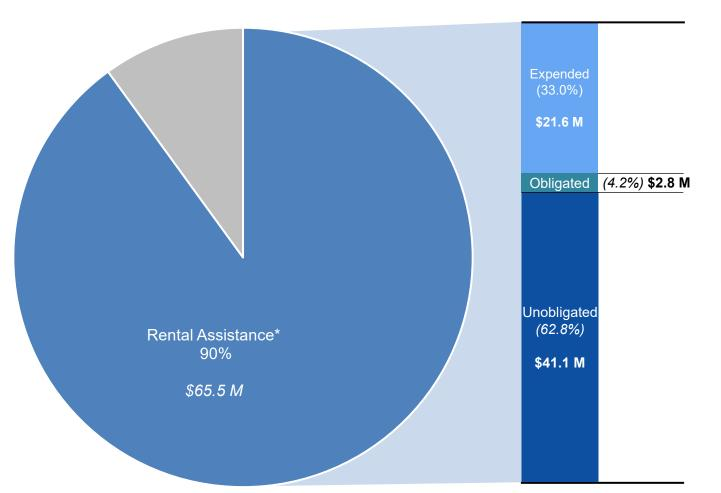


Component	Eligible Expenses
Rental Assistance	 Rent Rental arrears Utility and home energy costs Utility and home energy arrears
Administrative Costs	Housing stability servicesAdministration of funds

Emergency Rental Assistance Program

Breakdown of direct rental assistance provided to ERA applicants

\$72.8 M Emergency Rental Assistance Program (ERA)



Expended Detail		
Category	Amount	
Total Funded Rent and Utility	\$21,623,690	
Total	\$21,623,690	

Obligated Detail		
Category	Amount	
Total Approved Rent and Utility	\$2,756,425	
Total	\$2,756,425	

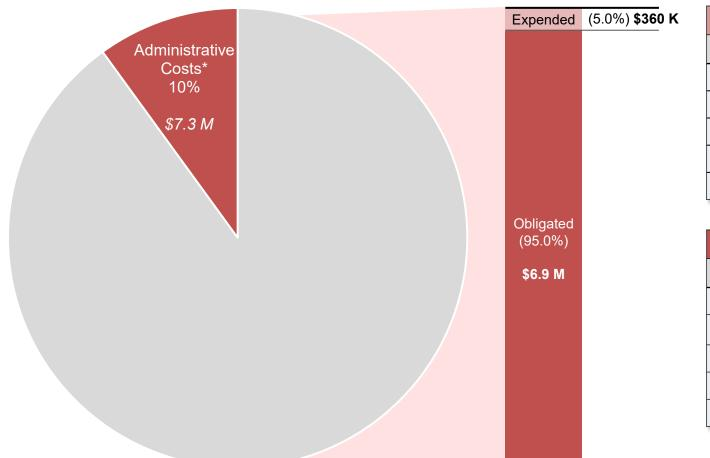
Unobligated Detail		
Category	Amount	
In Review or Not Fully Submitted Applications	\$41,147,647	
Total	\$41,147,647	

^{*} Treasury requires at least 90% of the total award be used to provide rent and utility financial assistance.

Emergency Rental Assistance Program

Breakdown of administrative costs and obligated expenses within ERA program

\$72.8 M Emergency Rental Assistance Program (ERA)



Expended Detail					
Category	Amount				
Marketing and Outreach	\$34,102				
Project Management & Design	\$156,231				
Community Partnerships	\$ -				
Operations & Logistics - HACC	\$170,100				
Total	\$360,433				

Obligated Detail					
Category	Amount				
Marketing and Outreach	\$107,620				
Project Management & Design	\$1,680,341				
Community Partnerships	\$2,060,412				
Operations & Logistics - HACC	\$3,072,057				
Total	\$6,920,430				

²⁵

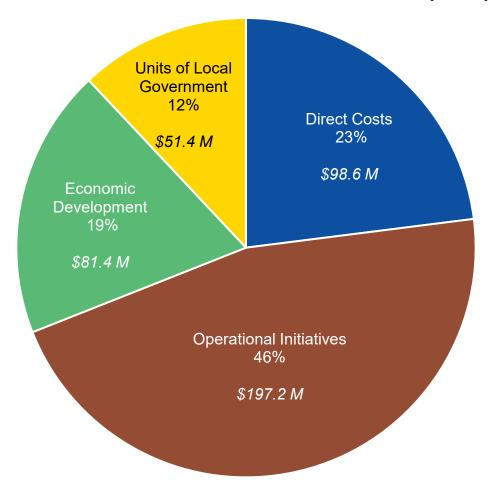


Appendix

CRF Allocations | Original

Cook County allocated its CARES Act funding to address several competing priorities

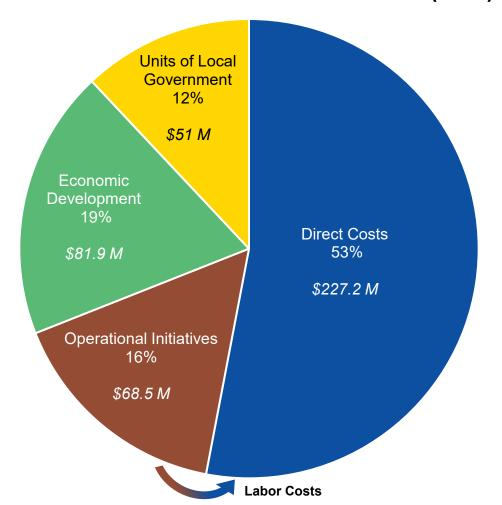
\$428.6 M Coronavirus Relief Fund (CRF)



Program	Details		
Direct Costs	Agency cost reimbursementPPE/Cleaning Supplies		
Operational Initiatives	Labor costsWorkspace redesignTelework capabilitiesPublic Health initiatives		
Economic Development	CC Recovery Loan ProgramOther short-term ED initiatives		
Units of Local Government	Cost ReimbursementsFuture Expenses		

Cook County updated its funding allocations early this fall to better reflect internal funding needs

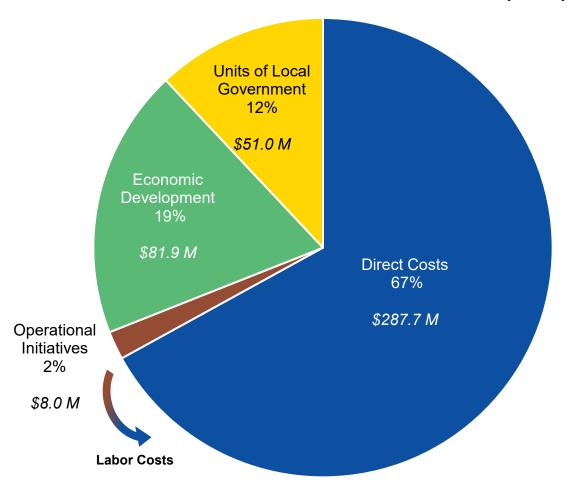
\$428.6 M Coronavirus Relief Fund (CRF)



Program	Details
Direct Costs	 Labor costs Agency cost reimbursement PPE/Cleaning Supplies Technical Assistance Detention Center Costs Facility Cleaning/Security Costs
Operational Initiatives	 Labor costs Workspace redesign Telework capabilities Public Health initiatives
Economic Development	 CC Recovery Loan Program Other short-term ED initiatives
Units of Local Government	Cost ReimbursementsFuture Expenses

Cook County updated its funding allocations in November to better reflect internal funding needs

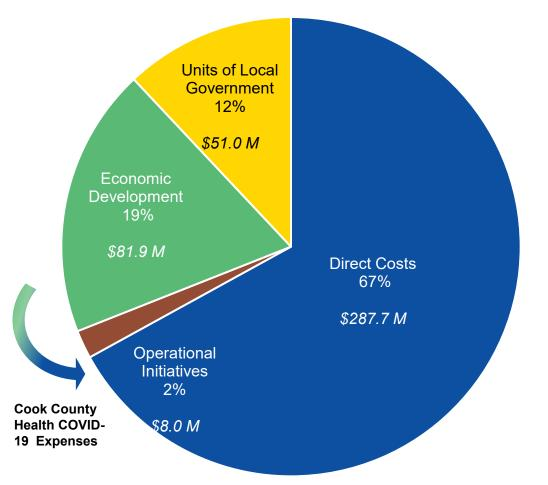
\$428.6 M Coronavirus Relief Fund (CRF)



Program	Details
Direct Costs	 Labor costs Agency cost reimbursement PPE/Cleaning Supplies Technical Assistance Detention Center Costs Facility Cleaning/Security Costs
Operational Initiatives	Workspace redesignTelework capabilitiesPublic Health initiatives
Economic Development	CC Recovery Loan ProgramOther short-term ED initiatives
Units of Local Government	Cost ReimbursementsFuture Expenses

Cook County updated its funding allocations in January to assist in Cook County Health COVID expenses

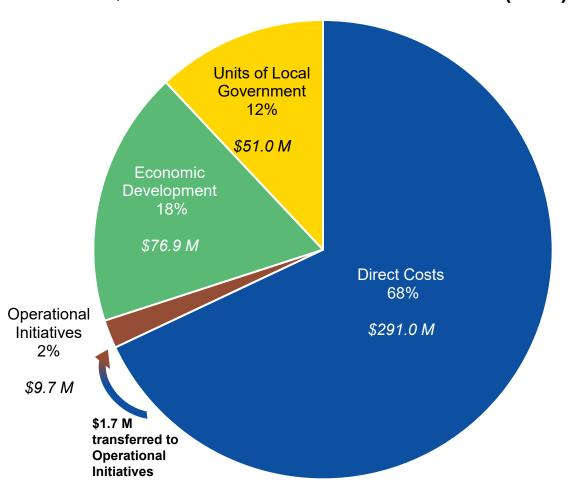
\$428.6 M Coronavirus Relief Fund (CRF)



Program	Details		
Direct Costs	 Labor costs Agency cost reimbursement PPE/Cleaning Supplies Technical Assistance Detention Center Costs Facility Cleaning/Security Costs 		
Operational Initiatives	Workspace redesignTelework capabilitiesPublic Health initiatives		
Economic Development	CC Recovery Loan Program Other short-term ED initiatives		
Units of Local Government	Cost ReimbursementsFuture Expenses		

Cook County updated its funding allocations in February to better reflect internal funding needs

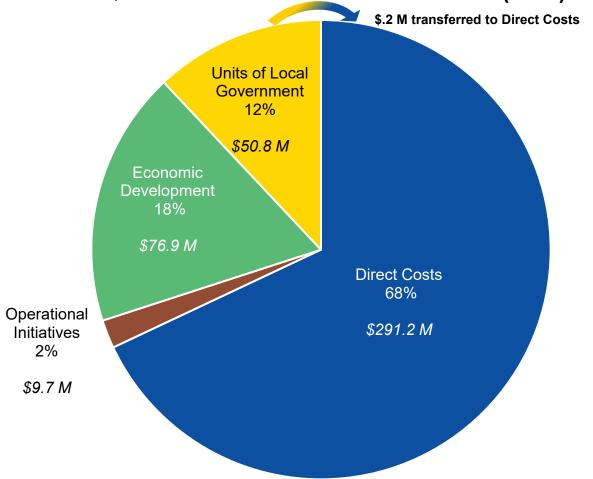
\$428.6 M Coronavirus Relief Fund (CRF)



Program	Details
Direct Costs	 Labor costs Agency cost reimbursement PPE/Cleaning Supplies Technical Assistance Detention Center Costs Facility Cleaning/Security Costs
Operational Initiatives	Workspace redesignTelework capabilitiesPublic Health initiatives
Economic Development	CC Recovery Loan ProgramOther short-term ED initiatives
Units of Local Government	Cost ReimbursementsFuture Expenses

Cook County updated its funding allocations in March to address internal and external funding needs

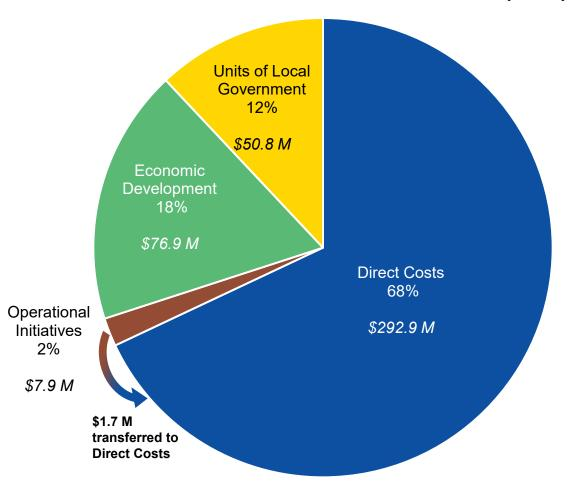




Program	Details
Direct Costs	 Labor costs Agency cost reimbursement PPE/Cleaning Supplies Technical Assistance Detention Center Costs Facility Cleaning/Security Costs
Operational Initiatives	Workspace redesignTelework capabilitiesPublic Health initiatives
Economic Development	CC Recovery Loan ProgramOther short-term ED initiatives
Units of Local Government	Cost ReimbursementsFuture Expenses

Cook County updated its funding allocations in April to address internal funding needs

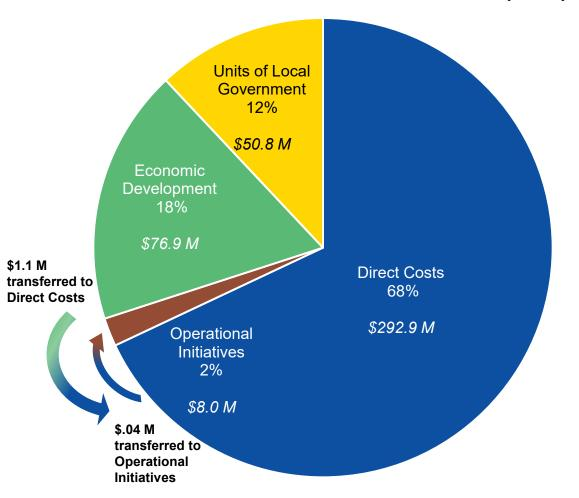
\$428.6 M Coronavirus Relief Fund (CRF)



Program	Details
Direct Costs	 Labor costs Agency cost reimbursement PPE/Cleaning Supplies Technical Assistance Detention Center Costs Facility Cleaning/Security Costs
Operational Initiatives	Workspace redesignTelework capabilitiesPublic Health initiatives
Economic Development	CC Recovery Loan ProgramOther short-term ED initiatives
Units of Local Government	Cost ReimbursementsFuture Expenses

Cook County updated its funding allocations in May to address internal and external funding needs

\$428.6 M Coronavirus Relief Fund (CRF)



Program	Details
Direct Costs	 Labor costs Agency cost reimbursement PPE/Cleaning Supplies Technical Assistance Detention Center Costs Facility Cleaning/Security Costs
Operational Initiatives	Workspace redesignTelework capabilitiesPublic Health initiatives
Economic Development	CC Recovery Loan ProgramOther short-term ED initiatives
Units of Local Government	Cost ReimbursementsFuture Expenses

BED Allocations | *Updated*

BED updated allocations and added a new program

Program	Sub Program	Allocation as of October 30, 2020	Allocation as of November 30, 2020	Allocation as of December 31, 2020	Allocation as of January 31, 2021	Allocation as of February 28, 2021	Allocation as of March 31, 2021	Allocation as of April 30, 2021	Additional Allocated Money	Allocation as of May 28, 2021
	Small Business Recovery Grant Program	\$15,000,000	\$19,110,000	\$19,110,000	\$19,110,000	\$19,110,000	\$20,110,000	\$23,110,000	\$0	\$23,110,000
Small Business	The Southland Equitable Recovery Stimulus Program	\$1,000,000	\$1,000,000	\$1,000,000	\$1,000,000	\$1,500,000	\$1,500,000	\$1,500,000	\$0	\$1,500,000
	CCCRF Business Loan Forgiveness Program	\$10,000,000	\$9,000,000	\$9,000,000	\$9,000,000	\$9,000,000	\$9,000,000	\$9,000,000	\$0	\$9,000,000
Workforce	Recovery Job Training and Placement Program	\$4,000,000	\$4,000,000	\$4,000,000	\$4,000,000	\$4,000,000	\$4,000,000	\$4,000,000	\$0	\$4,000,000
Housing	Rental Assistance	\$20,000,000	\$16,000,000	\$10,000,000	\$10,000,000	\$10,000,000	\$10,000,000	\$5,695,611	\$0	\$5,695,611
Housing	Mortgage Assistance	\$20,000,000	\$19,000,000	\$19,000,000	\$15,500,000	\$15,500,000	\$15,500,000	\$7,088,242	\$0	\$7,088,242
	Homeless Shelter Assistance	\$5,000,000	\$6,349,500	\$6,349,500	\$6,617,500	\$6,617,500	\$6,767,500	\$6,742,500	\$0	\$6,742,500
Emergency Social	Housing Stability Assistance	\$1,100,000	\$1,059,500	\$1,059,500	\$1,077,000	\$1,077,000	\$1,577,000	\$3,077,000	\$0	\$3,077,000
Services	Food Security Assistance	\$1,100,000	\$1,100,000	\$1,100,000	\$1,100,000	\$1,100,000	\$1,250,000	\$1,250,000	\$0	\$1,250,000
	Resident Cash Assistance	\$2,100,000	\$4,240,500	\$11,240,500	\$11,240,500	\$11,240,500	\$8,639,103	\$8,639,103	\$0	\$8,639,103
Marketing	Marketing Expenses for Programs	\$100,000	\$100,000	\$147,755	\$0	\$163,947	\$165,956	\$164,062	\$0	\$164,062
Forest Preserve	Forest Preserve Experience								\$253,290	\$253,290
Unobligated	Unobligated Funds	\$2,600,000	\$1,000,000	\$0	\$0	\$0	\$0	\$5,502,957	(\$253,290)	\$5,280,194
Transferred	Transferred to Direct Costs				\$5,000,000	\$5,000,000	\$5,000,000	\$5,000,000	\$0	\$5,000,000

As of March 31, 100 percent of funding for Units of Local Government has been expended

Expended Detail					
Unit of Government	Fund	ding Awarded			
Acorn Public Library District	\$	5,000.00			
Alsip Park District	\$	5,000.00			
Alsip-Merrionette Park Public Library District	\$	5,000.00			
Arlington Heights Park District	\$	5,000.00			
Barrington Park District	\$	5,000.00			
Barrington Township	\$	5,000.00			
Bartlett Fire Protection District	\$	44,500.00			
Bartlett Park District	\$	5,000.00			
Bellwood Public Library	\$	4,943.99			
Berkeley Public Library	\$	5,000.00			
Berwyn Park District	\$	5,000.00			
Blue Island Public Library	\$	5,000.00			
Bridgeview Public Library	\$	5,000.00			
Broadview Park District	\$	5,000.00			
Broadview Public Library District	\$	4,513.23			
Brookfield Public Library	\$	4,841.06			

Expended Detail			
Unit of Government	Fun	ding Awarded	
Buffalo Grove Park District	\$	5,000.00	
Burbank Park District	\$	5,000.00	
Burr Ridge Park District	\$	5,000.00	
Central Stickney Fire Protection District	\$	5,900.00	
Central Stickney Park District	\$	3,075.71	
Chicago Ridge Park District	\$	5,000.00	
Chicago Ridge Public Library	\$	5,000.00	
Cicero Public Library	\$	5,000.00	
City of Berwyn	\$	800,351.45	
City of Blue Island	\$	710,816.33	
City of Burbank	\$	609,154.42	
City of Calumet City	\$	723,745.03	
City of Chicago Heights	\$	741,324.54	
City of Countryside	\$	180,517.75	
City of Des Plaines	\$	626,738.44	
City of Evanston	\$	631,214.31	

Unit of Government Funding Awarded			
Fund	ding Awarded		
\$	779,053.57		
\$	345,091.40		
\$	607,689.57		
\$	692,813.56		
\$	380,441.03		
\$	320,759.65		
\$	300,985.47		
\$	468,694.28		
\$	385,903.17		
\$	343,113.47		
\$	328,925.36		
\$	5,000.00		
\$	532,024.91		
\$	5,000.00		
\$	5,000.00		
\$	5,000.00		
	\$ \$ \$ \$ \$ \$ \$ \$ \$ \$ \$ \$ \$ \$ \$ \$ \$ \$ \$		

Expended Detail

Expended Detail			
Unit of Government	Fund	ding Awarded	
Dolton Public Library District	\$	5,000.00	
East Dundee & Countryside Fire Protection District	\$	5,000.00	
Eisenhower Public Library District	\$	5,000.00	
Elk Grove Village	\$	12,000.00	
Elk Grove Village Public Library	\$	5,000.00	
Elmhurst Park District	\$	5,000.00	
Elmwood Park Public Library	\$	4,481.04	
Evergreen Park Public Library	\$	5,000.00	
Forest Park Public Library	\$	4,266.32	
Forest Preserves of Cook County	\$	500,000.00	
Frankfort Square Park District	\$	5,000.00	
Franklin Park Public Library District	\$	5,000.00	
Glencoe Park District	\$	5,000.00	
Glencoe Public Library	\$	5,000.00	
Glenview Park District	\$	5,000.00	
Glenwood-Lynwood Public Library District	\$	4,761.13	

As of March 31, 100 percent of funding for Units of Local Government has been expended

Expended Detail			
Unit of Government	Funding Awarded		
Golf Maine Park District	\$ 5,000.00		
Grande Prairie Public Library	\$ 5,000.00		
Green Hills Public Library District	\$ 5,000.00		
Hanover Park Park District	\$ 5,000.00		
Hanover Township	\$ 46,000.00		
Harvey Park District	\$ 5,000.00		
Harvey Public Library District	\$ 5,000.00		
Hickory Hills Park District	\$ 5,000.00		
Hodgkins Park District	\$ 5,000.00		
Hoffman Estates Park District	\$ 5,000.00		
Homewood Flossmoor Park District	\$ 5,000.00		
Homewood Public Library District	\$ 5,000.00		
Indian Trails Public Library District	\$ 5,000.00		
Inverness Park District	\$ 5,000.00		
Justice Park District	\$ 5,000.00		
Justice Public Library District	\$ 5,000.00		

Expended Detail			
Unit of Government	Fund	ding Awarded	
Kenilworth Park District	\$	5,000.00	
La Grange Park Public Library District	\$	4,990.65	
La Grange Public Library	\$	5,000.00	
Lemont Park District	\$	5,000.00	
Lemont Township	\$	4,124.82	
Leyden Fire Protection District	\$	19,100.00	
Leyden Township	\$	5,000.00	
Lincolnwood Public Library District	\$	5,000.00	
Long Grove Fire Protection District	\$	5,000.00	
Maine Township	\$	5,000.00	
Markham Public Library	\$	5,000.00	
Maywood Park District	\$	5,000.00	
Maywood Public Library District	\$	5,000.00	
McCook Park District	\$	1,039.44	
McCook Public Library	\$	5,000.00	
Memorial Park District	\$	5,000.00	

Expended Detail			
Unit of Government	Fun	ding Awarded	
Metropolitan Water Reclamation District	\$	212,000.00	
Midlothian Park District	\$	5,000.00	
Midlothian Public Library	\$	5,000.00	
Mokena Fire Protection District	\$	5,000.00	
Morton Grove Park District	\$	5,000.00	
Mount Prospect Park District	\$	5,000.00	
Mount Prospect Public Library	\$	5,000.00	
Niles Park District	\$	5,000.00	
Niles-Maine District Library	\$	5,000.00	
North Berwyn Park District	\$	5,000.00	
North Maine Fire Protection District	\$	37,400.00	
North Palos Fire Protection District	\$	36,000.00	
North Riverside Public Library District	\$	5,000.00	
Northbrook Park District	\$	5,000.00	
Northbrook Public Library	\$	5,000.00	
Northfield Park District	\$	5,000.00	

Expended Detail			
Unit of Government	Fun	ding Awarded	
NorthLake Fire Protection District	\$	19,600.00	
Northlake Public Library District	\$	5,000.00	
Oak Forest Park District	\$	5,000.00	
Oak Park Public Library	\$	5,000.00	
Oak Park Township	\$	38,000.00	
Orland Fire District	\$	136,200.00	
Orland Park Public Library	\$	5,000.00	
Orland Township	\$	22,592.02	
Palatine Park District	\$	5,000.00	
Palatine Rural Fire Protection District	\$	30,100.00	
Palatine Township	\$	5,000.00	
Palos Fire Protection District	\$	24,200.00	
Palos Heights Fire Protection District	\$	23,900.00	
Palos Heights Public Library	\$	5,000.00	
Palos Park Public Library	\$	3,305.75	
Palos Township	\$	11,000.00	

As of March 31, 100 percent of funding for Units of Local Government has been expended

Expended Detail			
Unit of Government	Funding Awarde	d	
Park District of Forest Park	\$ 5,000.00	0	
Park District of Franklin Park	\$ 5,000.00	0	
Park District of La Grange	\$ 5,000.00	0	
Park District of Oak Park	\$ 5,000.00	0	
Park Forest Public Library	\$ 5,000.00	0	
Park Ridge Park District	\$ 5,000.00	0	
Park Ridge Public Library	\$ 5,000.00	0	
Pleasant Dale Park District	\$ 5,000.00	0	
Pleasantview Fire Protection	\$ 38,000.0	00	
Poplar Creek Public Library District	\$ 5,000.00	0	
Prairie Trails Public Library District	\$ 5,000.00	0	
Prospect Heights Fire Protection District	\$ 40,500.0	0	
Prospect Heights Park District	\$ 5,000.00	0	
Proviso Township	\$ 5,000.00	0	
Rich Township	\$ 20,000.0	00	
Richton Park Public Library District	\$ 5,000.00	0	

Expended Detail			
Unit of Government	Fun	ding Awarded	
River Forest Public Library	\$	5,000.00	
River Grove Public Library District	\$	3,623.51	
Riverdale Public Library District	\$	5,000.00	
Riverside Public Library	\$	5,000.00	
Riverside Township	\$	5,000.00	
Robbins Park District	\$	5,000.00	
Roberts Park Fire Protection District	\$	50,200.00	
Rolling Meadows Park District	\$	5,000.00	
Roselle Public Library	\$	5,000.00	
Salt Creek Rural Park District	\$	5,000.00	
Sauk Village	\$	599,027.95	
Schaumburg Township	\$	35,000.00	
Schaumburg Township District Library	\$	5,000.00	
Skokie Park District	\$	5,000.00	
Skokie Public Library	\$	5,000.00	
South Barrington Park District	\$	5,000.00	

Unit of Government Funding Awarded South Holland Public Library \$ 5,000.00 Stickney Township \$ 5,000.00 Stickney-Forest View Public Library \$ 4,464.78 Streamwood Park District \$ 5,000.00 Summit Park District \$ 4,595.00 Summit Public Library District \$ 3,253.35 Thornton Public Library \$ 57,000.00 Tinley Park-Park District \$ 5,000.00 Town of Cicero \$ 1,074,912.77 Tri-State Fire Protection District \$ 12,300.00 Veteran Parks District \$ 5,000.00 Village of Buffalo Grove \$ 120,268.08 Village of Alsip \$ 300,448.31 Village of Arlington Heights \$ 601,733.65 Village of Barrington \$ 65,572.86	Expended Detail			
Stickney Township \$ 5,000.00 Stickney-Forest View Public Library \$ 4,464.78 Streamwood Park District \$ 5,000.00 Summit Park District \$ 4,595.00 Summit Public Library District \$ 3,253.35 Thornton Public Library \$ 3,613.31 Thornton Township \$ 57,000.00 Tinley Park-Park District \$ 5,000.00 Town of Cicero \$ 1,074,912.77 Tri-State Fire Protection District \$ 12,300.00 Veteran Parks District \$ 5,000.00 Village of Buffalo Grove \$ 120,268.08 Village of Alsip \$ 300,448.31 Village of Arlington Heights \$ 601,733.65	Unit of Government	Fur	nding Awarded	
Stickney-Forest View Public Library \$ 4,464.78 Streamwood Park District \$ 5,000.00 Summit Park District \$ 4,595.00 Summit Public Library District \$ 3,253.35 Thornton Public Library \$ 3,613.31 Thornton Township \$ 57,000.00 Tinley Park-Park District \$ 5,000.00 Town of Cicero \$ 1,074,912.77 Tri-State Fire Protection District \$ 12,300.00 Veteran Parks District \$ 5,000.00 Village of Buffalo Grove \$ 120,268.08 Village of Arlington Heights \$ 601,733.65	South Holland Public Library	\$	5,000.00	
Library \$ 4,464.78 Streamwood Park District \$ 5,000.00 Summit Park District \$ 4,595.00 Summit Public Library District \$ 3,253.35 Thornton Public Library \$ 3,613.31 Thornton Township \$ 57,000.00 Tinley Park-Park District \$ 5,000.00 Town of Cicero \$ 1,074,912.77 Tri-State Fire Protection District \$ 12,300.00 Veteran Parks District \$ 5,000.00 Village of Buffalo Grove \$ 120,268.08 Village of Alsip \$ 300,448.31 Village of Arlington Heights \$ 601,733.65	Stickney Township	\$	5,000.00	
Summit Park District \$ 4,595.00 Summit Public Library District \$ 3,253.35 Thornton Public Library \$ 3,613.31 Thornton Township \$ 57,000.00 Tinley Park-Park District \$ 5,000.00 Town of Cicero \$ 1,074,912.77 Tri-State Fire Protection District \$ 12,300.00 Veteran Parks District \$ 5,000.00 Village of Buffalo Grove \$ 120,268.08 Village of Alsip \$ 300,448.31 Village of Arlington Heights \$ 601,733.65	1	\$	4,464.78	
Summit Public Library District \$ 3,253.35 Thornton Public Library \$ 3,613.31 Thornton Township \$ 57,000.00 Tinley Park-Park District \$ 5,000.00 Town of Cicero \$ 1,074,912.77 Tri-State Fire Protection District \$ 12,300.00 Veteran Parks District \$ 5,000.00 Village of Buffalo Grove \$ 120,268.08 Village of Alsip \$ 300,448.31 Village of Arlington Heights \$ 601,733.65	Streamwood Park District	\$	5,000.00	
Thornton Public Library \$ 3,613.31 Thornton Township \$ 57,000.00 Tinley Park-Park District \$ 5,000.00 Town of Cicero \$ 1,074,912.77 Tri-State Fire Protection District \$ 12,300.00 Veteran Parks District \$ 5,000.00 Village of Buffalo Grove \$ 120,268.08 Village of Alsip \$ 300,448.31 Village of Arlington Heights \$ 601,733.65	Summit Park District	\$	4,595.00	
Thornton Township \$ 57,000.00 Tinley Park-Park District \$ 5,000.00 Town of Cicero \$ 1,074,912.77 Tri-State Fire Protection District \$ 12,300.00 Veteran Parks District \$ 5,000.00 Village of Buffalo Grove \$ 120,268.08 Village of Alsip \$ 300,448.31 Village of Arlington Heights \$ 601,733.65	Summit Public Library District	\$	3,253.35	
Tinley Park-Park District \$ 5,000.00 Town of Cicero \$ 1,074,912.77 Tri-State Fire Protection	Thornton Public Library	\$	3,613.31	
Town of Cicero \$ 1,074,912.77 Tri-State Fire Protection District \$ 12,300.00 Veteran Parks District \$ 5,000.00 Village of Buffalo Grove \$ 120,268.08 Village of Alsip \$ 300,448.31 Village of Arlington Heights \$ 601,733.65	Thornton Township	\$	57,000.00	
Tri-State Fire Protection District Veteran Parks District Village of Buffalo Grove Village of Alsip Village of Arlington Heights \$ 12,300.00 \$ 120,268.08 \$ 300,448.31	Tinley Park-Park District	\$	5,000.00	
District \$ 12,300.00 Veteran Parks District \$ 5,000.00 Village of Buffalo Grove \$ 120,268.08 Village of Alsip \$ 300,448.31 Village of Arlington Heights \$ 601,733.65	Town of Cicero	\$	1,074,912.77	
Village of Buffalo Grove \$ 120,268.08 Village of Alsip \$ 300,448.31 Village of Arlington Heights \$ 601,733.65		\$	12,300.00	
Village of Alsip \$ 300,448.31 Village of Arlington Heights \$ 601,733.65	Veteran Parks District	\$	5,000.00	
Village of Arlington Heights \$ 601,733.65	Village of Buffalo Grove	\$	120,268.08	
	Village of Alsip	\$	300,448.31	
Village of Barrington \$ 65,572.86	Village of Arlington Heights	\$	601,733.65	
	Village of Barrington	\$	65,572.86	

Expended Detail			
Unit of Government	Fur	nding Awarded	
Village of Barrington Hills	\$	28,720.85	
Village of Bartlett	\$	156,006.86	
Village of Bedford Park	\$	223,212.37	
Village of Bellwood	\$	611,698.99	
Village of Berkeley	\$	204,956.06	
Village of Bridgeview	\$	440,754.61	
Village of Broadview	\$	501,935.86	
Village of Brookfield	\$	461,242.95	
Village of Burnham	\$	624,827.81	
Village of Burr Ridge	\$	42,876.35	
Village of Calumet Park	\$	464,761.73	
Village of Chicago Ridge	\$	591,104.32	
Village of Crestwood	\$	357,018.22	
Village of Deerfield	\$	13,768.37	
Village of Dixmoor	\$	537,320.86	
Village of Dolton	\$	759,474.52	

As of March 31, 100 percent of funding for Units of Local Government has been expended

Expended Detail			
Unit of Government	Fun	ding Awarded	
Village of East Hazel Crest	\$	347,139.94	
Village of Elk Grove	\$	376,701.76	
Village of Elmwood Park	\$	547,329.30	
Village of Evergreen Park	\$	377,193.77	
Village of Flossmoor	\$	221,789.61	
Village of Ford Heights	\$	606,278.38	
Village of Forest Park	\$	307,976.31	
Village of Forest View	\$	127,171.33	
Village of Franklin Park	\$	316,307.51	
Village of Glencoe	\$	71,528.41	
Village of Glenview	\$	432,229.37	
Village of Glenwood	\$	397,174.03	
Village of Golf	\$	29,742.75	
Village of Hanover Park	\$	263,480.63	
Village of Harwood Heights	\$	276,263.63	
Village of Hazel Crest	\$	588,961.02	

Expended Detail							
Unit of Government	Fun	ding Awarded					
Village of Hillside	\$	259,069.99					
Village of Hinsdale	\$	30,358.09					
Village of Hodgkins	\$	179,372.20					
Village of Hoffman Estates	\$	438,795.15					
Village of Homewood	\$	448,731.52					
Village of Indian Head Park	\$	115,533.82					
Village of Inverness	\$	92,630.72					
Village of Justice	\$	509,151.16					
Village of Kenilworth	\$	34,029.39					
Village of La Grange	\$	221,122.55					
Village of La Grange Park	\$	334,534.31					
Village of Lansing	\$	522,341.94					
Village of Lemont	\$	195,668.71					
Village of Lincolnwood	\$	277,113.95					
Village of Lynwood	\$	540,904.97					
Village of Lyons	\$	466,285.13					

Expended De	etaii	
Unit of Government	Fun	ding Awarded
Village of Matteson	\$	356,723.20
Village of Maywood	\$	697,513.71
Village of McCook	\$	80,042.36
Village of Melrose Park	\$	669,556.39
Village of Merrionette Park	\$	267,696.19
Village of Midlothian	\$	378,510.34
Village of Morton Grove	\$	354,243.43
Village of Mount Prospect	\$	514,578.25
Village of Niles	\$	531,411.14
Village of Norridge	\$	362,533.02
Village of North Riverside	\$	198,278.21
Village of Northbrook	\$	317,837.11
Village of Northfield	\$	58,633.11
Village of Oak Lawn	\$	692,838.16
Village of Oak Park	\$	462,182.53
Village of Olympia Fields	\$	181,184.92

Expended Detail

Expended Detail							
Unit of Government Funding Awarded							
Village of Orland Hills	\$	164,705.78					
Village of Orland Park	\$	487,099.25					
Village of Palatine	\$	558,761.23					
Village of Palos Park	\$	180,866.08					
Village of Park Forest	\$	584,910.11					
Village of Phoenix	\$	545,212.76					
Village of Posen	\$	528,665.06					
Village of Richton Park	\$	461,278.26					
Village of River Forest	\$	112,941.95					
Village of River Grove	\$	470,813.79					
Village of Riverdale	\$	667,654.91					
Village of Riverside	\$	136,718.94					
Village of Robbins	\$	667,046.58					
Village of Roselle	\$	47,459.57					
Village of Rosemont	\$	273,317.23					
Village of Schaumburg	\$	568,426.86					

As of March 31, 100 percent of funding for Units of Local Government has been expended

Expended Detail						
Unit of Government Funding Award						
Village of Schiller Park	\$	286,974.29				
Village of Skokie	\$	545,358.12				
Village of South Barrington	\$	8,279.06				
Village of South Chicago Heights	\$	517,671.01				
Village of South Holland	\$	567,599.78				
Village of Steger	\$	172,531.82				
Village of Stickney	\$	555,051.86				
Village of Stone Park	\$	596,689.68				
Village of Streamwood	\$	473,512.78				
Village of Summit	\$	641,244.46				
Village of Thornton	\$	293,150.09				
Village of Tinley Park	\$	395,275.56				
Village of University Park	\$	29,348.33				
Village of Westchester	\$	285,144.03				
Village of Western Springs	\$	127,956.91				
Village of Wheeling	\$	633,226.91				

Expended Detail							
Unit of Government	Fun	ding Awarded					
Village of Willow Springs	\$	141,595.91					
Village of Wilmette	\$	201,608.77					
Village of Winnetka	\$	106,966.73					
Village of Worth	\$	274,025.91					
Westchester Park District	\$	5,000.00					
Westchester Public Library	\$	5,000.00					
Western Springs Park District	\$	5,000.00					
Wheeling Park District	\$	5,000.00					
Wheeling Township	\$	5,000.00					
William Leonard Public Library District	\$	-					
Winnetka Park District	\$	5,000.00					
Winnetka-Northfield Public Library District	\$	5,000.00					
Worth Park District	\$	5,000.00					
Worth Township	\$	23,000.00					

FEMA Update for FY2020 Non-Personnel* Expenditures

FY2020 Non-Personnel reimbursements through May 2021 total \$5,759,602

Project Worksheet	Department(s)	Project Value	Expected Reimbursement (100%)	Received to Date**	Submitted to FEMA	Approval Status
MS-01	County-wide Public Safety PPE	\$602,104	\$602,104	\$602,104	Yes	Reimbursed
MS-01.2	Medical Examiner	\$1,334,509	\$1,334,509	\$1,000,882	Yes	Reimbursed
MS-01.3	DEMRS	\$462,571	\$139,477****	\$0.00	Yes	FEMA Review
MS-02***	Cook County Health - Pharmaceuticals	\$885,882	\$334,332	\$334,332	Yes	Reimbursed
MS-03	Cook County Health - PPE	\$1,217,719	\$1,217,719	\$913,289	Yes	Reimbursed
MS-04	Department of Facility Management	\$1,457,799	\$1,457,799	\$0.00	Yes	FEMA Review
MS-05	Cook County Health - Supplies	\$88,433	\$88,433	\$88,433	Yes	Reimbursed
MS-06	Corrections & Law Enforcement	\$254,194	\$254,194	\$254,194	Yes	Reimbursed
MS-07	All Other Departments	\$233,880	\$233,880	\$0.00	Yes	FEMA Review
MS-08***	Cook County Health – Community Based Testing	\$348,057	\$122,087	\$122,087	Yes	Reimbursed
MS-09	Cook County Health – Extra Transactions	\$39,486	\$39,486	\$39,486	Yes	Reimbursed
C-01	Cook County Health - Patient Services	\$3,206,393	\$3,206,393	\$2,404,795	Yes	Reimbursed
Project Worksh	Project Worksheet Categories: MS = Materials & Supplies; C = Contracts		\$9,030,413	\$5,759,602		

^{*} Note project worksheets (PW) listed are for reimbursement of non-personnel expenditures incurred in fiscal year 2020. PW value may vary from month-to-month as transactions are added or removed from a PW.

^{**} Per President Biden's Executive Order issued on 2/3/2021, FEMA reimbursement matches were increased to 100%. The amounts received to date were for PWs obligated prior to the Executive Order and reimbursed to the County at 75%; FEMA is currently processing the remaining 25% reimbursements.

^{***} For these PWs, to avoid duplication of benefits, as applicable, deductions were applied based on reimbursement ratios from Medicare, Medicaid, insurance programs; or from the US HHS Provider Relief Fund (PRF). For applicable PWs, based on current assessment of charge ratios from the applicable hospitals, it is estimated that approximately 62% of the expense value may be reimbursed by Medicare, Medicaid, or insurance programs and would thus not be covered by FEMA and CRF. PRF information and guidance is in flux and is being closely monitored for possible impact to CCH PWs.

^{****} Expected reimbursement for MS-01.3 DEMRS PW updated to reflect County proactively removing \$323,094 from FEMA submission to CRF due to changes in FEMA guidance.

FEMA Update for FY2020 Public Health Personnel Expenditures

CCH Labor FY2020 FEMA submissions total \$17,804,975

Project Worksheet*	Department(s)	Project Value**	Expected Reimbursement (100%)***	Received to Date	Submitted to FEMA	Approval Status
L-02.A	Cook County Health Labor – March	\$559,191	\$559,191	\$0	Yes	FEMA Initial Review
L-02.B	Cook County Health Labor – April	\$1,172,206	\$1,172,206	\$0	Yes	FEMA Initial Review
L-02.C	Cook County Health Labor – May	\$2,357,212	\$2,357,212	\$0	Yes	Obligated
L-02.D	Cook County Health Labor – June	\$3,822,608	\$3,822,608	\$0	Yes	FEMA Initial Review
L-01.E	Cook County Health Labor – July	\$1,502,044	\$1,502,044	\$0	Yes	FEMA Initial Review
L-01.F	Cook County Health Labor – August	\$1,622,657	\$1,622,657	\$0	Yes	FEMA Initial Review
L-01.G	Cook County Health Labor – September	\$1,968,571	\$1,968,571	\$0	Yes	FEMA Initial Review
L-01.H	Cook County Health Labor – October	\$1,969,511	\$1,969,511	\$0	Yes	FEMA Initial Review
L-02.I	Cook County Health Labor – November	\$2,830,975	\$2,830,975	\$0	Yes	FEMA Initial Review
		\$17,804,975	\$17,804,975	\$0		

Project Worksheet Categories: L = Overtime Personnel Costs

^{*} Project worksheets (PW) listed are for reimbursement of personnel overtime expenditures incurred in fiscal year 2020. Project value is determined through reconciliation between timesheets and payroll for eligible overtime, aligning hours to specific COVID-related activities, and comparing against existing Collective Bargaining Agreements (CBAs) and other personnel policies.

^{**} PW value may vary as reconciliation between timekeeping systems, payroll records, and activity records are completed for a PW.

^{***} Per President Biden's Executive Order issued on 2/3/2021, FEMA reimbursement matches were increased to 100%.

FEMA Update for FY2020 Public Safety Personnel Expenditures

Public Safety Labor FY2020 FEMA submissions total \$23,260,387

Project Worksheet*	Department(s)	Project Value**	Expected Reimbursement (100%)***	Received to Date	Submitted to FEMA	Approval Status
L-01.A	Sheriff Labor – March	\$396,575	\$396,575	\$0	Yes	FEMA Initial Review
L-01.B	Sheriff Labor – April	\$2,399,829	\$2,399,829	\$0	Yes	FEMA Initial Review
L-01.C	Sheriff Labor – May	\$1,878,368	\$1,878,368	\$0	Yes	FEMA Initial Review
L-01.D	Sheriff Labor – June	\$2,182,001	\$2,182,001	\$0	Yes	FEMA Initial Review
L-01.E	Sheriff Labor - July	\$3,174,193	\$3,174,193	\$0	Yes	FEMA Initial Review
L-01.F	Sheriff Labor - August	\$3,029,493	\$3,029,493	\$0	Yes	FEMA Initial Review
L-01.G	Sheriff Labor - September	\$2,905,582	\$2,905,582	\$0	Yes	FEMA Initial Review
L-01.H	Sheriff Labor - October	\$2,746,942	\$2,746,942	\$0	Yes	FEMA Initial Review
L-01.I	Sheriff Labor - November	\$4,262,090	\$4,262,090	\$0	Yes	FEMA Initial Review
L-03.A	Medical Examiner Labor – March-June	\$197,436	\$197,436	\$0	Yes	Obligated
L-03.B	Medical Examiner Labor – July-November	\$87,879	\$87,879	\$0	Yes	FEMA Initial Review
	ot Catogories: L - Overtime Percennel Costs	\$23,260,387	\$23,260,387	\$0		

Project Worksheet Categories: L = Overtime Personnel Costs

^{*} Project worksheets (PW) listed are for reimbursement of personnel overtime expenditures incurred in fiscal year 2020. Project value is determined through reconciliation between timesheets and payroll for eligible overtime, aligning hours to specific COVID-related activities, and comparing against existing Collective Bargaining Agreements (CBAs) and other personnel policies.

^{**} PW value may vary as reconciliation between timekeeping systems, payroll records, and activity records are completed for a PW.

^{***} Per President Biden's Executive Order issued on 2/3/2021, FEMA reimbursement matches were increased to 100%.

FEMA Update for FY2021 Public Health and Public Safety Personnel Expenditures

Reconciliations for FY2021 Labor Project Worksheets are in process through May 2021

Project Worksheet	Department(s)	Project Value**	Expected Reimbursement (100%)***	Received to Date	Submitted to FEMA	Approval Status
L-01.J	Sheriff Labor – December-January	\$4,426,295	\$4,426,295	\$0	No	County Review
L-01.K	Sheriff Labor – February	\$1,800,114	\$1,800,114	\$0	No	TBD
L-01.L	Sheriff Labor – March	\$1,866,952	\$1,866,952	\$0	No	TBD
L-02.J	Cook County Health Labor – December-January	\$3,508,975	\$3,508,975	\$0	No	County Review
L-02.K	Cook County Health Labor – February	\$2,071,917	\$2,071,917	\$0	No	TBD
L-02.L	Cook County Health Labor – March	\$2,627,415	\$2,627,415	\$0	No	TBD
L03.C	Medical Examiner – December-March	\$45,090	\$45,090	\$0	No	TBD
		\$16,346,758	\$16,346,758	\$0		

Project Worksheet Categories: L = Overtime Personnel Costs

^{*} Project worksheets (PW) listed are for reimbursement of personnel overtime expenditures incurred in fiscal year 2021. Project value is determined through reconciliation between timesheets and payroll for eligible overtime, aligning hours to specific COVID-related activities, and comparing against existing Collective Bargaining Agreements (CBAs) and other personnel policies.

^{**} PW value may vary as reconciliation between timekeeping systems, payroll records, and activity records are completed for a PW.

^{***} Per President Biden's Executive Order issued on 2/3/2021, FEMA reimbursement matches were increased to 100%.